
## LONG PAINTING BUILDING

**21414 68TH AVE S** | KENT, WA 98032

FOR LEASE

4,740 RSF AVAILABLE

### KENT VALLEY OFFICE SPACE



#### **LEASE INFO**

Suite A:

4,740 RSF

Lease Rate:

\$13.50/SF/YR, NNN

NNN Rate:

\$7.20/SF/YR

Spaces are divisible and can be leased separately or combined.

#### **PROPERTY HIGHLIGHTS**

- Great West Valley visibility and access
- First floor office space
- Direct lobby access
- 1,700 SF training room
- Ample parking
- Great natural light



MICHAEL ROY 206.787.1470 mroy@neilwalter.com MAX WHITE 206.787.1463 mwhite@neilwalter.com

# LONG PAINTING BUILDING

NEIL WALTER

**21414 68TH AVE S** | KENT, WA 98032











# LONG PAINTING BUILDING

**21414 68TH AVE S** | KENT, WA 98032

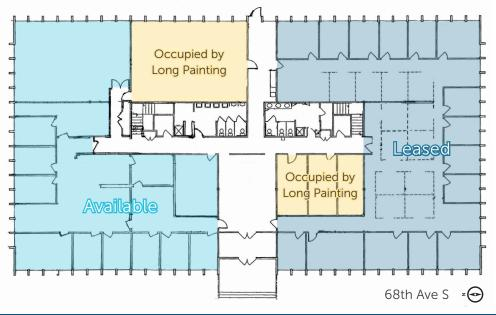


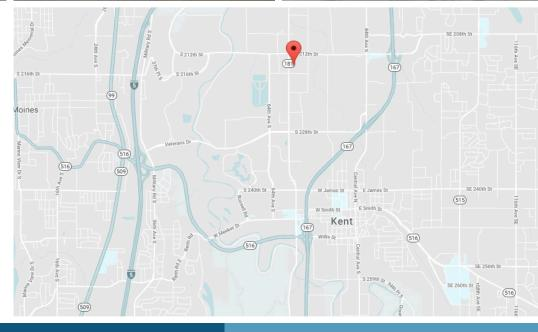












MICHAEL ROY 206.787.1470 mroy@neilwalter.com MAX WHITE 206.787.1463 mwhite@neilwalter.com 550 S Michigan St Seattle, WA 98108 206.787.1800 www.neilwalter.com All square footage references are approximate.
The information contained herein is from sources
deemed reliable. It is provided without representation,
warranty or guarantee, expressed or implied as to its
accuracy. Prospective Buyer or Tenant should conduct
an independent investigation of all matters.