

DISTRIBUTION | WAREHOUSE | INDUSTRIAL | RETAIL | CALL CENTER 11800 W BURLEIGH STREET | WAUWATOSA, WI | 53222



11800 W Burleigh Street | Wauwatosa, Wisconsin | 2,022,825± SF



PHOENIX

INVESTORS

Opportunity. Execution. Value Creation.

Phoenix Investors, LLC 401 E Kilbourn Avenue, Suite 201 Milwaukee, WI 53202

Kurt Jensen 262-308-0008 kurt@phoenixinvestors.com

Patrick Dedering 414-376-6933 patrick@phoenixinvestors.com

Jason Lennartz 414-312-6633 ¡lennartz@phoenixinvestors.com

SPACE FEATURES

- Renovation in progress
- Largest block of contiguous space in the market
- Heavy power ideal for data center or blockchain use
- Immediate proximity to I-41/45
- Rail potential



DISTRIBUTION | WAREHOUSE | INDUSTRIAL | RETAIL | CALL CENTER 11800 W BURLEIGH STREET | WAUWATOSA, WI | 53222

PROPERTY DETAILS

Building Size: 2,022,825 SF

Floors: 2

Available Space: 1,880,235 SF

Minimum Divisible: 50,000 SF

Maximum Contiguous: 1,507,648 SF

Warehouse Space: 1,747,648 SF

Office Space: 23,801 SF - Total

61,781 SF - Call center 47,005 SF - Retail

Construction: Roof: Rubber membrane

Walls: Masonry

Floors: 6" Reinforced concrete

Year Built: 1958-1965 - Renovation in progress

Sprinklers: 100% Wet sprinklered

Parking: 350+ Surface spaces | Abundant trailer parking

Land Area: 73.67 Acres

Zoning: M1: Heavy Manufacturing

Parcel ID: 297-9996-004

Clear Height: 12-24'

Column Width/Depth: Varies

Elevators Passenger and freight elevators throughout

Drive-In Doors: 5

Dock Doors: 103

Lighting: T5

Power: Heavy Power

Rail Access: Spur

OpEx Estimate 2018: \$0.53









- ➤ KURT@PHOENIXINVESTORS.COM | **\(\)** (262) 308-0008
- ► PATRICK@PHOENIXINVESTORS.COM | **(**414) 376-6933
- ☑ JLENNARTZ@PHOENIXINVESTORS.COM | **८** (414) 312-6633
- ♥ 401 EAST KILBOURN AVENUE, SUITE 201, MILWAUKEE, WI 53202



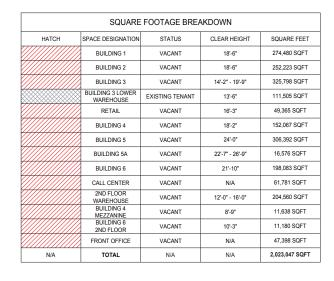


DISTRIBUTION | WAREHOUSE | INDUSTRIAL | RETAIL | CALL CENTER 11800 W BURLEIGH STREET | WAUWATOSA, WI | 53222

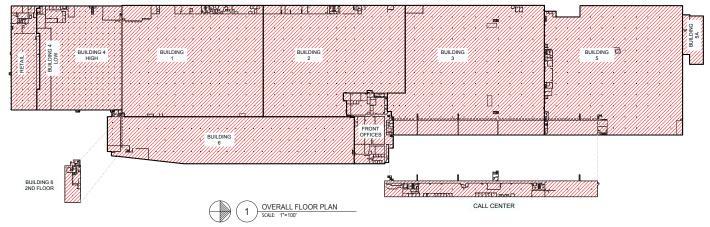
SITE PLAN











FOR COMPLETE INFORMATION CONTACT:

- ➤ PATRICK@PHOENIXINVESTORS.COM | **(**414) 376-6933
- ☑ JLENNARTZ@PHOENIXINVESTORS.COM | **८** (414) 312-6633
- 401 EAST KILBOURN AVENUE, SUITE 201, MILWAUKEE, WI 53202





DISTRIBUTION | WAREHOUSE | INDUSTRIAL | RETAIL | CALL CENTER 11800 W BURLEIGH STREET | WAUWATOSA, WI | 53222

ADDITIONAL INFORMATION

Transportation: I-41/45: 1/2 mile

Port of Milwaukee: 13 miles

General Mitchell International Airport: 17.5 miles

Location: Chicago: 90 miles

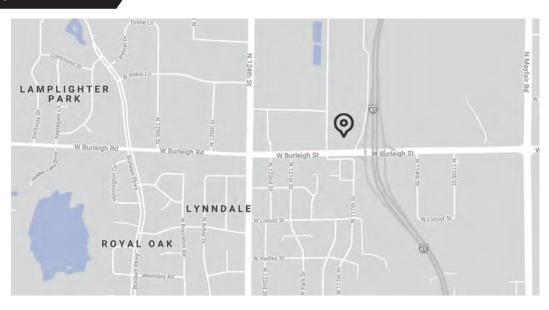
Indianapolis: 280 miles Minneapolis: 330 miles

Major Employers: Briggs & Stratton

Harley-Davidson

ABB

LOCATION MAP



No warranty or representation, express or implied, is made to the accuracy or completeness of the information contained herein, and same is submitted subject to errors, omissions, change of price, rental or other conditions, withdrawal without notice, and to any special listing conditions imposed by the property owner(s). As applicable, we make no representation as to the condition of the property (or properties) in question.

FOR COMPLETE INFORMATION CONTACT:

- ➤ PATRICK@PHOENIXINVESTORS.COM | **\(\(\(\) \) (414) 376-6933**
- ✓ JLENNARTZ@PHOENIXINVESTORS.COM | **८** (414) 312-6633
- ♥ 401 EAST KILBOURN AVENUE, SUITE 201, MILWAUKEE, WI 53202

