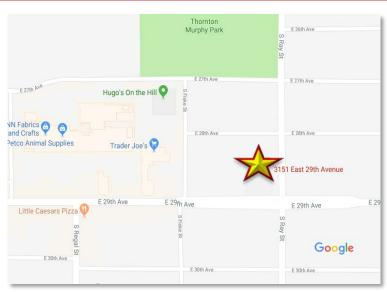


3151 E. 29th Ave., Spokane, WA 99223

Two Suites Available: 1,750 RSF+/- Each:

- Built-Out as Medical.
 - · Spacious Lobby.
 - Reception w/built-in Counter & Desk.
 - Kitchenette (sink, counter, built-in cupboards).
 - Built-in Work Counter, Utility & Exam Sinks, Cabinets, and Cupboards throughout.
- Each Suite provides Office, Treatment, Exam and, Storage Rooms. (See floor plans for details)
- Visibility: Corner Location.
 - Two Monumental Signs (2-sided).
 - Along Ray: 19,700 ADT.
 - Along 29th: 17,900 ADT.
- Parking: 34 Paved & Stripped.
- Co-Tenants: Inland Endodontics, and Larry Ham Physical Therapy.
- Parcel #: 35273.0306



For more information, contact:

Mark C. McLees

+1 509 622 3554 • mmclees@naiblack.com

Tom Hix


+1 509 622 3502 • thix@naiblack.com

Lease Rate: \$13.50/SF NNN

naiblack.com









For More Information, Contact:

Mark C. McLees +1 509 622 3554 mmclees@naiblack.com Tom Hix +1 509 622 3502 thix@naiblack.com



3151 E. 29th Ave.
















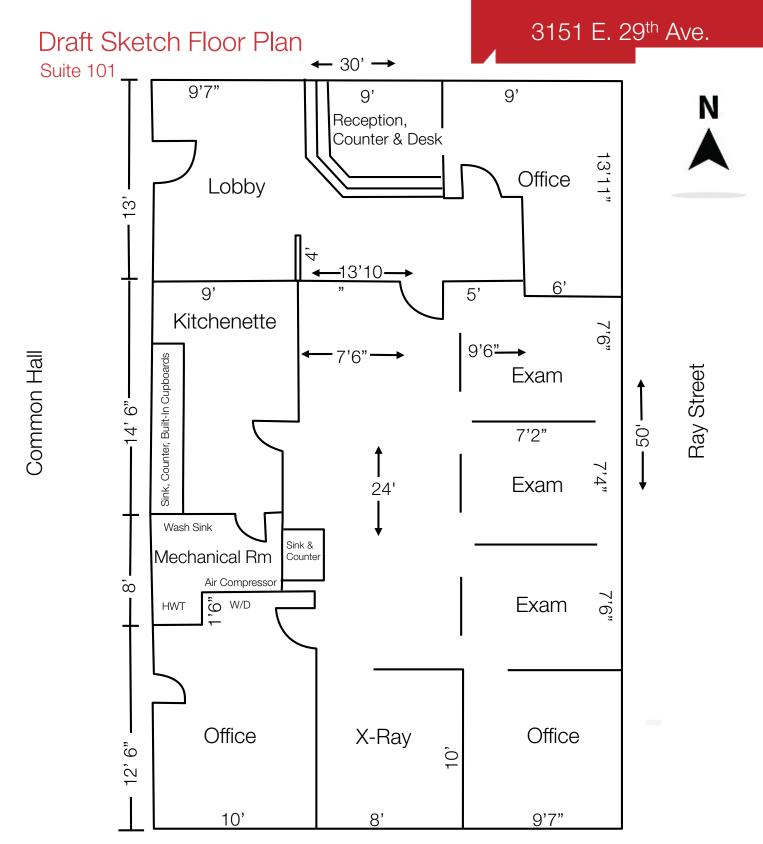




For More Information, Contact:

Mark C. McLees +1 509 622 3554 mmclees@naiblack.com Tom Hix +1 509 622 3502 thix@naiblack.com





For More Information, Contact:

Mark C. McLees

+1 509 622 3554 • mmclees@naiblack.com

DISCLOUSURE:

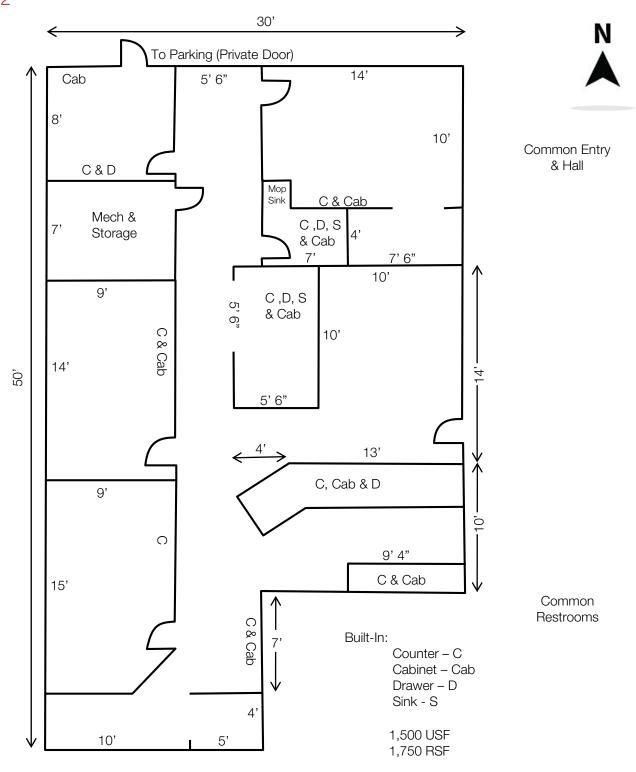
Building measurements are estimates and to be verified by Tenant.

Tom Hix

+1 509 622 3502 • thix@naiblack.com



Draft Sketch Floor Plan Suite 102



For More Information, Contact:

Mark C. McLees

+1 509 622 3554 • mmclees@naiblack.com

DISCLOUSURE:

Building measurements are estimates and to be verified by Tenant.

Tom Hix

+1 509 622 3502 • thix@naiblack.com

