



SEATTLE'S PREMIER BUSINESS ADDRESS





4 - 22

INTRODUCTION

AMENITIES

LOCATION

TENANT SPACES

OUTDOOR SPACES

AVAILABILITY

FACTS & FEATURES

CONTACT

5	
T	

TABLE OF CONTENTS	
Introduction	03
Amenities	04
Location	07
Tenant Spaces	08
Outdoor Spaces	09
Availability	10
Facts, Features, & Awards	11
Contact	12

0

WASHINGTON Holdings

INTRODUCTION

AMENITIES

LOCATION


TENANT SPACES

OUTDOOR SPACES

AVAILABILITY


FACTS & FEATURES

CONTACT



SEATTLE'S PREMIER BUSINESS ADDRESS

One and Two Union Square are among the most prestigious and inviting places to do business in Seattle. Award-winning, icon of sustainability, LEED Platinum certified, northwest-inspired design, dramatic views, splendid courtyards, superior office finishes, stateof-the-art systems and a management team dedicated to exceeding tenant expectations, all combine to make Union Square Seattle's premier business address.







INTRODUCTION

AMENITIES

LOCATION

TENANT SPACES

OUTDOOR SPACES

AVAILABILITY

FACTS & FEATURES

CONTACT











World-Class Amenities that Inspire

From stunning and spacious lobbies to on-site dining, retail, quality services, and thoughtfully designed outdoor courtyards and green spaces, Union Square offers amenities that inspire and help build business and community.

INTRODUCTION

AMENITIES

LOCATION

TENANT SPACES

OUTDOOR SPACES

AVAILABILITY

FACTS & FEATURES

CONTACT









Visit **www.unionsquareseattle.com** to discover all of Union Square's dining, entertainment, retail options as well as other modern amenities, including a fitness center, EV charging, bike storage and shower rooms.



INTRODUCTION

AMENITIES

LOCATION


TENANT SPACES

OUTDOOR SPACES

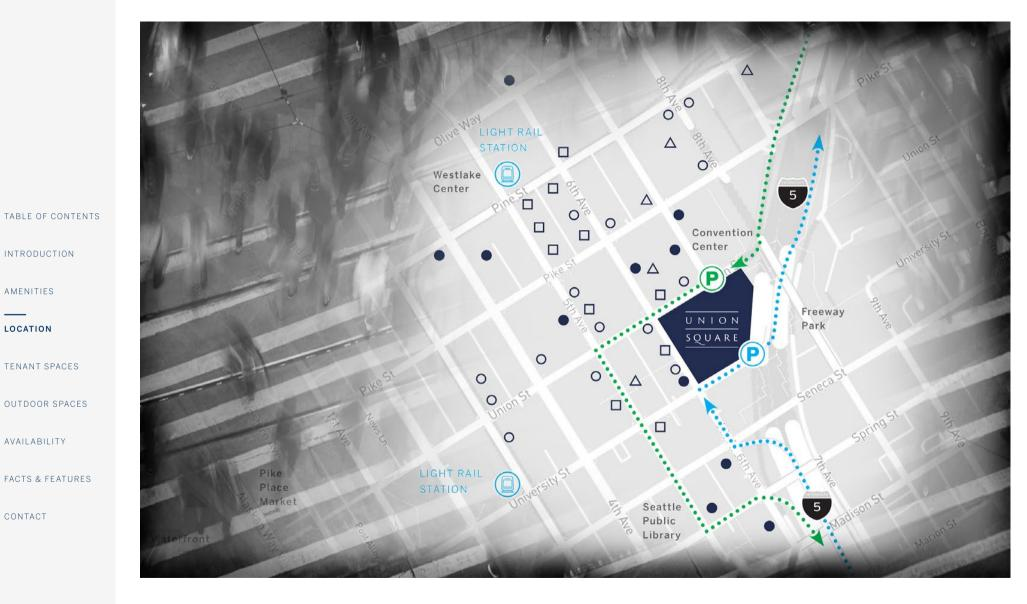
AVAILABILITY

FACTS & FEATURES

CONTACT



Award-Winning Northwest Regionalism Architecture and the New Union Square Recent renovations to Union Square focused on refreshing and expanding the property's public spaces. The new architecture is intended to represent the unique intersection of natural beauty and technology, creating spaces intended to foster community, creativity and development. Visit **www.newtwounion.com** for a full tour.



An Address DIRECT LIGHT RAIL WALK TRANSIT P HOTELS SHOPPING GARAGE ENTRY ACCESS TO SCORE SCORE STATION Like No Other O DINING Δ entertainment NORTHBOUND .2 MILES 99 15 100 •• On-Ramp/Off-Ramp •••• SOUTHBOUND WASHINGTON Holdings On-Ramp/Off-Ramp

INTRODUCTION

AMENITIES

LOCATION

TENANT SPACES

OUTDOOR SPACES

AVAILABILITY

FACTS & FEATURES

CONTACT



Flexible Floor Plans, Spectacular Views

Union Square offers tremendous flexibility with two buildings totaling 1,851,500 SF. The building's floor plates are approximately 18,800 to 22,600 SF per floor. The two buildings are connected by a fireplace lobby and indoor pedestrian concourse.

Premier Location

with views of Puget Sound, Lake Union, Lake Washington, Mt. Rainier, Mt. Baker, and the Olympic and Cascade mountain ranges.

INTRODUCTION

AMENITIES

LOCATION

TENANT SPACES

OUTDOOR SPACES

AVAILABILITY

FACTS & FEATURES

CONTACT











PARKS, COURTYARDS AND GREEN SPACES

With a cascading waterfall, beautiful trees, granite rocks and flowers as its centerpiece, the Union Square courtyard is one of Seattle's hidden jewels. Union Square also has direct access to the expansive Freeway Park greenspace.

One Union Square

U	Ν	I	0	Ν
S (οι	J,	A R	E

AVAILABILITY

Executive Vice President

Executive Vice President

Vice President of Leasing

mnewell@waholdings.com

mbarbieri@waholdings.com

Mark Barbieri

206-613-5316

206-613-5330 tholt@waholdings.com

Mick Newell

206-613-5318

Tim Holt

TABLE OF CONTENTS

INTRODUCTION

AMENITIES

LOCATION

TENANT SPACES

OUTDOOR SPACES

AVAILABILITY

FACTS & FEATURES

CONTACT

TOUR THE PROPERTY

FLOOR	RSF	VIEW	COMMENTS	
3	2,517	SW		FLOORPLAN
3	2,118	SE		FLOORPLAN
4	1,746	S		FLOORPLAN
4	6,201	E	elevator lobby exposure	FLOORPLAN
6	3,048	Ν	available 10/1/24	FLOORPLAN
6	2,650	SW		FLOORPLAN
6	4,845	NW		FLOORPLAN
7	4,924	SW		FLOORPLAN
8	1,037	Ν	medical/dental space	FLOORPLAN
9	6,014	NW	elevator lobby exposure	FLOORPLAN 3D TOUR
11	18,832		full floor	FLOORPLAN
13	2,457	NW	available 1/1/25	FLOORPLAN
13–14	28,367			FLOORPLAN
15	9,731	NE	elevator lobby exposure	FLOORPLAN
16	1,058	S		FLOORPLAN 3D TOUR
17	3,077	NW		FLOORPLAN
17	2,727	SW		FLOORPLAN
18	7,455	SE		FLOORPLAN
22	13,065	Ν		FLOORPLAN
23	6,222	SW		FLOORPLAN
24	5,481	NE		FLOORPLAN
25	3,023	SW	available 11/1/24	FLOORPLAN
27	2,639	NE	available 7/1/24	FLOORPLAN
28	3,255	E	available 10/1/24	FLOORPLAN
30	1,438	S		FLOORPLAN
30	998	S		FLOORPLAN
31	19,605		full floor	FLOORPLAN
32	6,955	S		FLOORPLAN

Two Union Square

FLOOR	RSF	VIEW	COMMENTS			
1	6,844	NW	1332 6th Avenue, retail	FLOORPLAN	3D TOUR	VIDEO TOUR
3	2,682			FLOORPLAN		
4	5,499	W		FLOORPLAN		
4	2,636	S	elevator lobby exposure	FLOORPLAN	3D TOUR	
5	5,080	SE	elevator lobby exposure	FLOORPLAN	3D TOUR	
6	2,140	SE		FLOORPLAN		
13	21,547		full floor	FLOORPLAN		
16	7,858	S		FLOORPLAN		
16	2,709	Ν		FLOORPLAN		
16	1,651	SE		FLOORPLAN	3D TOUR	
16	678	W		FLOORPLAN	3D TOUR	
27	3,855	S		FLOORPLAN		
29	1,086	SE		FLOORPLAN		
32	1,764	S		FLOORPLAN		
33	3,867	NW		FLOORPLAN		
35	2,708	W		FLOORPLAN	3D TOUR	
37	2,529	SE	elevator lobby exposure	FLOORPLAN	3D TOUR	
39	6,483	Е	available 7/1/24	FLOORPLAN		
46	7,056	NW		FLOORPLAN		
47	22,484		available 8/1/24, full floor	FLOORPLAN		
48	22,566		full floor	FLOORPLAN		
49	7,880	NW	elevator lobby exposure	FLOORPLAN		
49	8,919	S	elevator lobby exposure	FLOORPLAN	3D TOUR	VIDEO TOUR
48-49	31,485			FLOORPLAN		
50	11,502	Ν	available 8/1/24	FLOORPLAN		
53	2,635	W		FLOORPLAN	3D TOUR	
54	17,461		full floor	FLOORPLAN		

	UNION SQUARE	ONE UNION		TWO UNION		
	FACTS AND FEATURES	36 floors above ground		56 floors above ground		
		672,479 sq ft		1,165,441 sq ft		
		Completed in 1981		Completed in 1989		
		Outdoor courtyard connecting One and Two Union Square		The building, at a height of 740 ft (230 m), is among Seattle's tallest skyscrapers.		
				Tip of the flag pole is 796'6" above the street and the 90-foot flag pole is 56'6" above the roof.		
TABLE OF CONTENTS				The 20 \times 30 foot US flag flies at about 300 feet higher than the top of the Space Needle.		
INTRODUCTION	AWARDS, CERTIFICATIONS,	LEED Cortified 2009, LEED Platinu	m Cartified 2015, 2023	BOMA Building of the Year 1999/2000		
	AWARDS, CERTIFICATIONS, AND NOTABLE REVIEWS	LEED Certified 2009, LEED Platinum Certified 2015, 2023 Certification of One and Two Union Square		Two Union Square		
AMENITIES		Puget Sound Blood Center 2011 Union Square Community Service Award Energy Star: One Union = 99 , Two Union = 95 One and Two Union Square		Featured in Architecture and Urbanism 1991 Two Union Square		
LOCATION				NWCP Outstanding Projects 2019 Suspended Ceiling Award for the New Two Union Lobby		
TENANT SPACES				Best Commercial Lobby Transformation for 2019 – Interiors Magazine		
OUTDOOR SPACES	SUSTAINABILITY	BUILDAN				
AVAILABILITY				ng buildings at the forefront of environmental and Two Union Square received LEED Platinum		
FACTS & FEATURES						
CONTACT	FLEXIBILITY		The two buildings total roughly 1,837,920 SF with approximately 19,000 to 22,500 SF floor plates per floor. The two buildings are connected by a fireplace lobby and indoor pedestrian concourse to the neighborhood.			
	PARKING		visitors an unmatched convenie low evening and weekend rates	ncluding EV charging stations, offers tenants and nce. Weekdays offer complimentary Valet parking and of \$7 are now available. Evenings start at 5pm-close, d out more at www.DowntownSeattleParking.com .		

INTRODUCTION

AMENITIES

LOCATION

TENANT SPACES

OUTDOOR SPACES

AVAILABILITY

FACTS & FEATURES

CONTACT



FOR LEASING INFO

Mark Barbieri

Executive Vice President 206-613-5316 mbarbieri@waholdings.com

Tim Holt

Executive Vice President 206-613-5330 tholt@washingtonholdings.com

Mick Newell

Vice President of Leasing 206-613-5318 mnewell@waholdings.com

Proudly Managed by



600 University Street, Suite 2820 Seattle, Wa 98101 206-613-5300