

LEASE

0

EMMCOREALTYGROUP.COM

FREE STANDING MURRAY AVE. CREATIVE OFFICE SPACE

\$1,000 per month (MG)

7432 Murray Avenue Mentor, OH 44060

AVAILABLE SPACE 1,080 SF

FEATURES

- Attractive Private Offices
- Flexibility for Conference Room
- Kitchennette
- Dedicated Parking

AREA

Free Standing Office Building just off of Mentor Ave (SR20) and east of Center St (SR 615)

Adjacent neighbors include law firm, non-profit office, antique store. This property is AVAILABLE FOR SALE as part of a larger development.



OFFICE

Jeffrey Soclof, CCIM 216.857.2075 jeffrey@emmcorealtygroup.com

©2019 Coldwell Banker Real Estate LLC, dba Coldwell Banker Commercial Emmco Realty Group. All rights reserved. Coldwell Banker Commercial® and the Coldwell Banker Commercial logo are registered service marks owned by Coldwell Banker Real Estate LLC. Coldwell Banker Real Estate LLC, dba Coldwell Banker Commercial Affiliates fully supports the principles of the Fair Housing Act and the Equal Opportunity Act. Each office is independently owned and operated. The information provided is deemed reliable, but it is not guaranteed to be accurate or complete, and it should not be relied upon as such. This information should be independently verified before any person enters into a transaction based upon it.

COLDWELL BANKER COMMERCIAL EMMCO REALTY GROUP 3681 S. Green Road, Suite 201, Beachwood, OH 44122 216.292.3700



FREE STANDING MURRAY AVE. CREATIVE OFFICE SPACE

7432 Murray Avenue, Mentor, OH 44060





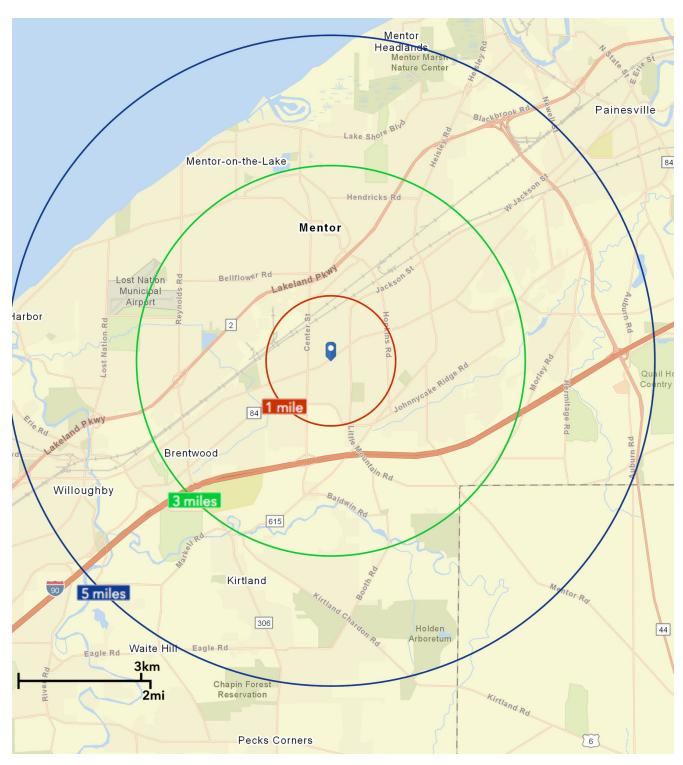
EMMCOREALTYGROUP.COM





RADIUS: 1, 3, 5 MILES

7432 Murray Avenue, Mentor, OH 44060



EMMCOREALTYGROUP.COM







LEASE

DEMOGRAPHICS: 5 MILES

7432 Murray Avenue, Mentor, OH 44060

KEY FACTS			EDUCATION				
103,227 Population 2.4 Average Household Size		45.5 Median Age 665,189 Median Household Income	6% No High School Diploma	30% High School Graduate	31% Some College	33% Bachelor's/Grad/Prof Degree	
BUSINESS			EMPLOYMENT				
		i	White Collar		68% 19%	2.2%	
4,000 Total Businesses	-	54,986 Total Employees	Blue Collar Services		14%	Unemployment Rate	
INCOME			Households By Income The largest group: \$50,000 - \$74,999 (19.1%) The smallest group: \$200,000+ (5.8%) Indicator Value Difference				
			<\$15,000 \$15,000 - \$24,99 \$25,000 - \$34,99 \$35,000 - \$49,99 \$50,000 - \$74,99 \$75,000 - \$99,99	9 9.1% 9 13.4% 19 19.1%	-1.7% +2.9% +5.2% +1.1% +5.0% -2.5%		
\$65,189 Median Household Income	\$36,320 Per Capita Income	\$192,152 Median Net Worth	\$100,000 - \$149, \$150,000 - \$199, \$200,000+	999 17.4%	-2.3% -2.3% -5.0%		
income						Bars show deviation from Geauga County	

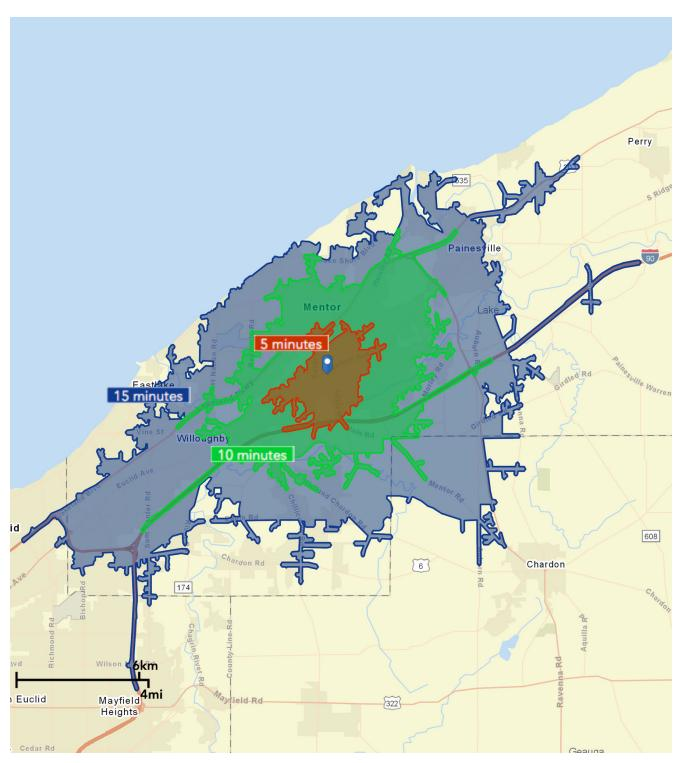






DRIVE TIMES: 5, 10, 15 MILES

7432 Murray Avenue, Mentor, OH 44060



EMMCOREALTYGROUP.COM





LEASE

DEMOGRAPHICS: 10 MINUTES

7432 Murray Avenue, Mentor, OH 44060

KEY FACTS			EDUCATION				
44,567 Population 2.3 Average Household Size		46.8 Median Age 669,037 Median Household Income	No High School Diploma	28% High School Graduate	30% Some College	37% Bachelor's/Grad/Prof Degree	
BUSINESS			EMPLOYMENT				
441					71%		
2,686 Total Businesses	3	39,469 Total Employees	Blue Collar Services		15% 14%	2.3% Unemployment Rate	
INCOME			Households By Income The largest group: \$100,000 - \$149,999 (19.1%) The smallest group: <\$15,000 (5.8%) Indicator Value Difference				
			<pre><\$15,000 \$15,000 - \$24,999 \$25,000 - \$34,999 \$35,000 - \$49,999 \$50,000 - \$74,999 \$75,000 - \$99,999</pre>	5.8% 8.0% 8.4% 13.3% 17.7%	-1.9% +2.7% +4.5% +1.0% +3.6%		
\$69,037	\$38,111	\$218,445	\$100,000 - \$149,99 \$150,000 - \$199,99 \$200,000+	9 19.1%	-1.0% -1.5% -4.7%		
Median Household Income	Per Capita Income	Median Net Worth				Bars show deviation from Geauga County	





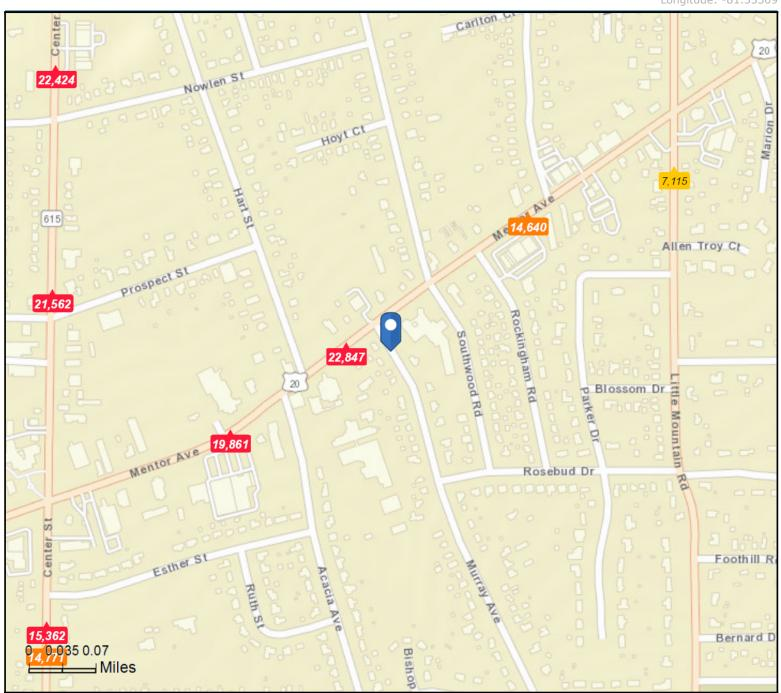


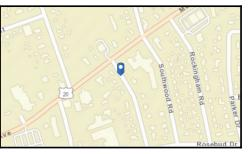
Traffic Count Map - Close Up

7432 Murray Ave, Mentor, Ohio, 44060 Drive Time: 5, 10, 15 minute radii

Prepared by Esri Latitude: 41.66872

Longitude: -81.33309





Source: ©2019 Kalibrate Technologies (Q2 2019).

Average Daily Traffic Volume LUp to 6,000 vehicles per day

▲6,001 - 15,000

▲ 15,001 - 30,000

▲ 30,001 - 50,000

▲50,001 - 100,000

▲More than 100,000 per day



October 22, 2019

©2019 Esri Page 1 of 1