For Lease Office/Warehouse, Flex Space

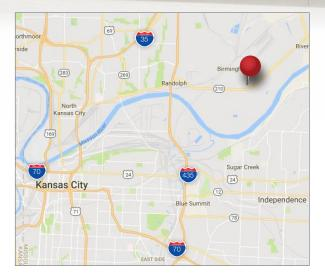
N Heartland



3501 N Kimball Drive

Kansas City, Missouri

Available Spaces:	2,174 SF
Clear Height:	16'
Zoning:	M1-5 Industrial
Loading:	One (1) 12' High Drive-in Door
Lease Rate:	Suite 3501: \$1,900 per month plus CAM



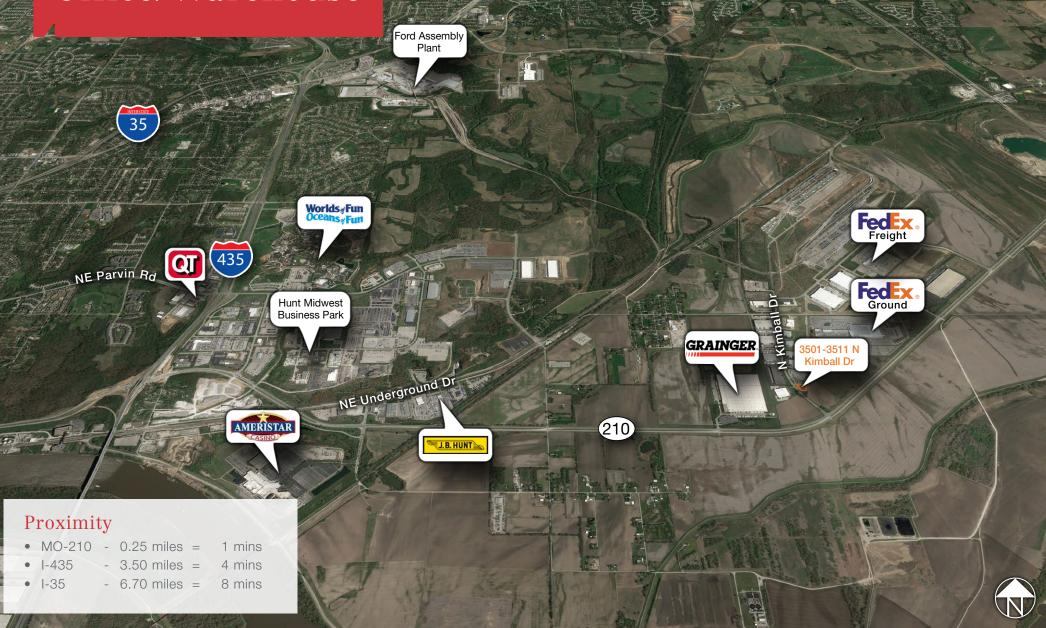
NO WARRANTY OR REPRESENTATION, EXPRESS OR IMPLIED, IS MADE AS TO THE ACCURACY OF THE INFORMATION CONTAINED HEREIN, AND THE SAME IS SUBMITTED SUBJECT TO ERRORS, OMISSIONS, CHANGE OF PRICE, RENTAL OR OTHER CONDITIONS, PRIOR SALE, LEASE OR FINANCING, OR WITHDRAWAL WITHOUT NOTICE, AND OF ANY SPECIAL LISTING CONDITIONS IMPOSED BY OUR PRINCIPALS NO WARRANTIES OR REPRESENTATIONS ARE MADE AS TO THE CONDITION OF THE PROPERTY OR ANY HAZARDS CONTAINED THEREIN ARE ANY TO BE IMPLIED.

4400 College Boulevard Suite 170 Overland Park, Kansas 66211 913 362 1000 nai-heartland.com

For Lease Office/Warehouse

3501-3511 N Kimball Dr

Kansas City, MO





4400 College Boulevard Suite 170 Overland Park, Kansas 66211 913 362 1000 nai-heartland.com

Nathan Anderson, CCIM, SIOR +1 913 890 2001 nathan@nai-heartland.com

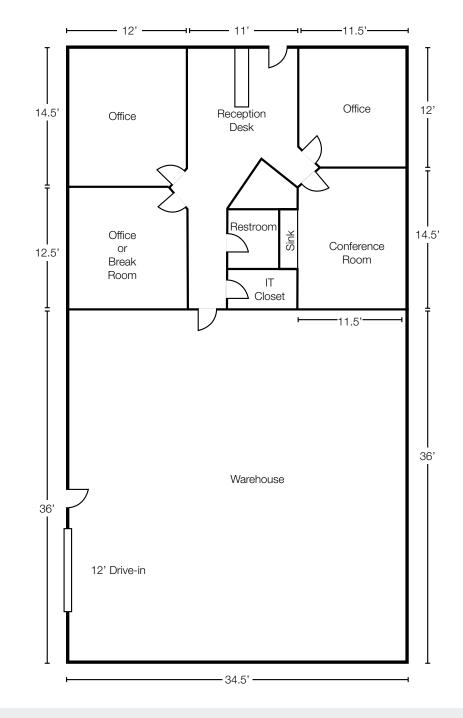
Joe O'Neill +1 913 890 2010 joe@nai-heartland.com

For Lease Office/Warehouse

3501 N Kimball Dr Features

±2,174 SF Available
±932 SF office
16' clear-height
One (1) 12' High Drive-in door
3-phase power available
Lease Rate: \$1,900 per month plus CAM







4400 College Boulevard Suite 170 Overland Park, Kansas 66211 913 362 1000 nai-heartland.com

Nathan Anderson, CCIM, SIOR +1 913 890 2001 nathan@nai-heartland.com

Joe O'Neill +1 913 890 2010 joe@nai-heartland.com