# Park 355 | Phase III

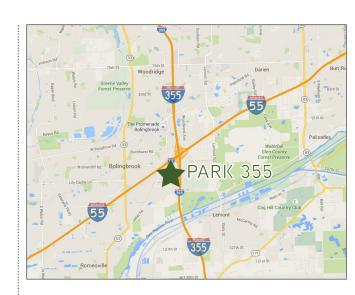
+/-48,282 SF Available for Lease



## **Project Overview**

**Now Available:** Phase III, as part of the prestigious 3-phase Park 355 development in Woodridge, III, is located adjacent to I-355 in Will County. This building, 2141 Internationale Pkwy, sits on a 9.68 acre land site. The proposed  $\pm 152,000$  sf building is available and divisible to 36,000-square-foot suites. Building specs will include:

- 30' clear height
- 10 truck docks (expandable)
- 2 drive-in doors (expandable)
- Bay size: 48' x 50'
- 100 auto parking spaces (expandable)
- ESFR Class IV commodity sprinkler system
- Immediate occupancy



**Exclusive Agent** 

Tim Thompson, SIOR

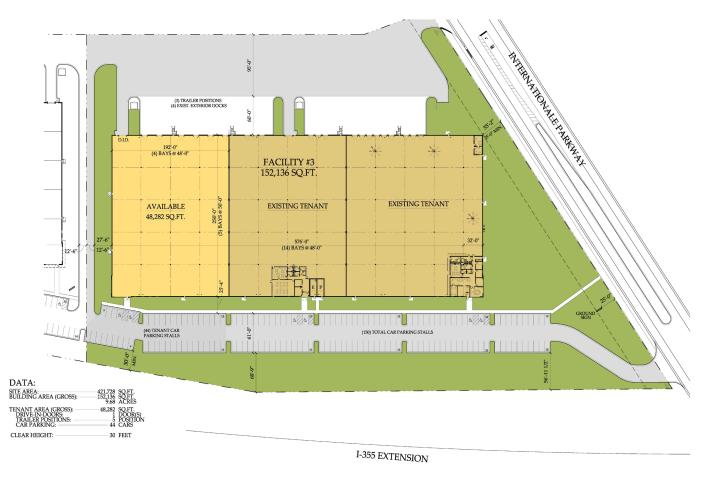
312.683.7260

tthompson@hsacommercial.com



#### Leasing Opportunities

**Park 355** offers tenants access to first-class industrial space in flexible sizes ranging from 36,000 square feet up to 152,112 square feet. In addition to the specifications listed below, this premier development also has immediate access to Interstate 355 by use of International Parkway. By locating in Will County, tenants of Park 355 also enjoy one of the strongest and most robust labor forces in metro Chicago while benefiting from low property taxes.



SITE PLAN:

2141 Internationale Pkwy

AVAILABLE SPACE - FACILITY #3, PARK 355

PARK 355 L.L.C. NOVEMBER 1, 2017 #15162



Phase III

**SWQ I-355 &** 

**Internationale Parkway** 

Woodridge, Illinois

Available Space 48,282 sf

Clear Height 30'

Office Area To-suit

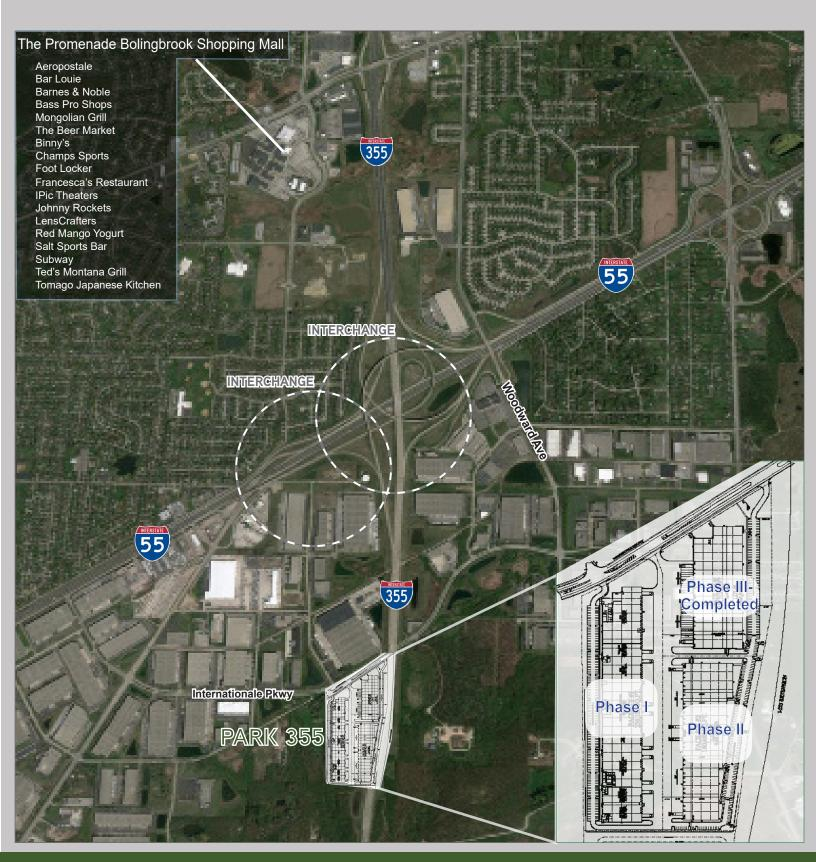
Power 800 amps / 480 volts / 3-phase (expandable)

**Sprinkler** ESFR

Occupancy Immediate

## Location Benefits

**Immediate Interstate Access** Park 355 features easy access to all of the critical paths of travel in the Will County logistics corridor including: I-355 (immediate), I-55 (immediate), I-88 ( $\pm$ 8.2 miles), I-294 ( $\pm$ 8.6 miles), I-80 ( $\pm$ 11.5 miles). Park 355 is also  $\pm$ 15 miles to Midway Airport and  $\pm$ 24 miles to O'Hare Airport.



#### Additional Information

**Leasing Opportunity** Join Woodridge city's newest development located in the heart of Will County's labor market on the southwest quadrant of I-355 and Internationale Parkway. The park is adjacent to Internationale Centre Business Park.

- Excellent visibility from Interstate I-355
- 9.68 acre land site (part of 37 acre total park area)
- Immediate occupancy
- Learn more at www.park355.com

## **Building Elevations**



East Elevation



West Elevation





For Leasing Information:

**Tim Thompson, SIOR** p 312.683.7260 tthompson@hsacommercial.com



