



ALAMO PLAZA

A L A M O , C A L I F O R N I A ±1,688 - 2,714 SF RETAIL SPACES AVAILABLE FOR LEASE







ABOUT ALAMO

Alamo is a short drive from Walnut Creek - one of the largest centers in the San Francisco Bay Area and a preferred location for a number of office users. Many prominent Bay Area companies locate in Walnut Creek seeking lower occupancy costs and excellent proximity to an abundance of quality housing communities, top notch school districts, highly educated workforce, and first-class transportation infrastructure. Demand for office space is generated by a diverse mix of medical, financial services, legal environment, energy, and technological based companies.

LOCATION DESCRIPTION

Alamo Plaza Shopping Center is the premiere neighborhood center consisting of 200,282 square feet of retail space located in the heart of Alamo. The center is anchored by Safeway and Rite Aid. Other notable tenants include Panera Bread, W Salon Suites, Round Table Pizza, Peet's Coffee, and Livermore Cyclery.

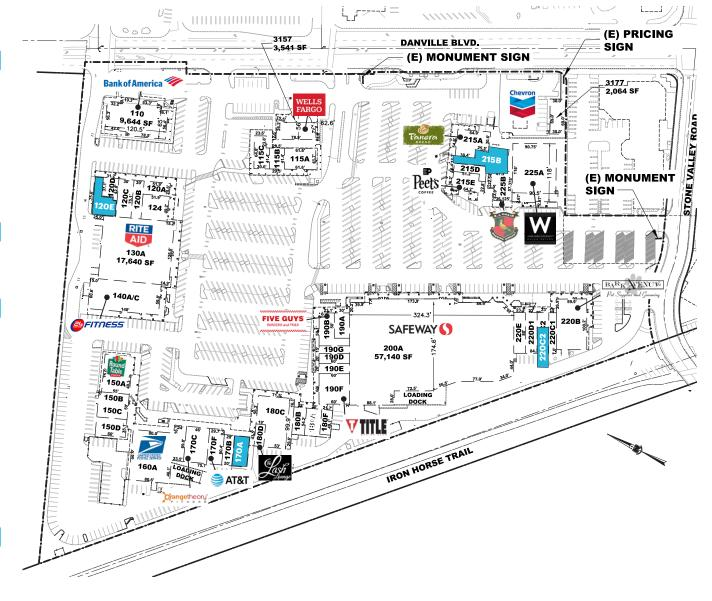
PROPERTY PROFILE

TOTAL GLA	±200,282 SF		
AVAILABLE SPACE	±1,688 - 2,714 SF		
TRAFFIC COUNT			
	Danville Blvd	20,000 ADT	
	I-680	182,000 ADT	
OUTDOOR SEATING	Ample outdoor seating / patio area for shoppers and restaurant patrons		

SITE PLAN

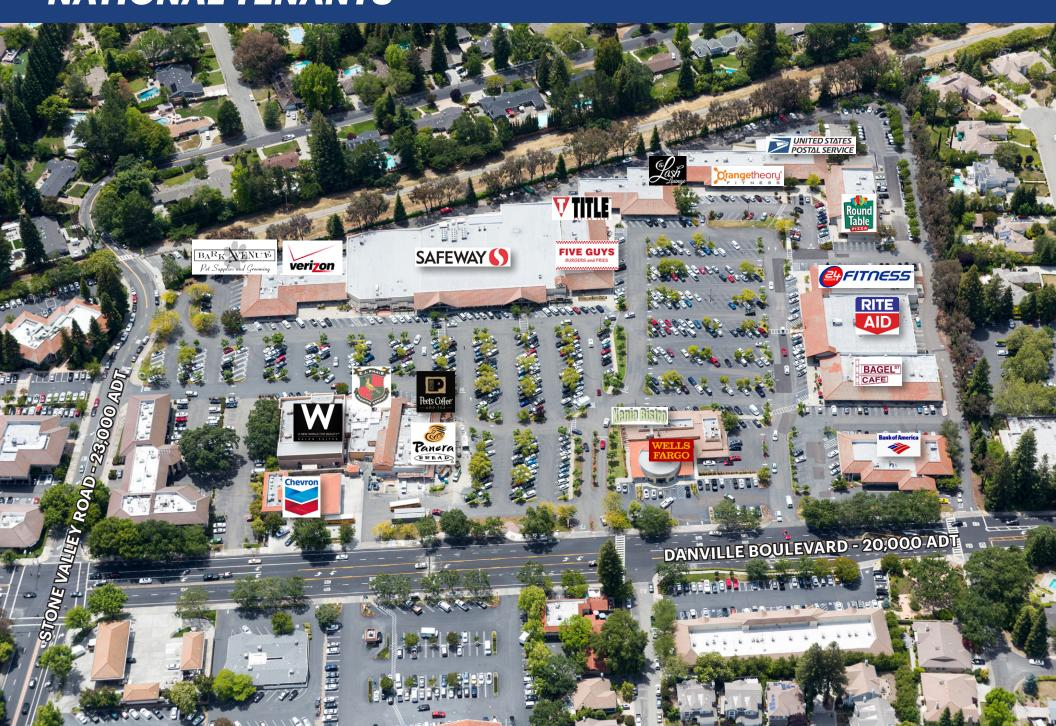
SUITE	TENANT	SF
110A	Bank Of America	9,644
115A	Xenia Restaurant	2,460
115B	Great Donuts	1,169
115C	Ha-Ru Sushi	1,650
120A	High Tech Burrito	1,100
120B	Kumon Math & Reading Center	1,500
120C	Alamo Palace Restaurant	2,250
120D	The Tox	1,112
120E	AVAILABLE	2,560
124	Bagel Street Cafe	2,610
130A	Rite Aid	17,640
140A	24 Hour Fitness	6,230
140C	East West Kung Fu	2,185
150A	Round Table Pizza	4,500
150B-C	Contra Costa Sheriff	3,000
150D	Ciao Bella Salon	2,000
160A	US Postal Service	9,580
170A	AVAILABLE	1,777
170B	Bachmeyer Family Chiro	1,200
170F	AT&T	2,035
170C2	Orange Theory Fitness	3,200
180A	Lease Pending	1,688
180B	Diablo Valley Health Center	1,322
180C	Livermore Cyclery	5,972
180D	Lash Lounge	1,187
180F	Janitorial Closet and Storage	1,000
190A	Majestic Nails & Spa	1,500
190B	Five Guys	2,288
190E	Brass Bear Deli	1,200
190F	Title Boxing	3,500
190D-G	Home Care Assistance	2,175
200A	Safeway	57,140
215A	Panera Bread	3,688
215B	AVAILABLE	2,714
215D	Poplar Spectacles	912
215E	Peet's Coffee & Tea	1,927

SUITE	TENANT	SF	SUITE	TENANT	SF
218, 220A, 230A	Bark Ave Pet Supply	5,898	220E	Alamo Plaza Dental Group	1,648
220B	Bark Avenue	1,000	225A	W Salon Suites	10,40
220C1	Fantastic Sam's	1,192	225B	EJ Phair	2,072
220C2	AVAILABLE	1,730	3157	Wells Fargo	3,541
220D1	Verizon	1,800	3177	Chevron Gas	2,070



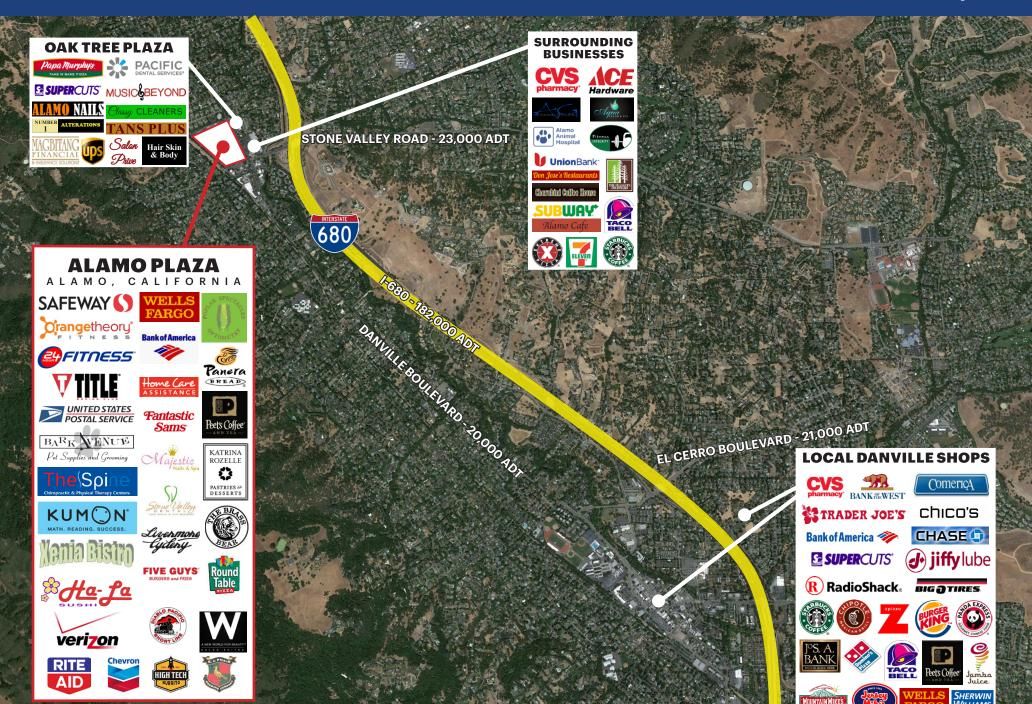
MARKET AERIAL OF THE LARGER BOXES AND NATIONAL TENANTS





MARKET AERIAL





NEARBY SHOPPING CENTERS



PROPERTY NAME	CITY	DISTANCE	BUILDING SIZE	YEAR BUILT	% LEASED	MAJOR TENANTS
1 Stone Valley Center	Alamo	0.1 Miles	39,055	1967	100%	CVS Pharmacy
2 Las Trampas Center	Alamo	0.1 Miles	43,785	1965	100%	ACE, Starbucks
3 Danville Square	Danville	2.7 Miles	65,671	1953	99%	Trader Joe's
4 Rossmoor Shopping Center	Walnut Creek	3.5 Miles	113,788	1965	100%	Safeway
5 Danville Town & Country	Danville	4.0 Miles	143,981	1968	99%	Walgreens, Pet Food Express
6 Sycamore Square	Danville	4.1 Miles	93,635	1964	100%	Lucky's, CVS
7 The Livery Shopping Center	Danville	4.2 Miles	98,871	1978	99%	N/A







INDUSTRY COMMERCE AND MAJOR EMPLOYERS



ALAMO is a short drive from Walnut Creek - one of the largest centers in the San Francisco Bay Area and a preferred location for a number of office users.

Many prominent Bay Area companies locate in Walnut Creek seeking lower occupancy costs and excellent proximity to an abundance of quality housing communities, top notch school districts, highly educated workforce, and first-class transportation infrastructure. Demand for office space is generated by a diverse mix of medical, financial services, legal environment, energy, and technological based companies.

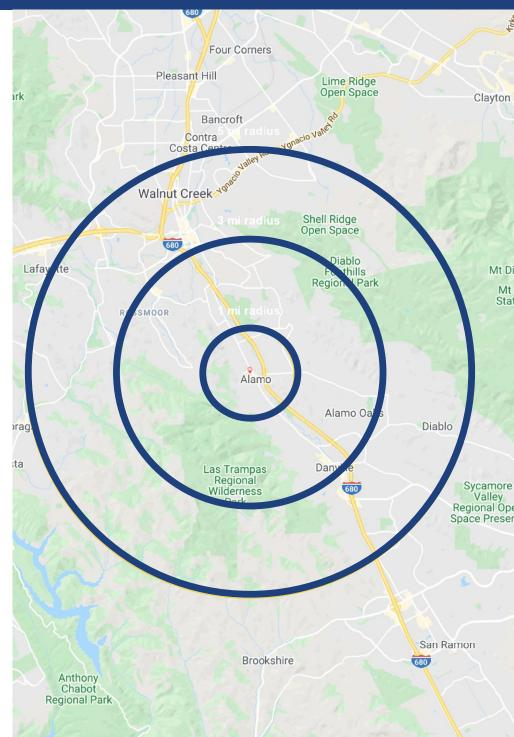
COMPANY	SECTOR
AAA	Auto Insurance & Services
AT&T	Telecommunications
Bayer	Pharmaceuticals
Chevron	Energy
Comcast	Telecommunications
Concord Naval Weapons Station	Government/Defense
John Muir Health	Healthcare
Kaiser Permanente	Healthcare
Nordstrom	Retail
Novartis	Biopharmaceuticals
PG&E	Utilities
Pixar	Entertainment
Ross Stores	Retail
Safeway	Retail Grocer
UC Berkeley	Research University
Wells Fargo Bank	Financial Services



DEMOGRAPHICS



So.	POPULATION	1 MILE 4,977	3 MILES 45,400	5 MILES 127,453
	ESTIMATED AVERAGE HOUSEHOLD INCOME	1 MILE \$305,316	3 MILES \$213,369	5 MILES \$203,128
\$	MEDIAN HOME VALUE	1 MILE \$1.52 M	3 MILES \$1.08 M	5 MILES \$1.01 M
	DAYTIME EMPLOYEES	1 MILE 2,262	3 MILES 13,336	5 MILES 65,852
	COLLEGE DEGREE BACHELOR DEGREE OR HIGHER	1 MILE 2,479	3 MILES 24,336	5 MILES 65,253
	TOTAL MONTHLY RETAIL EXPENDITURES	1 MILE \$1.57 B	3 MILES \$3.42 B	5 MILES \$4.37 B














AARON DAN

(650) 548-2676

aaron@lockehouse.com

License #01916508



JIM SHEPHERD

(925) 627-7902

jim@lockehouse.com

License #01260555