FOR SALE

B U R L I N G T O N I N D U S T R I A L

744 & 750 S Spruce Street / Burlington, WA 98233



SITE OVERVIEW

Located on South Spruce Street in the Burlington industrial area with close proximity to Interstate 5 off exit 230.

Property is approximately 29 miles from Bellingham, 67 miles to Seattle and 62 miles to Vancouver, BC.


Great site for an industrial user. The property includes two buildings with a fenced yard, multiple overhead cranes in place, heavy power and compressed air throughout.

- Sale Price \$2,550,000
- Utilities Sewer, water, power
- Zoning M-1 & C-2, City of Burlington
- Access 0.7 miles to Interstate 5



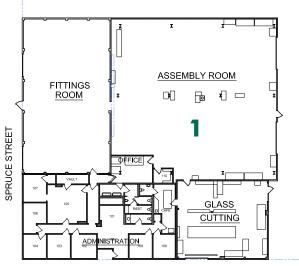


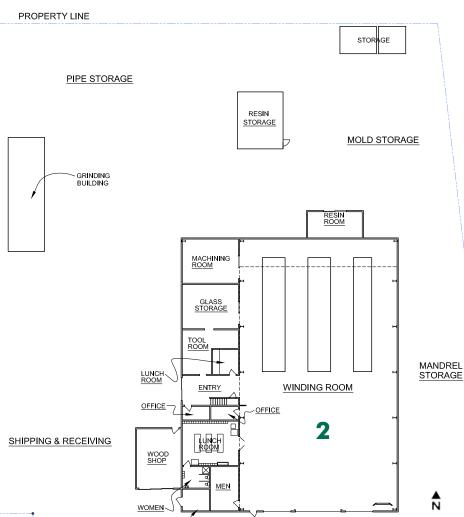




BUILDING	SIZE (SF)
Total Site	±61,200 SF
Building #1	±13,177 SF
Building #2	±16,884 SF
Resin Storage	±500 SF
Storage #2	±190 SF
Grinding Building	±800 SF

PROPERTY LINE





PROPERTY LINE



BUILDING ONE

- + ±13,177 SF
- + Loading doors:
 - Two 14'x14' on east side
 - One 10'x12' on west side
- + Clear height: $\pm 20'$ (in industrial area)
- + Power: 440 volt throughout with 80 amps
- + Cranes:
 - Two bridge cranes with four 5-ton hoists
 - Two hoist rails with four 5-ton hoists
- + Compressed air throughout with almost new 50 HP air compressor
- + Currently occupied on a month-to-month lease, please do not disturb tenant

BUILDING TWO

- +±16,884 SF
- + Loading doors:
 - One 20'x20' on south side
 - Two 12'x12' on south side
- + Clear height: $\pm 20'$ (in industrial area)
- + Power: 440 volt throughout with 80 amps
- + Cranes:
 - Six rails with multiple 5-ton hoists
- + Compressed air throughout with almost new 50 HP air compressor





PLEASE CONTACT:

TERESA PATTON

Vice President +1 253 596 0043 teresa.patton@cbre.com MICHAEL OTA

Associate

+1 253 596 0031

michael.ota@cbre.com

ZACHARY OTA

Associate +1 253 596 0032 zachary.ota@cbre.com

DON MOODY

First Vice President +1 253 596 0045 don.moody@cbre.com

LANE BOCKMAN

Senior Vice President +1 425 462 6904 lane.bockman@cbre.com

© 2019 CBRE, Inc. All rights reserved. This information has been obtained from sources believed reliable, but has not been verified for accuracy or completeness. You should conduct a careful, independent investigation of the property and verify all information. Any reliance on this information is solely at your own risk. CBRE and the CBRE logo are service marks of CBRE, Inc. All other marks displayed on this document are the property of their respective owners, and the use of such logos does not imply any affiliation with or endorsement of CBRE. Photos herein are the property of their respective owners. Use of these images without the express written consent of the owner is prohibited. RB 08.28.19



www.cbre.us/lsgseattle