BRESSI RANCH CARLSBAD, CALIFORNIA

"live, work and play" community

FOR SALE/BUILD TO SUIT 5.31 ACRES Corporate Offices/Offices/R&D/Industrial 45,000 - 85,000 SF

Last Available Lots in Bressi Ranch Business Park



THE OPPORTUNITY: Lots for sale, build your own building or Build to Suit

The Lots

- 5.31 Acres combined
- Lot 11-2.35 Acres
- Lot 12-2.96 Acres

- Flexible uses and size
- Corporate HQ
- Biotech
- Office
- Flex Industrial
- Industrial Mfg/Distribution

- Finished rectangular site
- Zoned (PC) Planned community/ (P-M) Planned industrial
- Creative Offices/Dock Grade Loading
- Located in the 135 Acre Bressi Ranch Business Park
- Corner location of Palomar Airport Road and Gateway
 Road



LOCATION MATTERS


- Central Carlsbad Business location
- Walk to restaurants
- Run/bike/walk/swim at lunch
- Frontage on Palomar Airport Road
- Bressi Ranch vibe
- Neighbour to ViaSat
- Views
- Social Carlsbad hub
- Close to all amenities
 - Shopping
 - Restaurants

Location, Location, Location

"Live, Work, and Play" Community

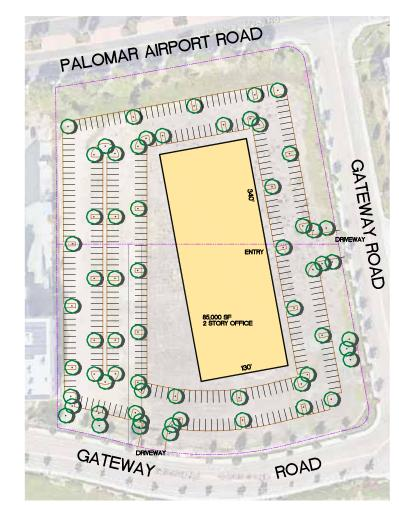
"Last Chance to be a part of Bressi Ranch"

85,000 SF OFFICE/CORPORATE HEADQUARTERS



BUILDING AREA

| First Floor | 42,000 SF |
|-----------------|-----------|
| Second Floor | 42,500 SF |
| Building Totals | 85,000 SF |

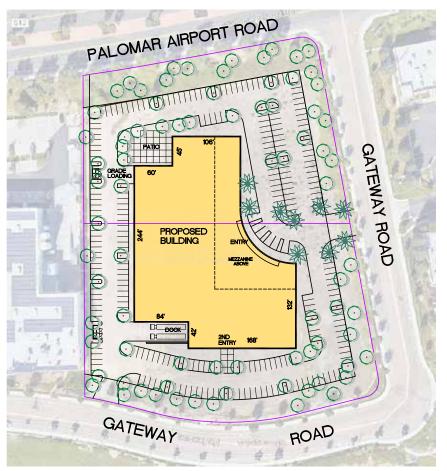



Proposed Layout

77,000 SF R&D/FLEX

BUILDING AREA

| First Floor | 62,000 SF |
|-----------------|-----------|
| Second Floor | 15,000 SF |
| Building Totals | 77,000 SF |





Proposed Layout

85,000 SF INDUSTRIAL/FLEX/MFG



BUILDING AREA

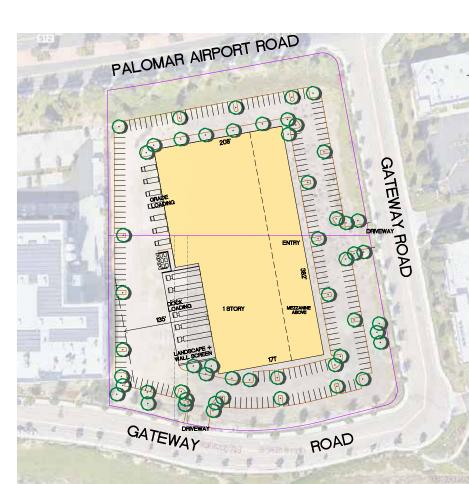
70,000 SF

15,000 SF

First Floor

Second Floor

Building Totals 85,000 SF



Proposed Layout

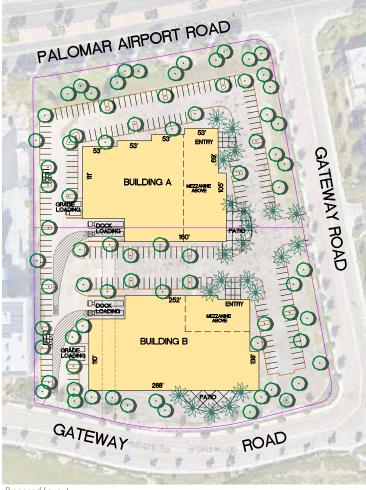
DIVISIBLE TO 40,000 SF R & D / F L E X

BUILDING AREA "A"

BUILDING AREA "B"

First Floor35,000 SFSecond Floor11,000 SFBuilding Totals45,000 SF

First Floor35,000 SFSecond Floor5,000 SFBuilding Totals40,000 SF









CARLSBAD

Located in the heart of Southern California in North County San Diego, Carlsbad is 35 miles north of downtown San Diego and 54 miles south of the John Wayne Airport in Orange County. Home to a population of over 112,000, the city covers 39 square miles, nearly 40 percent of which is dedicated to open space, including three lagoons, 46 miles of hiking trails and seven miles of coastline.

COMPANIES IN CARLSBAD

ViaSat, Inc. Thermo Fisher Scientific LEGOLAND California Carlsbad Unified School District Omni La Costa Resort & Spa TaylorMade - Adidas SGN Nutrition Gemological Institute of America City of Carlsbad OptumRx

KEY INDUSTRIES

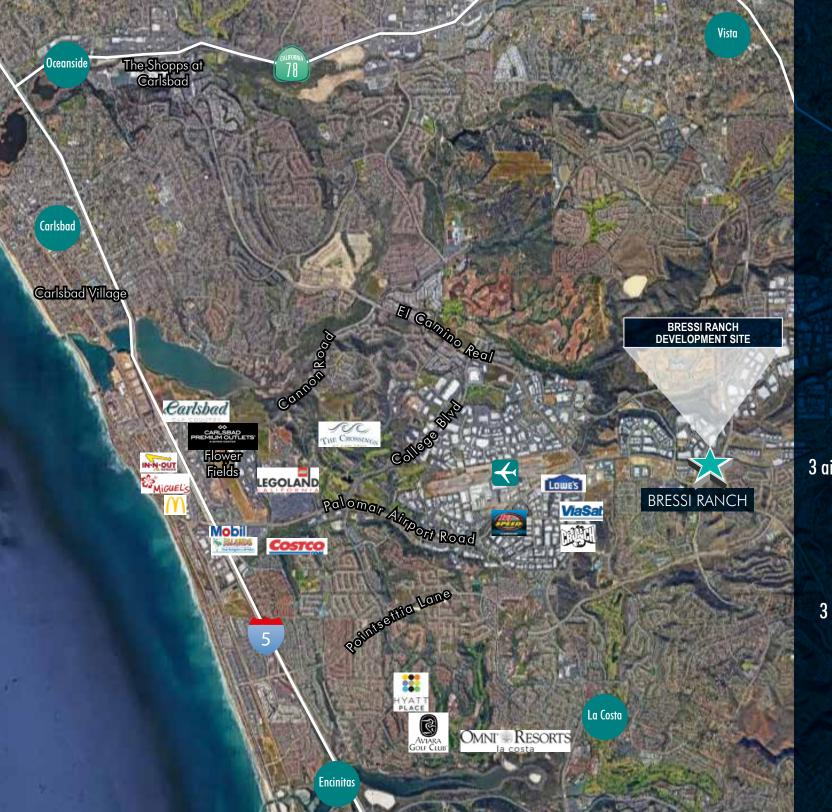
Action Sports Life Sciences Information & Communications Technology Clean Technology Hospitality and Tourism

EMPLOYMENT BY INDUSTRY

Life Science: 4,976 Action Sports: 2,394 Clean Technology: 623 ICT: 7,627

Average household income \$130,583

Average seasonal temperatures between 65-75 degrees 95 % of businesses thought Carlsad offered the highest quality of life #5 Top Cities for fast-growth companies (San Diego-Carlsbad-San Marcos), Inc. 2014





35 miles to San Diego



50 miles south of Orange County

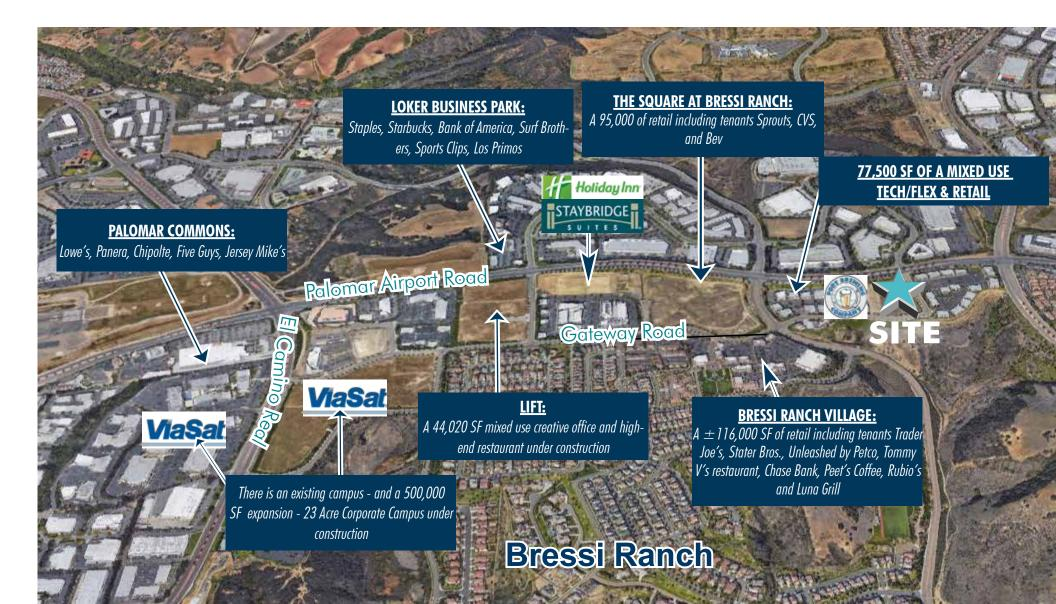
3 airports within 50 miles including McClellan-Palomar Airport



3 major ports within \pm 30 miles

BRESSI RANCH

Bressi Ranch is considered North San Diego County's premier "live, work and play" community and is comprised of over 600 homes in eight neighborhoods, 187 acres of open space, eight community parks, a 135-acre Business Park and two major retail centers. Bressi Ranch Village and The Square at Bressi Ranch total over 211,000 square feet of shopping and restaurants and are within walking distance from the subject site. The site also has excellent access to support commercial services, hospitals and outstanding healthcare facilities.



BRESSI RANCH CARLSBAD, CALIFORNIA

D MATT MARSCHALL

Lic. 00616335 +1 858 404 7202 matt.marschall@cbre.com

ROBERT GUNNESS

Lic. 00943209 +1 760 438 8524 rob.gunness@cbre.com

does not doubt its accuracy, CBRE, Inc. has not verified it and makes no guarantee, warranty or representation about it. It is your responsibility to independently confirm its accuracy and completeness. Any projections, opinions, assumptions or estimates used are for example only and do not represent the current or future performance of the property. The value of this transaction to you depends on tax and other factors which should be evaluated by your tax, financial and legal advisors. You and your advisors should conduct a careful, independent investigation of the property to determine to your satisfaction the suitability of the property for your needs. CBRE and the CBRE logo are service marks of CBRE, Inc. and/or its affiliated or related companies in the United States and other countries. All other marks displayed on this document are the property of their respective owners. Photos herein are the property of their respective owners and use of these images without the express written consent of the owner is prohibited.

© 2017 CBRE, Inc. The information contained in this document has been obtained from sources believed reliable. While CBRE, Inc.

Capital Markets | Investment Properties