

17,727 RSF Office Space on Second Floor

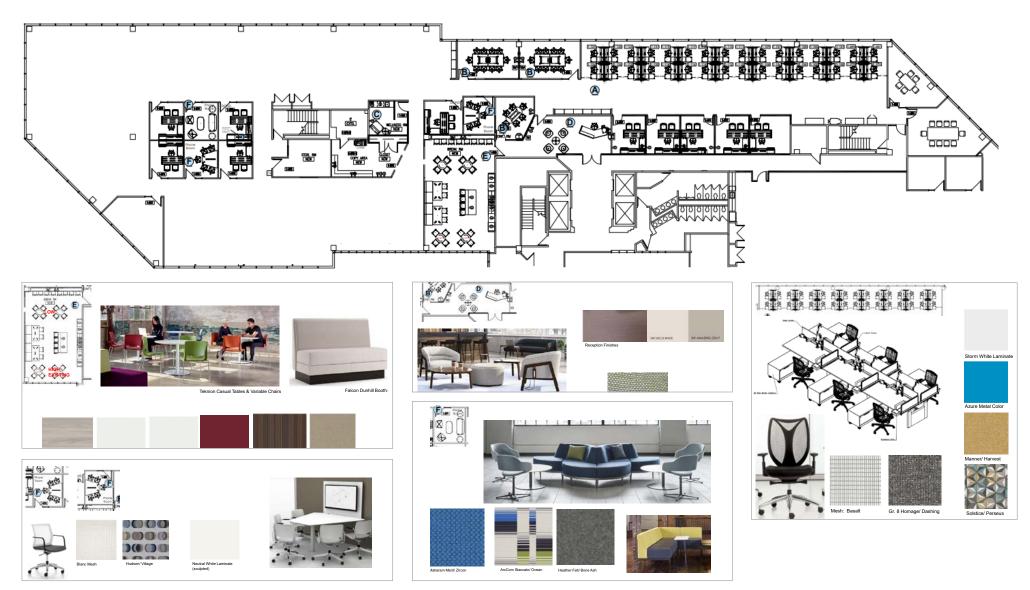
Property Highlights

- Seven-story 219,750 sf office building
- 2019 renovated lobby with five-story atrium
- Ample employee and visitor parking
- Onsite amenities include 50-person conference center, brand new tenant lounge with food service and property management
- Access to private fitness center and Zagster bike share service on campus

- Lake Forest Campus is situated on the corner of Pfeiffer Road and Reed Hartman Highway directly across from Summit Park
- Located in the center of Blue Ash's abundant dining, retail, hospitality, service, leisure and residential amenities
- Existing furniture can be included
- Lease expires 7/15/2024
- Asking \$17.50/rsf Gross

Floor Plan

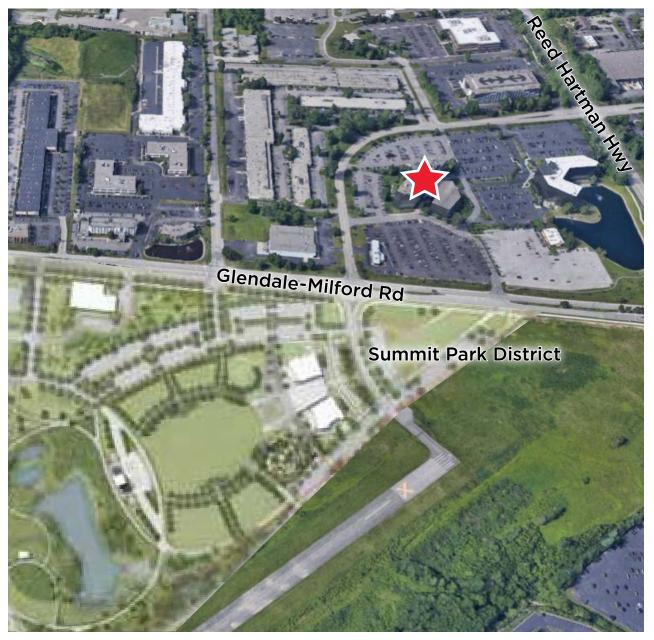
Opportunity to include furniture with sublease



©2020 Cushman & wakefield. All rights reserved. The information contained in this communication is strictly confidential. This information has been obtained from sources believed to be reliable but has not been verified. No warranty or representation, express or implied, is made as to the condition of the property (or properties) referenced herein or as to the accuracy or completeness of the information contained herein, and same is submitted subject to errors, omissions, change of price, rental or other conditions, withdrawal without notice, and to any special listing conditions imposed by the property owner(s). Any projections, opinions or estimates are subject to uncertainty and do not signify current or future property performance.



Summit Park District





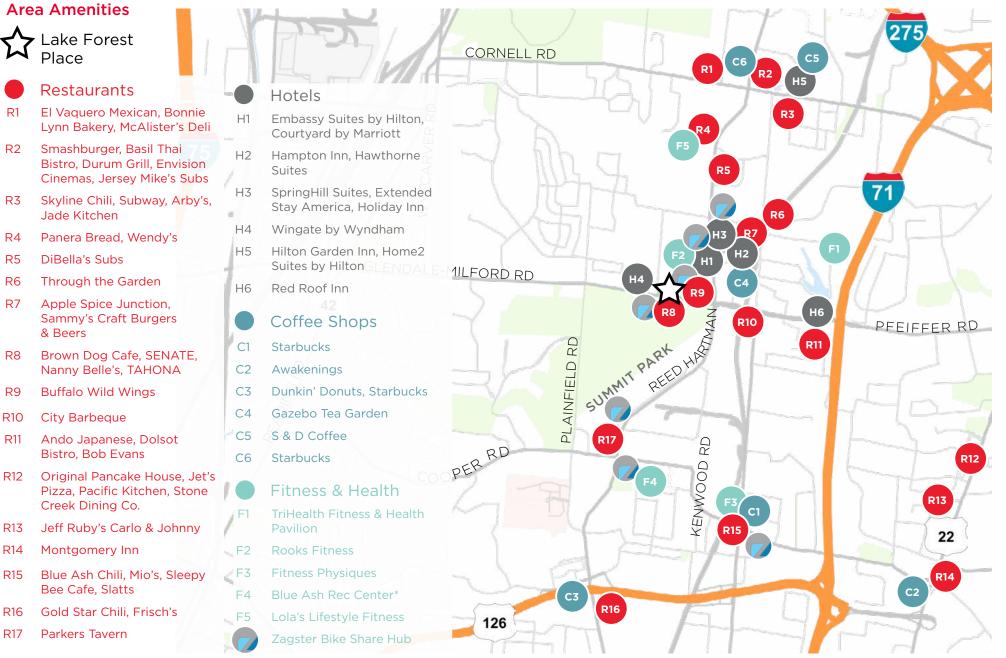
Located in the heart of Blue Ash, the Summit Park District consists of five distinct areas to work, live and play: The District, Carver Woods, Parkside, Daventry and Summit Park.

The District, Parkside, Carver Woods and Daventry form the Neighborhoods at Summit Park, a 110-acre mixed-use development featuring specialty retail and dining, entertainment venues, luxury apartments, single family homes and senior living. Designed for an urban ambiance, the residential options are connected to the region's top schools.

Summit Park is a 130-acre world-class park where visitors enjoy interactive programming, unique learning opportunities and year-round experiences. The park offers a community pavilion, event space, cafes, bistros, an observation tower, a large performance stage, walking paths, meadows, children's playground, dog park, ponds, creek, sledding hill and much more.

Free fitness and yoga classes are offered several times each week beginning in May and extending into October in one of the region's most beautiful settings.

The Summit Park District puts the ultimate amenity package right at Lake Forest Place's front door.



*minimal annual cost to Blue Ash employees