



### Available For Lease Office | Retail | Medical Space



kiddermathews.com

Ground floor office/retail:  $\pm 1,935$  SF available Second floor office:  $\pm 1,500$  SF available

Covered, surface & underground parking ±5/1,000 SF

Co-tenants include IKEA, Target, Home Depot, Nordstrom Rack, PGA Superstore, Starbucks, Jamba Juice, Togo's, McDonald's, Taco Bell, Wingstop, Ivy Global, Kumon, etc.

Call for pricing and touring

### Contact

Kristopher Blais 408.588.2382 kblais@kiddermathews.com LIC #01893561



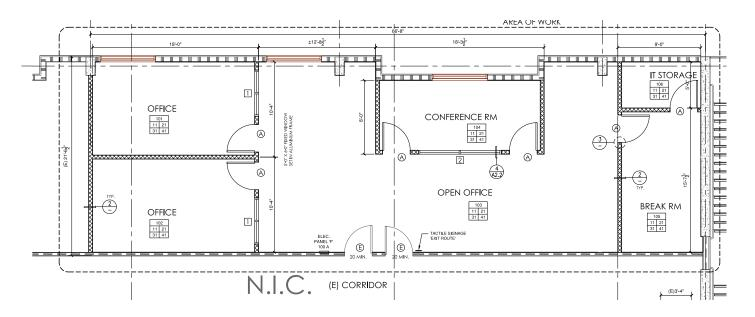
### Contact

### Kristopher Blais 408.588.2382 kblais@kiddermathews.com LIC #01893561



### Second Floor Office

±1,500 SF Available



### Contact

Kristopher Blais

408.588.2382

kblais@kiddermathews.com

LIC #01893561



### Second Floor Office Space











### Contact

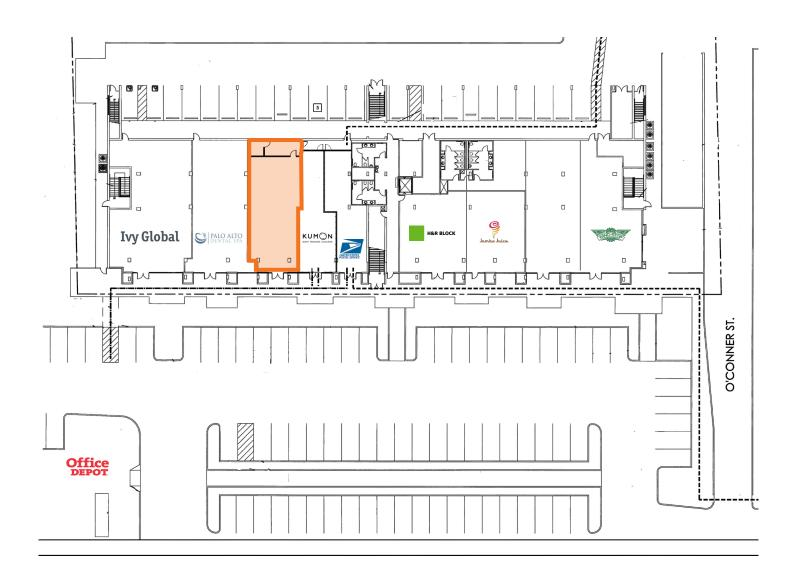
Kristopher Blais

408.588.2382

kblais@kiddermathews.com

LIC #01893561





### Contact

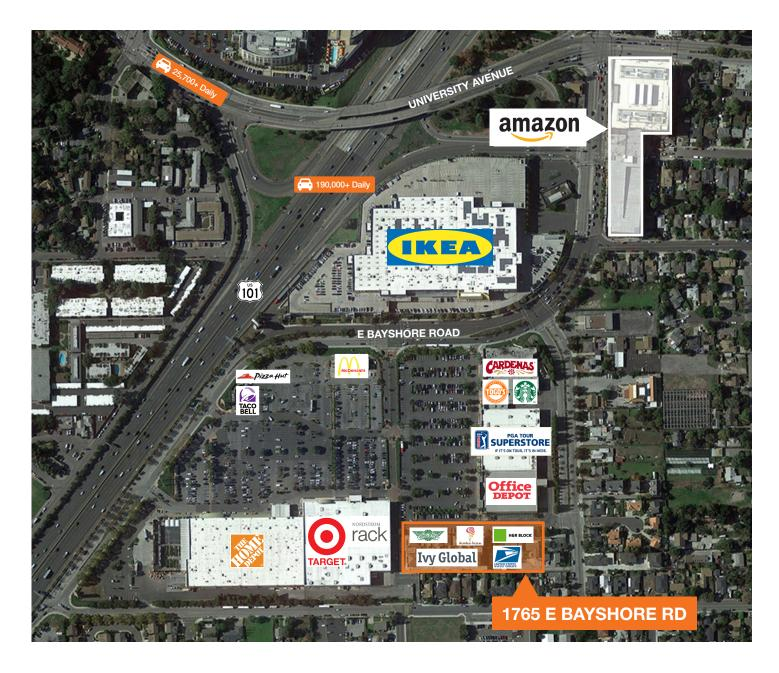
### Kristopher Blais

408.588.2382

kblais@kiddermathews.com

LIC #01893561





### Contact

### Kristopher Blais

408.588.2382 kblais@kiddermathews.com

LIC #01893561





### Contact

### Kristopher Blais

408.588.2382 kblais@kiddermathews.com LIC #01893561



DEMOGRAPHICS	1 MILE	3 MILES	5 MILES
Population			
Projected Population (2023)	32,378	113,473	245,767
Estimated Population (2018)	31,401	109,975	236,887
Census Population (2010)	29,521	104,635	218,103
Projected Annual Growth (2018-2023)	3.11%	3.18%	3.75%
Historical Annual Growth (2010-2018)	6.37%	5.10%	8.61%
2018 Population by Race			
White	20,713 (65.96%)	71,762 (65.25%)	160,687 (67.83%)
Black	4,175 (13.30%)	7,794 (7.09%)	10,867 (4.59%)
American Indian or Alaska Native	288 (0.92%)	748 (0.68%)	1,962 (0.83%)
Asian	2,881 (9.17%)	21,775 (19.80%)	48,836 (20.62%)
Hawaiian or Pacific Islander	2,045 (6.51%)	3,193 (2.90%)	4,421 (1.87%)
Other	1,299 (4.14%)	4,702 (4.28%)	10,114 (4.27%)
Population by Hispanic Origin			
Non-Hispanic Origin	15,091 (48.06%)	81,910 (74.48%)	171,287 (72.31%)
Hispanic Origin	16,310 (51.94%)	28,065 (25.52%)	65,599 (27.69%)
Households			
Estimated Households (2018)	8,847	39,459	85,153
Projected Households (2023)	9,142	40,725	88,374
Census Households (2010)	8,210	37,577	78,428
Projected Annual Growth (2018-2023)	3.33%	3.21%	3.78%
Historical Annual Change (2010-2018)	7.76%	5.01%	8.57%
Housing Units Owner-Occupied	4,221 (47.71%)	18,881 (47.85%)	42,106 (49.45%)
Housing Units Renter-Occupied	4,626 (52.29%)	20,578 (52.15%)	43,047 (50.55%)
Estimated Average Household Income (2018)	\$116,842	\$155,379	\$154,359
Estimated Median Household Income (2018)	\$78,851	\$120,882	\$119,596

### Contact

Kristopher Blais

408.588.2382 kblais@kiddermathews.com

LIC #01893561

