


1801 Century Park East, Suite 1420 Los Angeles, California 90067 P 310.275.8222 F 310.275.8223

www.cag-re.com License #01876070 Alex Shabani Senior Managing Director Phone: 310.272.7397 Email: alex@cag-re.com Lic: 01352902









LOCATED AT THE INTERSECTION OF W PICO BLVD AND UNION AVE

1563 W PICO BOULEVARD, LOS ANGELES, CA 90015

Highlights

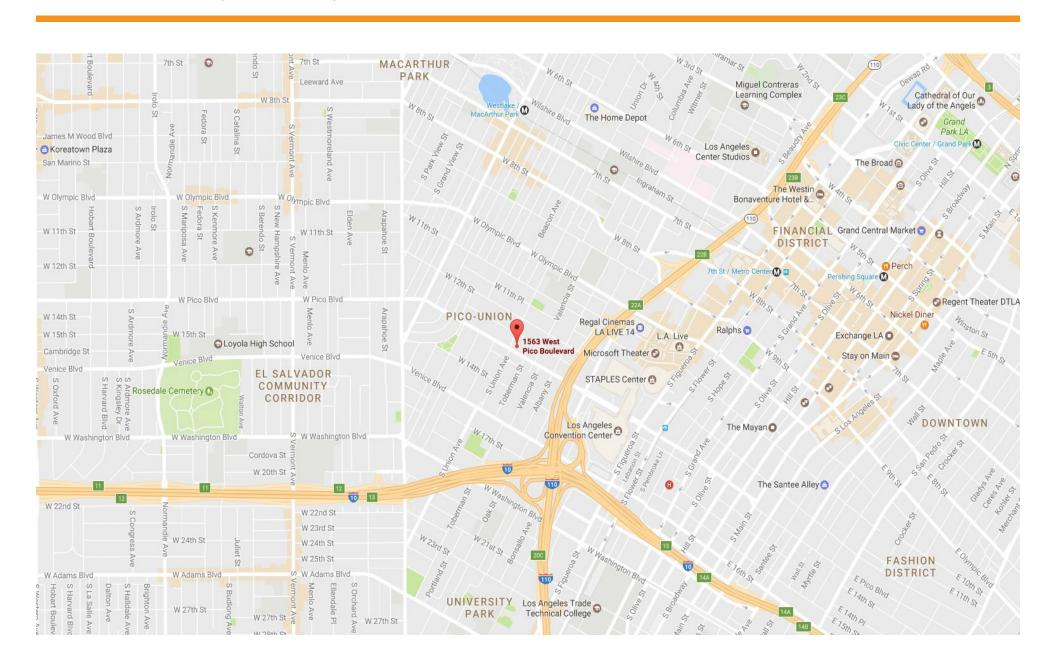
- Approximately 850 Sq Ft 2nd Generation Restaurant Space
- Very Busy Shopping Center
- Well Maintained Center
- Excellent Curb Appeal
- Ample Parking
- 46,000 Cars Per Day
- Former I A Pizza I oca I ocation

- Signalized Intersection
- Heavy Car & Foot Traffic
- Dense Population Demographics
- Population: 1 Mile Radius 81,000
- Household Income 1(mile) \$39,500
- Excellent Street Exposure
- Minutes to Staple Center

These materials are based on information and content provided by others, which we believe are accurate. No guarantee, warranty or representation is made by Commercial Asset Group, Inc. or its personnel. All interested parties must independently verify accuracy and completeness. As well, any projections, assumptions, opinion, or estimates are used for example only and do not represent the current or future performance of the identified property. Your tax, financial, legal and toxic substance advisors should conduct a careful investigation of the property and its suitability for your needs, including land use limitations. The property is subject to prior lease, sale, change in price, or withdrawal from the market without notice.

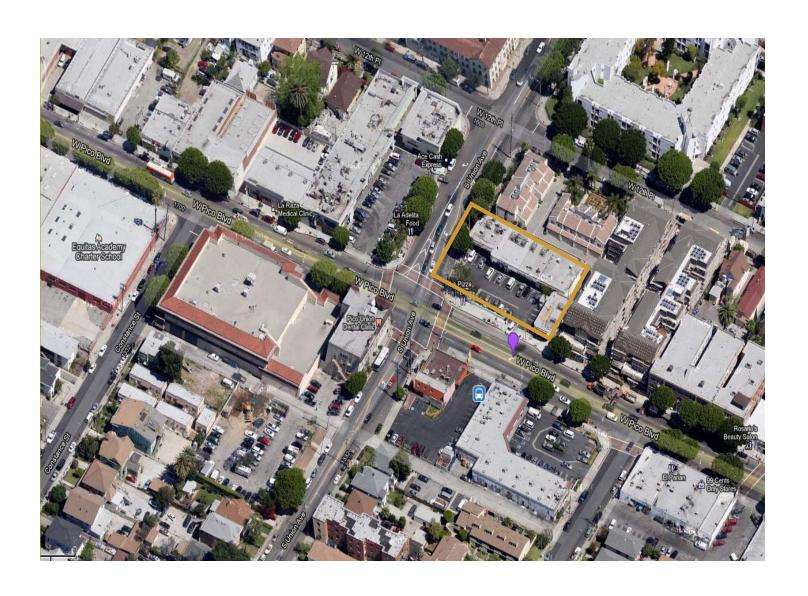


MAP





AERIAL



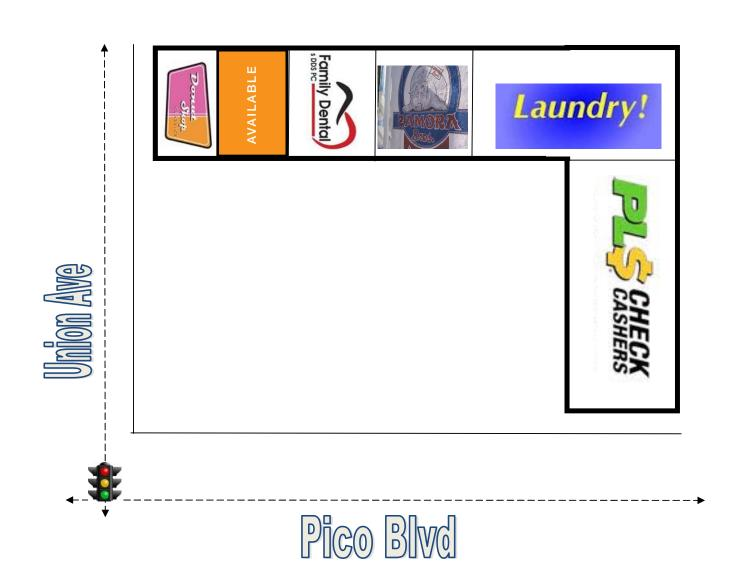


DEMOGRAPHICS

| | 1 mile(s) | 2 mile(s) | 3 mile(s) |
|---|-----------|-----------|-----------|
| Population: 2014B | | | |
| Total Population | 80,984 | 320,660 | 614,982 |
| Female Population | 47.04% | 47.33% | 47.72% |
| Male Population | 52.96% | 52.67% | 52.28% |
| Population Density | 25,774 | 25,514 | 21,747 |
| Population Median Age | 31.1 | 31.6 | 32.3 |
| Employed Civilian Population 16+ | 34,757 | 139,600 | 262,431 |
| % White Collar | 32.5% | 40.7% | 42.2% |
| % Blue Collar | 67.5% | 59.3% | 57.8% |
| Total Employees | 58,731 | 283,470 | 381,225 |
| Total Establishments* | 5,204 | 22,584 | 32,174 |
| Population Growth 2000-2010 | 2.90% | 2.40% | 0.59% |
| Population Growth 2014B-2019 | 3.02% | 2.53% | 1.81% |
| Income: 2014B | | | |
| Average Household Income | \$39,474 | \$40,167 | \$43,868 |
| Median Household Income | \$22,931 | \$23,953 | \$26,892 |
| Per Capita Income | \$14,332 | \$15,479 | \$15,875 |
| Avg Income Growth 2000-2010 | 39.24% | 36.92% | 36.83% |
| Avg Income Growth 2014B-2019 | 21.68% | 20.18% | 19.35% |
| Households: 2014B | | | |
| Households | 28,364 | 114,716 | 209,050 |
| Average Household Size | 2.79 | 2.62 | 2.77 |
| Hhld Growth 2000-2010 | 15.20% | 11.90% | 7.66% |
| Hhld Growth 2014B-2019 | 6.14% | 5.33% | 3.90% |
| Housing Units: 2014B | 012170 | 515570 | 313070 |
| Occupied Units | 28,364 | 114,716 | 209,050 |
| % Occupied Units | 94.03% | 94.94% | 95.64% |
| % Vacant Housing Units | 5.97% | 5.06% | 4.36% |
| Owner Occ Housing Growth 2000-2010 | 49.25% | 17.15% | 9.77% |
| Owner Occ Housing Growth 2000-2019 | 61.24% | 22.01% | 12.56% |
| Owner Occ Housing Growth 2014B-2019 | 9.07% | 4.67% | 2.61% |
| Occ Housing Growth 2000-2010 | 15.20% | 11.90% | 7.66% |
| Occ Housing Growth 2010-2019 | 12.02% | 11.11% | 9.22% |
| Occ Housing Growth 2014B-2019 | 6.14% | 5.33% | 3.90% |
| | 0.1170 | 5.5570 | 3.50 70 |
| Race and Ethnicity: 2014B | 1 220/ | 1.100/ | 1.070/ |
| % American Indian or Alaska Native Population | 1.33% | 1.18% | 1.07% |
| % Asian Population | 13.92% | 20.22% | 20.08% |
| % Black Population | 4.99% | 7.82% | 9.86% |
| % Hawaiian or Pacific Islander Population | 0.06% | 0.12% | 0.11% |
| % Multirace Population | 5.05% | 5.11% | 4.70% |
| % Other Race Population | 41.61% | 33.59% | 32.84% |
| % White Population | 33.05% | 31.96% | 31.33% |
| % Hispanic Population | 74.99% | 62.74% | 61.21% |
| % Non Hispanic Population | 25.01% | 37.26% | 38.79% |



SITE PLAN





For more information, please call.



1801 Century Park East, Suite 1420 Los Angeles, California 90067 Phone 310.275.8222 Fax 310.275.8223 www.cag-re.com License #01876070

Alex Shabani Senior Managing Director Phone: 310.272.7397 Email: alex@cag-re.com Lic: 01352902

These materials are based on information and content provided by others, which we believe are accurate. No guarantee, warranty or representation is made by Commercial Asset Group, Inc. or its personnel. All interested parties must independently verify accuracy and completeness. As well, any projections, assumptions, opinion, or estimates are used for example only and do not represent the current or future performance of the identified property. Your tax, financial, legal and toxic substance advisors should conduct a careful investigation of the property and its suitability for your needs, including land use limitations. The property is subject to prior lease, sale, change in price, or withdrawal from the market without notice.