Publix #1541 - Bay Pointe Plaza

5295 34th Street South St. Petersburg, FL 33711 Lat 27.720, Long -82.679

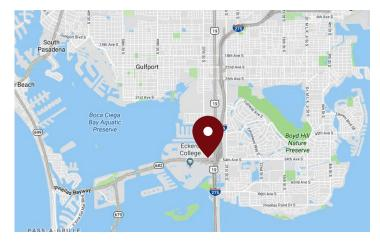
FOR LEASE



PROPERTY HIGHLIGHTS

- Publix Anchored Center
- Located in the High Traffic Intersection of 34th
- Street and 54th Avenue South
- Serves the Marina District
- Convenient to Interstate-275
- Less than One Mile Northeast of Eckerd College
- Ideal Visibility off of 34th Street
- Densely Populated Area Population over 68,900 Within a Three-Mile Radius
- Combined Traffic Counts: 45,500 VPD

1,600 SF AVAILABLE



DEMOGRAPHICS	1 Mile	3 Miles	5 Miles	
Total Population	11,338	70,212	161,261	
Daytime Population	12,057	62,273	169,234	
Total Households	4,603	29,505	72,847	
Avg. HH Income	\$83,395	\$70,219	\$74,759	
Data provided by Placer Labs Inc. (www.placer.ai) & Esri				

Sandra Woodworth

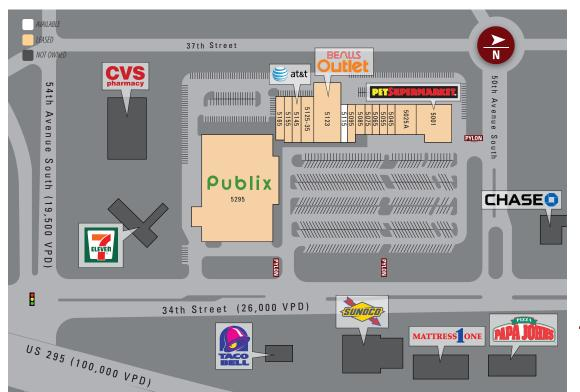
813.210.7509 | swoodworth@crossmanco.com 9950 Princess Palm Avenue, Suite 340, Tampa, FL

Licensed Real Estate Broker. No warranty expressed or implied has been made to the accuracy of the information provided herein, no liability assumed for error or omission.



Publix #1541 - Bay Pointe Plaza

5295 34th Street South St. Petersburg, FL 33711 Lat 27.720, Long -82.679



SITE PLAN

Suite	Tenant	Size
5295	Publix	53,785
5001	Pet Supermarket	8,619
5025A	Portofino Ristorante	2,800
5045	GNC	1,400
5055	China Wok	1,400
5065	Sun Country Cleaners	1,400
5075	Hair Cuttery	1,400
5085	Japanese Hibachi and Sushi	1,600
5095	Sally Beauty	1,600
5115	AVAILABLE	1,600
5123	Bealls Outlet	10,356
5125-35	Tosti's Spirits and Fine Wines	4,000
5145	AT&T	2,000
5155	The Nail Shop	1,800
5165	CORA Rehabilitation Clinic	2,000

TOTAL 95,760



Sandra Woodworth

813.210.7509 | **swoodworth@crossmanco.com** 9950 Princess Palm Avenue, Suite 340, Tampa, FL

Licensed Real Estate Broker. No warranty expressed or implied has been made to the accuracy of the information provided herein, no liability assumed for error or omission.

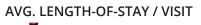


Publix #1541 - Bay Pointe Plaza

5295 34th Street South St. Petersburg, FL 33711 Lat 27.720, Long -82.679

FOOT TRAFFIC OVERVIEW





47 MIN

Data provided by Placer Labs Inc. (www.placer.ai) Oct 1, 2019 - Sept 30, 2020

EST. # OF VISITS ANNUALLY 1.26M

TOP 3 DAYS Saturday Sunday Friday

OF VISITS 213,989 197,628 183.861

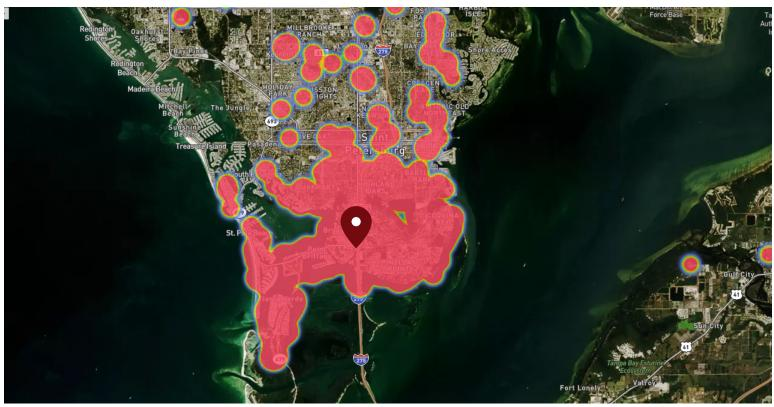
AVG. VISITS / CUSTOMER





OF VISITS 225,963 216,461 214.236

SITE VISIT DENSITY



Red, orange, and yellow colors represent the location of 60% of site visitors

Data provided by Placer Labs Inc. (www.placer.ai)

Sandra Woodworth

813.210.7509 | swoodworth@crossmanco.com 9950 Princess Palm Avenue, Suite 340, Tampa, FL

Licensed Real Estate Broker. No warranty expressed or implied has been made to the accuracy of the information provided herein, no liability assumed for error or omission.

