



LEASE RATE: \$1,500/MONTH + TAXES & INSURANCE | 2,300 SF BUILDING

DEMOGRAPHICS

	1 mile	3 miles	5 miles
Estimated Population	19,464	73,247	182,022
Ava Household Income	\$33 904	\$39 750	\$52 286

- Great location on busy intersection
- Recently remodeled commercial building
- 6' x 36' walk in cooler
- Off street parking
- Close to Sheffield Family Life Center

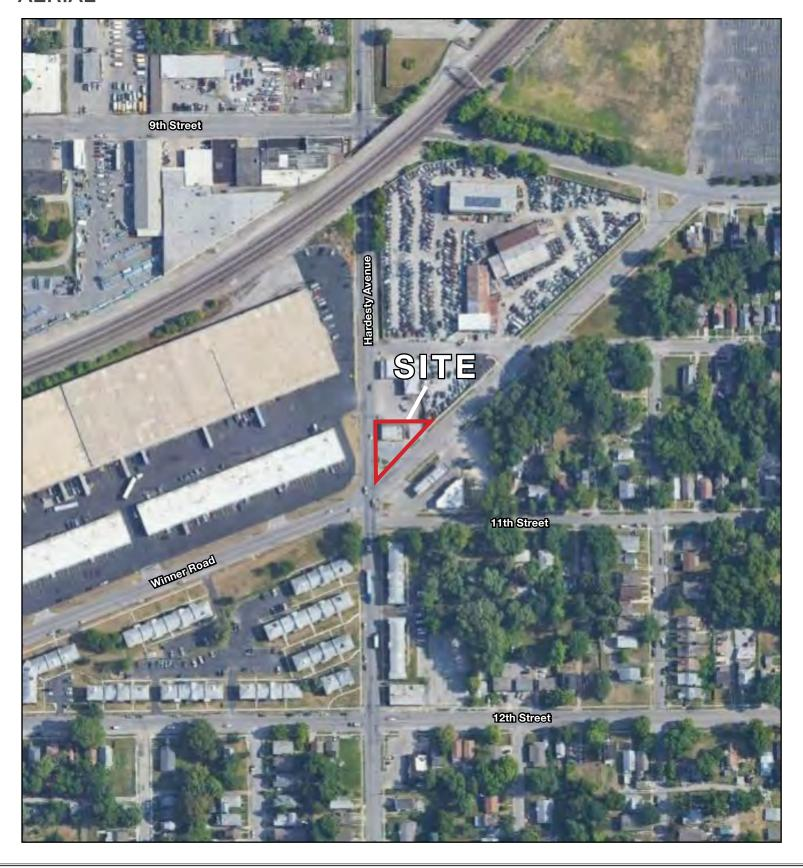


For More Information Contact: Exclusive Agent BOB JAEKEL | 816.412.7303 | bjaekel@blockandco.com





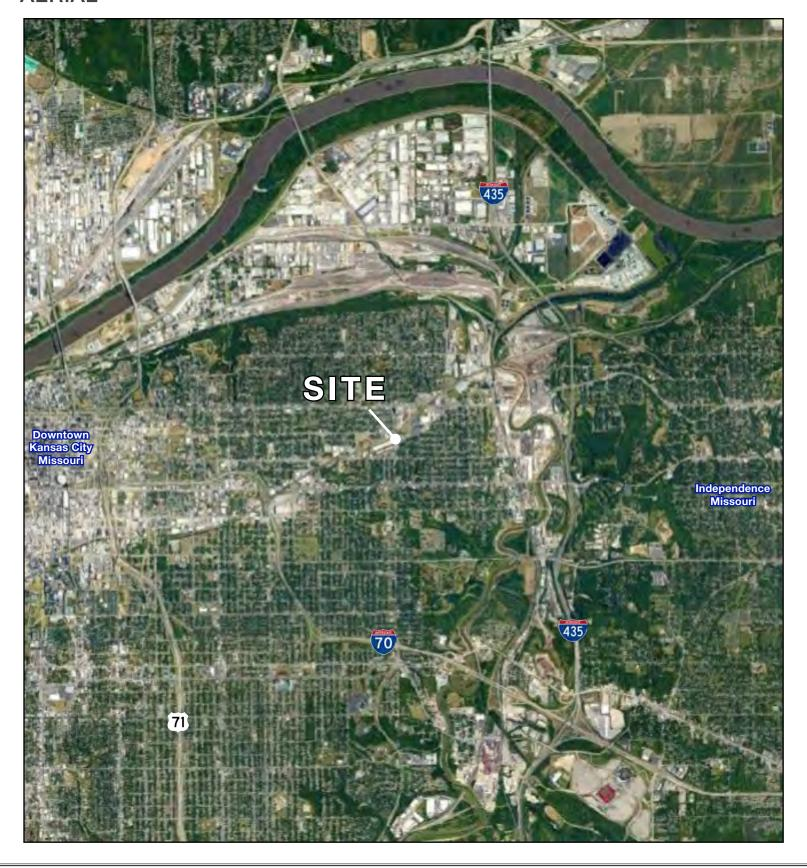
AERIAL







AERIAL

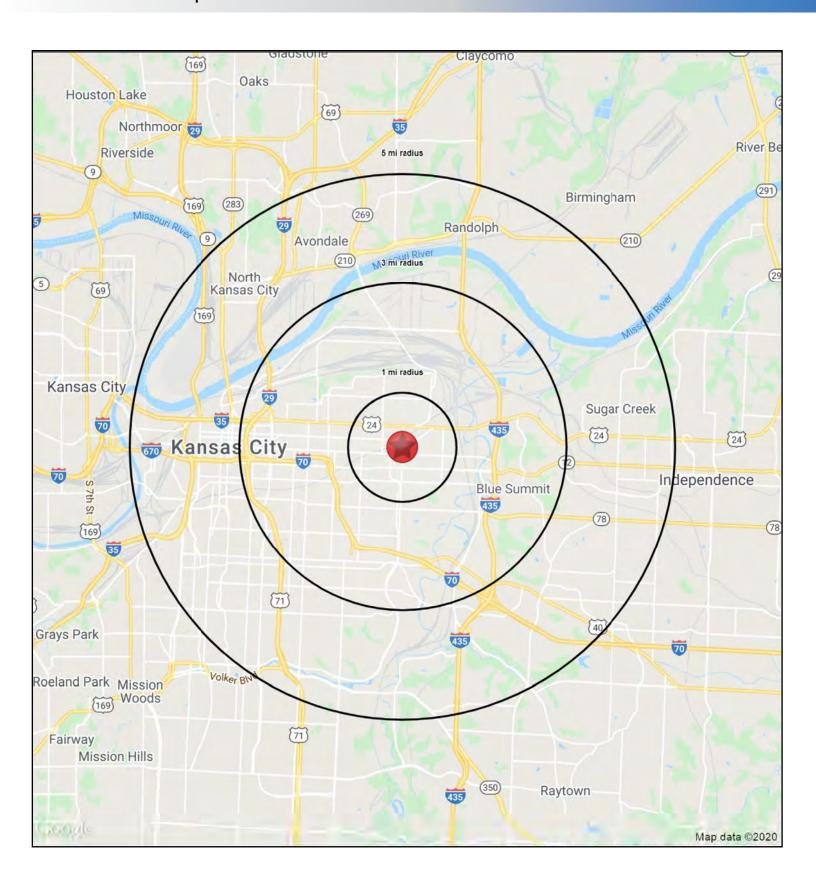
















5402 Winner Road 1 mi radius 3 mi radius 5 mi radius Kansas City, MO 64127 2020 Estimated Population 19,494 73,247 182,022 2025 Projected Population 21,324 80,524 194,148 POPULATION 2010 Census Population 18,903 69,836 167,781 2000 Census Population 19,945 78,019 182,811 2.0% 1.3% 1.9% Projected Annual Growth 2020 to 2025 -0.3% -0.1% Historical Annual Growth 2000 to 2020 2020 Median Age 29.4 32.7 34.8 28,170 82,658 2020 Estimated Households 6,729 HOUSEHOLDS 2025 Projected Households 7,246 30,469 85,872 2010 Census Households 6,202 25,409 70,768 2000 Census Households 7,094 29,035 75,968 1.5% 1.6% 0.8% Projected Annual Growth 2020 to 2025 -0.3% -0.1% 0.4% Historical Annual Growth 2000 to 2020 41.6% 34.4% 47.0% 2020 Estimated White 16.8% 38.4% 35.0% 2020 Estimated Black or African American RACE AND ETHNICITY 2.9% 5.9% 4.1% 2020 Estimated Asian or Pacific Islander 0.7% 1.0% 0.8% 2020 Estimated American Indian or Native Alaskan 34.7% 22.4% 14.3% 2020 Estimated Other Races 50.8% 31.4% 19.2% 2020 Estimated Hispanic **INCOME** 2020 Estimated Average Household Income \$33,904 \$39,750 \$52,286 2020 Estimated Median Household Income \$29,001 \$30,488 \$40,855 2020 Estimated Per Capita Income \$11,746 \$15,456 \$23,988 15.9% 10.9% 6.1% 2020 Estimated Elementary (Grade Level 0 to 8) 15.7% 14.2% 11.1% 2020 Estimated Some High School (Grade Level 9 to 11) (AGE 25+) 31.9% 33.0% 31.1% 2020 Estimated High School Graduate 19.3% 21.8% 21.9% 2020 Estimated Some College 6.3% 5.1% 6.7% 2020 Estimated Associates Degree Only 7.9% 8.9% 14.3% 2020 Estimated Bachelors Degree Only 4.2% 4.8% 8.8% 2020 Estimated Graduate Degree 2020 Estimated Total Businesses 347 2,178 10,775 BUSINESS 2020 Estimated Total Employees 40,011 208,211 4,088 2020 Estimated Employee Population per Business 11.8 18.4 19.3 2020 Estimated Residential Population per Business 56.1 33.6 16.9

