







Amenities

Floor to ceiling glass & views to the Pacific Ocean.

Collaborative volume of the 25' ceiling spaces unavailable in any other building downtown. Tower 180 possesses the highest glazing to floor ratio of any tower downtown making it exceptional for corporate executive offices.

Amenities

An integrated destination custom built for the modern work lifestyle.

Explore all that Tower 180° has to offer.





Amenities

Outdoor workspaces, lunches & evening cocktails.

An unprecedented 20,000 SF rooftop patio sets a new standard for downtown worklife.





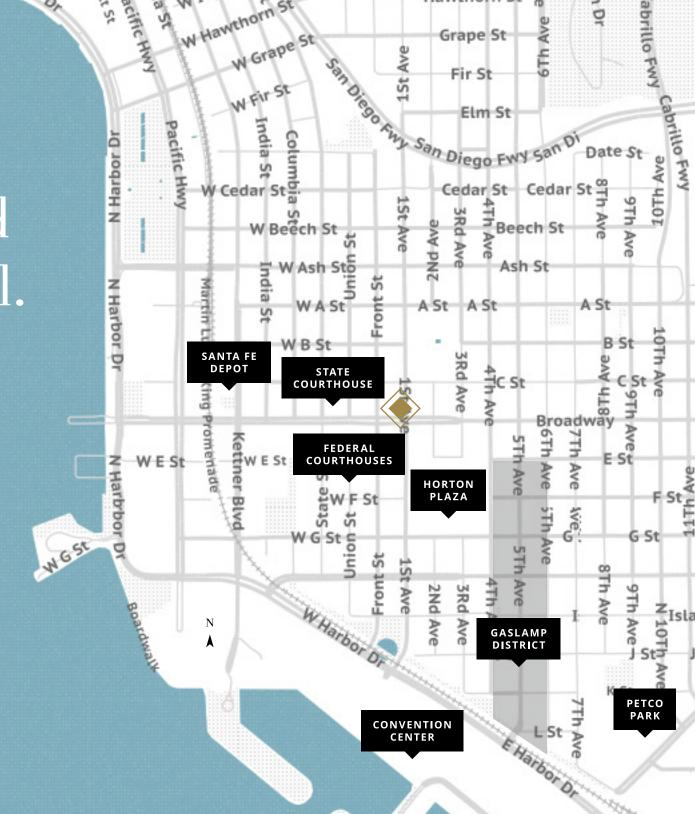


EXPLORE DOWNTOWN SAN DIEGO

Location matters and ours is ideal. Dining, retail, hotels and the gaslamp on one side. The courthouses, train station, and the bay on the other. You'll have walkable access to all downtown has to offer, as well as quick access to major cross streets and a five minute trip to the airport.

Locati

Location matters and ours is ideal.



Location

Dining, retail, hotels and the gaslamp on one side. The courthouse, train station and the bay on the other. You'll have walkable access to all downtown has to offer, as well as quick access to major cross streets and a five minute trip to the airport.

30+

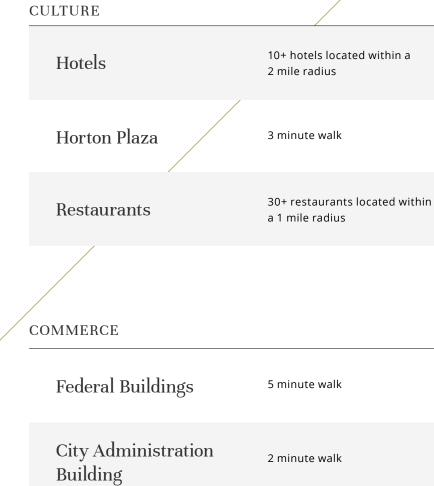
<0.1mi

Restaurants & Bars

Trolley Line

20 +

Gyms & Fitness Centers



4 minute walk

4 minute walk

Courthouses

City Services





39

years old is the median age

40%

Have Bachelor's Degree or higher

\$74k

Average annual income

\$415k

is the median housing value

22%

of residents have no vehicle

40%

Young professionals + millennials ages 18 to 34

+97%

Population increase since the year 2000

2nd

to Carmel Valley in workforce demographics

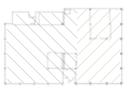


Floorplans

Three spacious floorplans to choose from.

Lease offerings from 10,000 SF to 300,000 SF





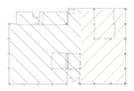
Second Floor

17,307 SF



Floors 3,4,5,6

~ 24,600 SF



Seventh Floor

25,261 SF



Tower (Floors 9-24)

~ 9,950 SF



Tower (Floor 25)

9,647 SF



Annex

12,424 SF







