

LEASE RATE \$6.50 PSF/MONTH + NNN NNN = APPROX \$0.15 PSF/MONTH

> SPACE SIZE APPROX. 2,650 SF

AVAILABLE 4TH QUARTER 2019

KEY MONEY NEGOTIABLE

PLEASE DO NOT DISTURB EXISTING TENANT

. LOCATED AT THE 50 YARD LINE ON ONE OF THE TRENDIEST STREETS FOR RESTAURANTS IN LOS ANGELES


. FULLY BUILT OUT RESTAURANT SPACE LOCATED DIRECTLY NEXT DOOR TO ANIMAL AND ACROSS FROM JON AND VINNY'S


. UNIQUE ARCHITECTURE

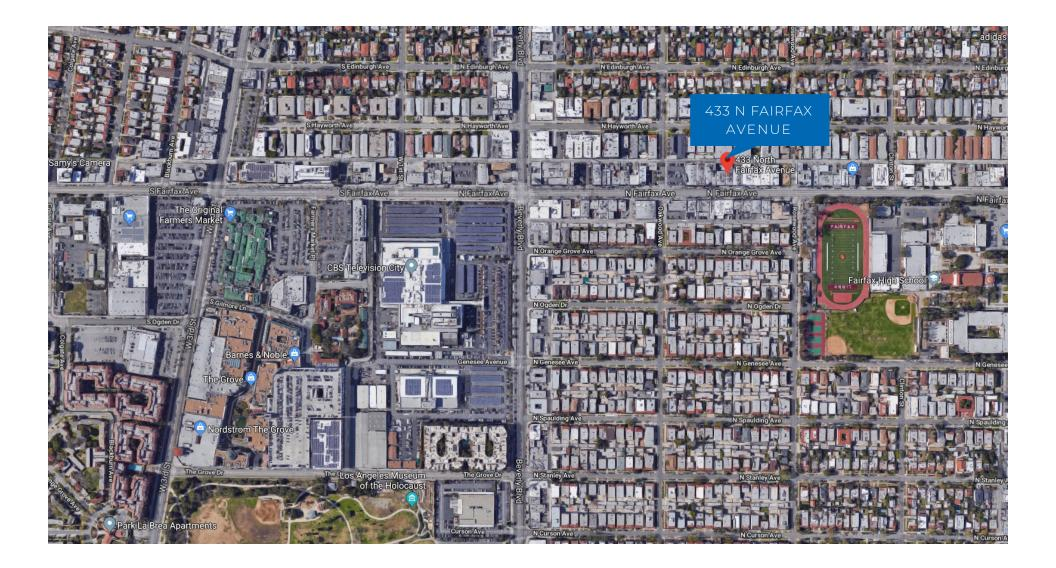
. FIRST TIME ON THE MARKET IN OVER 50 YEARS

. EXTREMELY HIGH CEILINGS

. LANDORD IS CURRENTLY IN THE PROCESS OF OBTAINING CUP FOR BEER AND WINE







AREA MAP




AREA MAP













DEMOGRAPHICS

TOTAL POPULATION 2018 1 MILE: 47,838 3 MILE: 368,537 5 MILE: 961,386

MEDIAN HOUSEHOLD INCOME 1 MILE: \$76,433 3 MILE: \$68,136 5 MILE: \$55,491

MEDIAN AGE 1 MILE: 39.80 3 MILE: 39.70 5 MILE: 38.60

walk score 95 TRANSIT SCORE

57



DAVID ASCHKENASY

EXECUTIVE VICE PRESIDENT P 310.272.7381 E DAVIDA@CAG-RE.COM LIC. 01714442

JEREMY WINTNER

DIRECTOR P 310.272.7390 E JEREMY@CAG-RE.COM LIC. 02062054

COMMERCIAL ASSET GROUP

1801 CENTURY PARK EAST, STE 1550 LOS ANGELES, CA 90067 P 310.275.8222 F 818.385.1470 WWW.CAG-RE.COM LIC.01876070