# **FOR LEASE**

JOIN NATIONAL CO-TENANTS IN PRIME WESTCHESTER LOCATION! 8820 S. SEPULVEDA BLVD | LOS ANGELES, CA 90045



#### **BRETT MERO**

CA REAL ESTATE LIC #01190225 818.380.9966 x323 BRETT@CBM1.COM


#### **ZAC RYBURN**

CA REAL ESTATE LIC #02009969 818.380.9966 X331 ZAC@CBM1.COM 17030 ventura blvd #200 | encino, ca 91316 CBM1.COM CENTERS BUSINESS MANAGEMENT



# JOIN NATIONAL CO-TENANTS IN PRIME WESTCHESTER LOCATION! 8820 S. SEPULVEDA BLVD | LOS ANGELES, CA 90045





### **FEATURES + AMENITIES**

- 4,000 SF SPACE AVAILABLE
- PERFECT FOR OFFICE OR
  FINANCIAL INSTITUTION
- GREAT VISIBILITY ALONG HIGH
  TRAFFIC INTERSECTION
- AMPLE PARKING
- NATIONAL CO-TENANTS INCLUDE
  STARBUCKS, BED BATH &
  BEYOND,OFFICE DEPOT AND
  WELLS FARGO

#### EXCLUSIVELY REPRESENTED BY

**BRETT MERO** CA REAL ESTATE LIC # 01190225 818.380.9966 x323 BRETT@CBM1.COM

ZAC RYBURN CA REAL ESTATE LIC #02009969 818.380.9966 X331 ZAC@CBM1.COM

CBM makes no warranties or guarantees as to the accuracy of the information provided herein, it has been obtained from sources considered credible, however, it has not been verified. The information contained herein is subject to errors and omissions and is subject to change without notice. Any and all projections, opinions, assumptions, and/or estimates provided are for the purposes of example and may not represent actual performance of this property. CBM is performing acts that require a real estate license. CA Real Estate Brokers Lic # 0098269


# NEIGHBORING RETAILERS BED BATH &



DEMOGRAPHICS SNAPSHOT	1-MILE	3-MILE	5-MILE
POPULATION	14,271	212,557	611,308
AVG HH INCOME	\$118,513	\$95,730	\$95,057



### SITE PLAN 8820 S. SEPULVEDA BLVD | LOS ANGELES, CA 90045



#### BRETT MERO X323 | BRETT@CBM1.COM ZAC RYBURN X331 | ZAC@CBM1.COM



### ADDITONAL PHOTOS


8820 S. SEPULVEDA BLVD | LOS ANGELES, CA 90045



BRETT MERO X323 | BRETT@CBM1.COM ZAC RYBURN X331 | ZAC@CBM1.COM



## AERIAL PHOTOS 8820 S. SEPULVEDA BLVD | LOS ANGELES, CA 90045



BRETT MERO X323 | BRETT@CBM1.COM ZAC RYBURN X331 | ZAC@CBM1.COM

17030 VENTURA BLVD #200 | ENCINO, CA 91316



### AERIAL OVERVIEW 8820 S. SEPULVEDA BLVD | LOS ANGELES, CA 90045



### BRETT MERO X323 | BRETT@CBM1.COM ZAC RYBURN X331 | ZAC@CBM1.COM

17030 VENTURA BLVD #200 | ENCINO, CA 91316



CENTERS

BUSINESS MANAGEMENT

# DEMOGRAPHICS

8820 S. SEPULVEDA BLVD | LOS ANGELES, CA 90045

	1 mile(s)	3 mile(s)	5 mile(s)
Population: 20178			
Careful and a second	14.77	212 557	C11 709
Total Population	14,271	212,557	611,308
Female Population	51,83%	51.74%	51.80%
Male Population	48.17%	48.26%	48.20%
Population Density	4,542	7,517	7,782
Population Median Age	41,4	36.4	37.0
Employed Civilian Population 16+	8,203	110,373	309,990
% White Collar	79.9%	66.2%	66.7%
% Blue Collar	20.1%	33.8%	33.3%
Total Q4 2017 Employees	18,483	171,582	329,972
Total Q4 2017 Establishments*	1,432	11,913	28,780
Population Growth 2000-2010	-2.90%	1.95%	1.00%
Population Growth 2017B-2022	-1.37%	1.32%	0.63%
Income: 2017B	4144.10		See 9
Average Household Income	\$118,513	\$95,730	\$95,057
Median Household Income	\$89,295	\$65,013	\$61,781
Per Capita Income	\$47,990	\$36,972	\$37,815
Avg Income Growth 2000-2010	55.94%	39.11%	39.17%
Avg Income Growth 2017B-2022	12.39%	14.37%	14.45%
Households: 2017B			
Households	5,821	81,378	241,920
Average Household Size	2.45	2,54	2.49
Hhld Growth 2000-2010	-4.40%	3.86%	1.72%
A MARKET REPORT OF A CONTRACT OF A CONTRACT OF	- A. 7 1. K.	1 60110	CO ACCE DV
Hhld Growth 2017B-2022	-1.02%	3.10%	2.07%
Housing Units: 2017B			
Occupied Units	5,821	81,378	241,920
% Occupied Units	98.80%	97.97%	97.02%
% Vacant Housing Units	1.20%	2.03%	2.98%
Owner Occ Housing Growth 2000-2010	4.38%	3.48%	2.47%
Owner Occ Housing Growth 2000-2022	6.45%	9.76%	7.22%
Owner Occ Housing Growth 20178-2022	-0.09%	2.72%	1.84%
Occ Housing Growth 2000-2010	-4.40%	3.86%	1.72%
Occ Housing Growth 2010-2022	3.75%	10.04%	0.2270
Oce Housing Growth 2017B-2022	-1.02%	3.10%	2.07%
Race and Ethnicity: 2017B			
% American Indian or Alaska Native Population	0.43%	0.59%	0.59%
% Asian Population	12.23%	8,63%	8.54%
% Black Population	9.77%	20.25%	24.15%
% Hawaiian or Pacific Islander Population	0.47%	0.39%	0.41%
% Multirace Population	6.75%	5.84%	5.40%
% Other Race Population	7.21%	19.04%	17.68%
% White Population	63.15%	45.27%	43.23%
% Hispanic Population	22.30%	39.76%	36.35%
C2 - C2 C2 - X3 C2 C- C2 C+ CARCENCERCER			
% Non Hispanic Population	77.02%	60.40%	63.91%

17030 VENTURA BLVD #200 | ENCINO, CA 91316