

For Lease

Office Space in the Westown Parkway Corridor

- Westridge I is a three-story office building offering 67,275 SF
- Trademark visibility and signage
- Easy access to major transportation arteries, such as University Ave and I-235
- Efficient floor plan options
- Fiber connectivity
- Ample parking available
- Generous green space that houses a public art display
- Close proximity to retail shops and restaurants

3001 Westown Parkway, West Des Moines, IA

Justin Lossner, CCIM

Senior Vice President
Jones Lang LaSalle Brokerage, Inc.
+1 515 371 0846
justin.lossner@am.jll.com

Marcus R. Pitts, CCIM, SIOR

Executive Vice President Jones Lang LaSalle Brokerage +1 515 556 4727 marcus.pitts@am.jll.com

jll.com/des-moines

Premises


- Located in Westridge Office park
- Up to 67,275 rentable square feet available
- 22,450 SF floor plate
- Ample green space

Terms

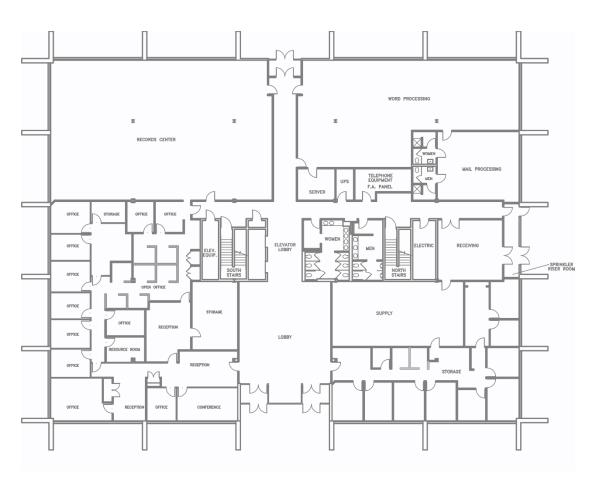
- \$10.50 PSF NNN
- Operating expenses available upon request
- Tenant improvement allowance available with long term commitment

Amenities

- Access to park conference center
- Onsite fitness center
- Outdoor seating
- Food truck and park programming

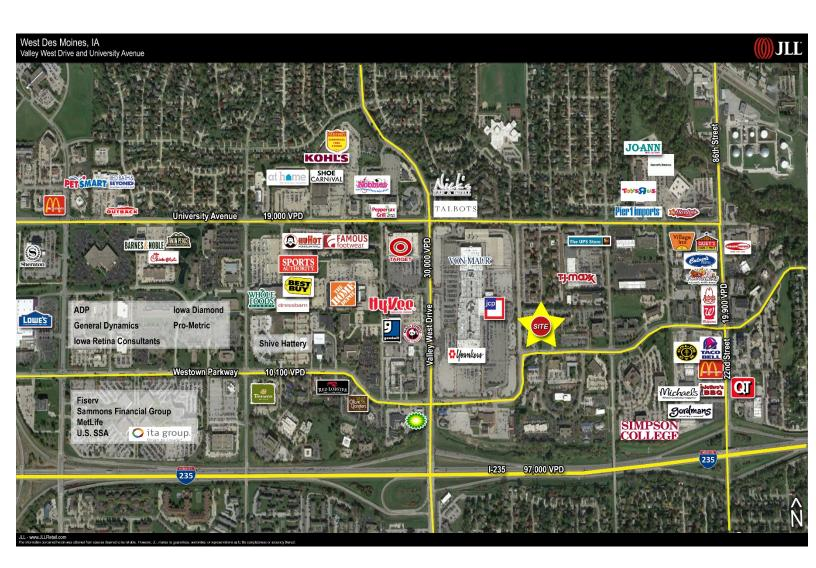


Floor Plans



First Floor





Traffic Count

Valley West Drive 30,000 VPD
 University Ave 19,000 VPD
 Westown Parkway 10,100 VPD
 22nd/86th Street 19,000 VPD
 I-235 97,000 VPD





