FOR LEASE



COMMERCIAL REAL ESTATE SERVICES PASADENA

PALMDALE PROFESSIONAL MEDICAL OFFICE BUILDING IN PALMDALE



1037 E. Palmdale Blvd. Palmdale, CA 93550

CONTACT



CHRIS JOHNSON chris.johnson@lee-associates.com 626.240.2786 License ID 01934154



MATTHEW RODRIGUEZ mrodriguez@lee-associates.com 626.240.2776 License ID 02038774

All information furnished regarding property for sale, rental or financing is from sources deemed reliable, but no warranty or representation is made to the accuracy thereof and same is submitted to errors, omissions, change of price, rental or other conditions prior to sale, lease or financing or withdrawal without notice. No liability of any kind is to be imposed on the broker herein.

Lee & Associates-Pasadena | 155 N. Lake Avenue, Suite 430 | Pasadena, CA 91101 | #02059558 | lee-pasadena.com



LEASE AVAILABILITY

MONTHLY RENTAL RATE	\$1.00 PSF + \$0.81 NNN	
SUITE	SQ. FT.	
101	2,707	
102	1,065	
103	1,158	
202	1,862	
204/205	2,832	

PROPERTY INFORMATION

+ Building Size:	±13,752 SF
+ Land Size:	±31,522 SF
+ Year Built:	1987
+ Parking Ratio:	3/1,000
+ Parcel Number:	3015-005-041,042
+ Zoning:	C3

PROPERTY HIGHLIGHTS

- + Located in the Heart of Palmdale by Palmdale Commuter Rail
- + Nearby Restaurants, Entertainment, Shopping
- + Convenient Access to 14, 122 and 138 Highways
- + Entire First Floor Available
- + Versatile Office/Medical Layouts
- + Abundant Surface Lot Parking
- + Near Palmdale Regional Medical Center


lee-pasadena.com

CHRIS JOHNSON chris.johnson@lee-associates.com 626.240.2786

MATTHEW RODRIGUEZ

mrodriguez@lee-associates.com 626.240.2776





lee-pasadena.com

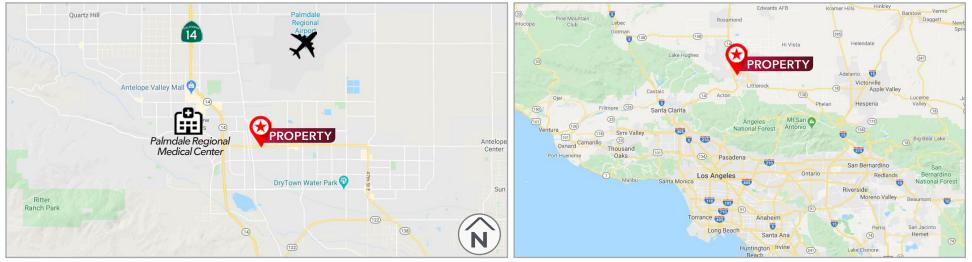
CHRIS JOHNSON chris.johnson@lee-associates.com 626.240.2786 MATTHEW RODRIGUEZ mrodriguez@lee-associates.com 626.240.2776



AMENITIES LOCATION



LOCATION MAP



lee-pasadena.com

CHRIS JOHNSON

chris.johnson@lee-associates.com 626.240.2786

MATTHEW RODRIGUEZ

mrodriguez@lee-associates.com 626.240.2776



PROPERTY PHOTOS




lee-pasadena.com

CHRIS JOHNSON chris.johnson@lee-associates.com 626.240.2786

MATTHEW RODRIGUEZ mrodriguez@lee-associates.com 626.240.2776



DEMOGRAPHICS



2019 Total Population

1 Mile	3 Miles	5 Miles
22,210	88,891	142,143

2019 Total Households

	1 Mile	3 Miles	5 Miles
Ť ŧŤ	6,129	25,927	40,280

2019 Average Household Income 1 Mile 3 Miles 5 Miles \$34,925 \$56,370 \$65,732

Daily Traffic Counts

Street	X Street	Count
Palmdale Blvd.	10th Pl E	18,655
Palmdale Blvd.	9th St E	20,568

Source: CoStar

lee-pasadena.com

CHRIS JOHNSON chris.johnson@lee-associates.com

626.240.2786

MATTHEW RODRIGUEZ

mrodriguez@lee-associates.com 626.240.2776

