



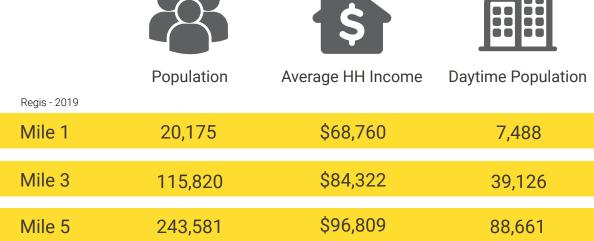
FRED MEYER PAD BUILDING is a 0.96 acre parcel in front of the busy Fred Meyer along Evergeen Way (Hwy 99). The building consists of 15,330 SF and is currently demised for four tenants. However, the Landlord is willing to demise the space to 1,200 SF for qualified tenants. Centrally located in Everett's main retail core, this location also is minutes from Boeing Field, Paine Field, and Interstate 5. National restaurants Panda Express and Burger King are coming soon across Evergreen Way, reflecting the strong and growing consumer demand in the area.

8630 EVERGREEN WAY:

\$21-\$26 PSF 4,178 SF PLUS NNN

- Space Can be Demised to 1,200 SF
- Located on Fred Meyer Outparcel
- Excellent Visibility & Access from Evergreen Way
- Join: Comfy Furniture, K.N. Barber, & Yummy Deli



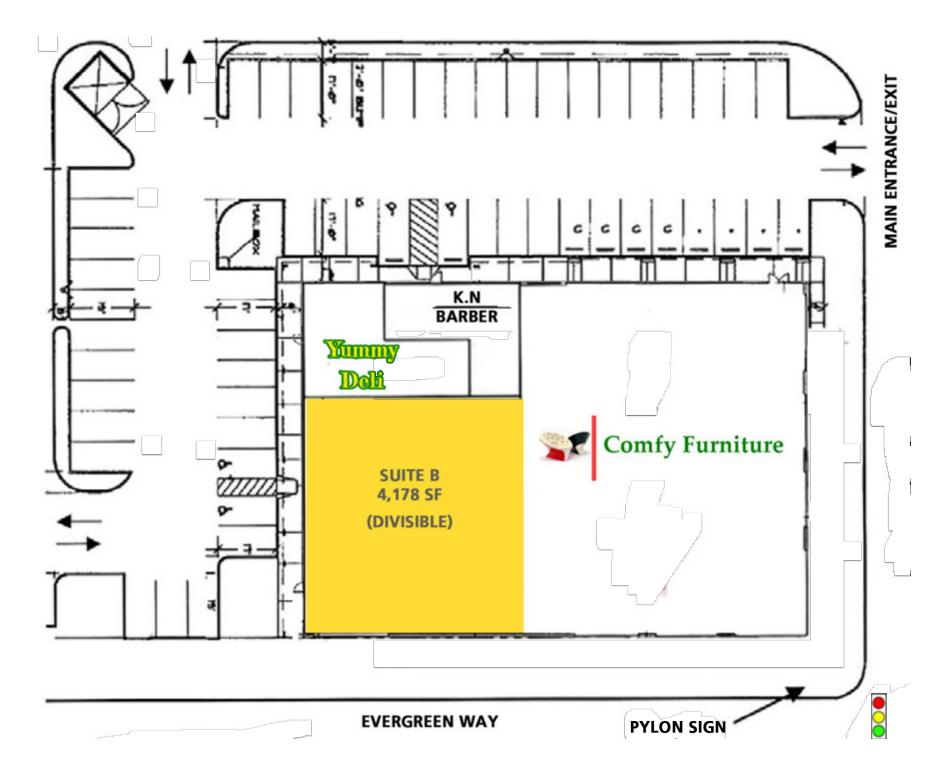




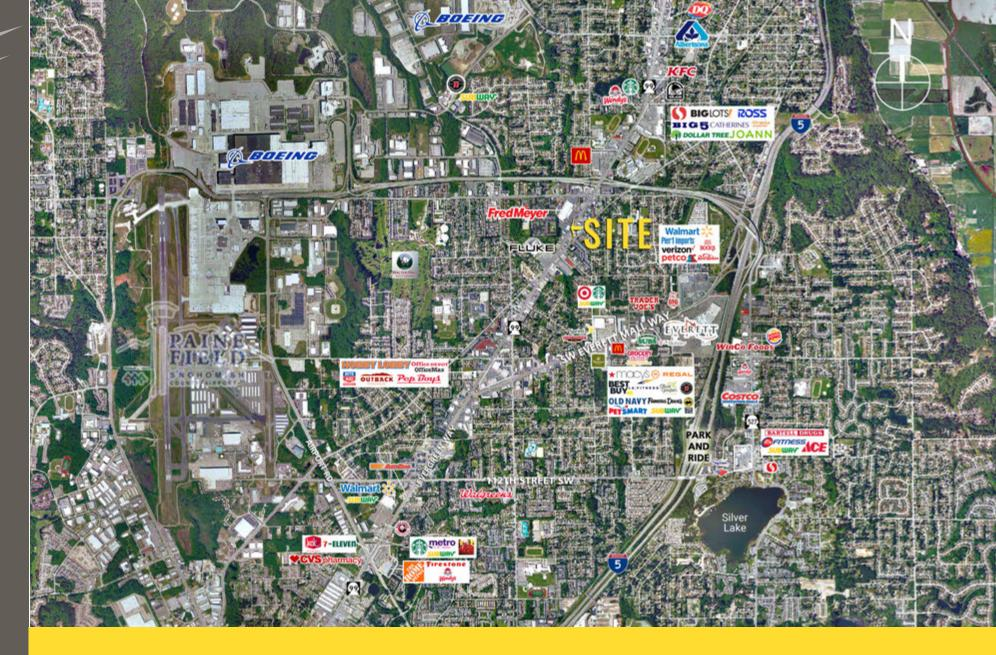




SITE PLAN









Located Near Boeing & Paine Field



Located on Hwy 99 & Minutes from SR 525 & I-5



35,206 ADT Evergreen Way



Paine Field 22 Flights Daily





