

ALL BOOM

1801 Century Park East, Suite 1550 Los Angeles, California 90067 P 310.275.8222 F 310.275.8223 www.cag-re.com License #01876070

SPEED LIMIT

40

8414

Name

Alex Shabani Senior Managing Director Phone: 310.272.7397 Email: alex@cag-re.com Lic: 01352902







AT INTERSECTION OF FIRESTONE BLVD & WOODRUFF AVE

9422 FIRESTONE BOULEVARD, DOWNEY, CA 90241

Highlights

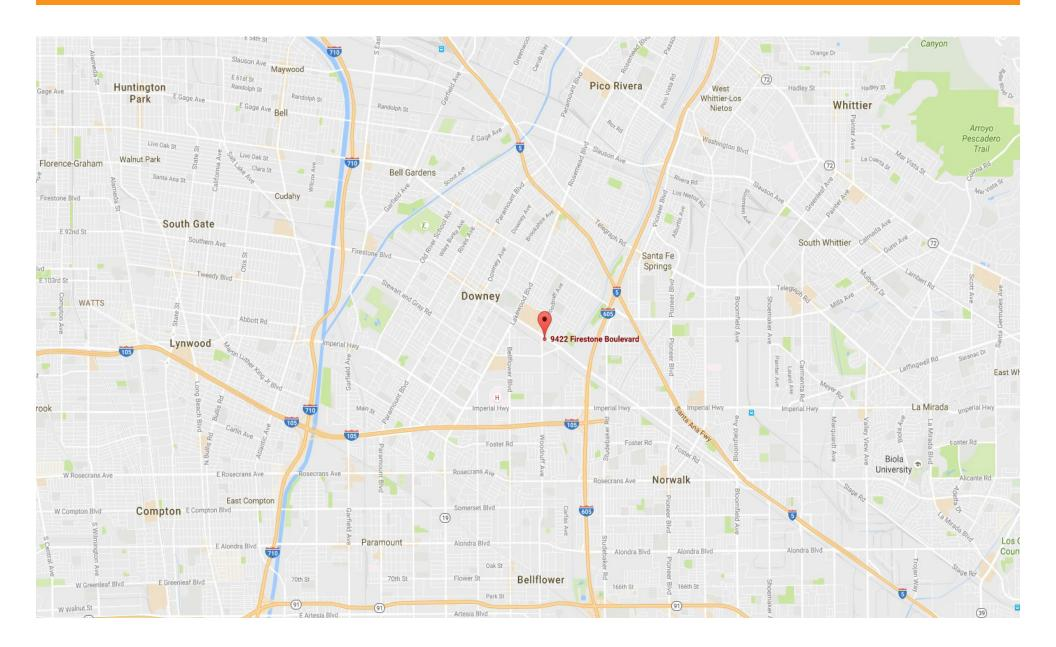
- Approx 1,500 SF End-Cap Space Available in a Busy Center
- Shopping Center Co-Tenants Include One Main Financial & T-Mobile
- Ideal for Check Cashing, Takeout Food Use, Tax & Insurance, Real Estate Office
- Situated Adjacent to Major Retailers: Macy's, JC Penny & Sears

- Excellent Curb Appeal
- Ample Parking
- Heavy Car Traffic 48,000
- Central Location/Easily Accessible
- Major Shopping/Trade Area
- Dense Hispanic Demographics

These materials are based on information and content provided by others, which we believe are accurate. No guarantee, warranty or representation is made by Commercial Asset Group, Inc. or its personnel. All interested parties must independently verify accuracy and completeness. As well, any projections, assumptions, opinion, or estimates are used for example only and do not represent the current or future performance of the identified property. Your tax, financial, legal and toxic substance advisors should conduct a careful investigation of the property and its suitability for your needs, including land use limitations. The property is subject to prior lease, sale, change in price, or withdrawal from the market without notice.




MAP





AERIAL



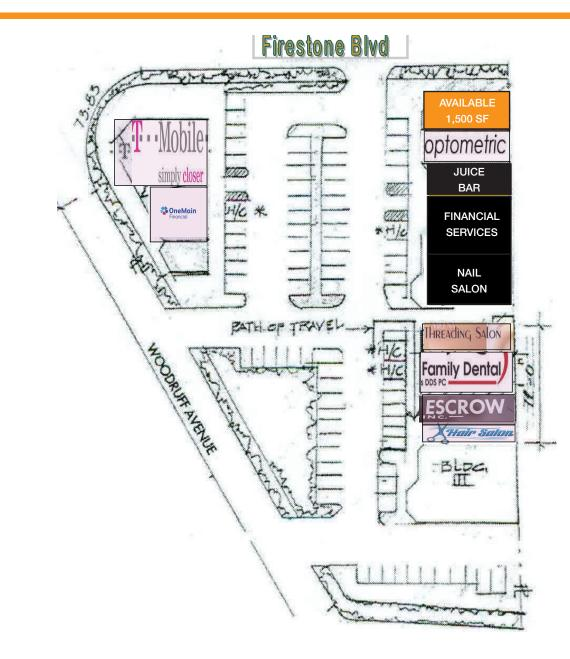


DEMOGRAPHICS

	1 mile(s)	3 mile(s)	5 mile(s)
Population: 2015B			
Total Population	24,660	265,506	716,650
Female Population	51.08%	51.19%	50.80%
Male Population	48.92%	48.81%	49.20%
Population Density	7,848	9,389	9,124
Population Median Age	32.2	33.8	32.4
Employed Civilian Population 16+	10,356	113,417	290,697
% White Collar	56.5%	55.6%	50.3%
% Blue Collar	43.5%	44.4%	49.7%
Total Employees	11,663	79,867	224,437
Total Establishments*	1,011	7,145	19,923
Population Growth 2000-2010	4.19%	1.94%	1.08%
Population Growth 2015B-2020	0.91%	0.72%	0.82%
Income: 2015B			
Average Household Income	\$76,892	\$73,736	\$68,275
Median Household Income	\$58,338	\$58,957	\$53,790
Per Capita Income	\$23,692	\$21,443	\$18,648
Avg Income Growth 2000-2010	40.17%	33.89%	32.91%
Avg Income Growth 2015B-2020	16.53%	15.77%	15.96%
Households: 2015B			
Households	7,592	76,585	193,987
Average Household Size	3.24	3.42	3.63
Hhld Growth 2000-2010	1.41%	-0.35%	0.87%
Hhld Growth 2015B-2020	1.21%	0.85%	0.96%
Housing Units: 2015B			
Occupied Units	7,592	76,585	193,987
% Occupied Units	97.90%	98.27%	98.44%
% Vacant Housing Units	2.10%	1.73%	1.56%
Owner Occ Housing Growth 2000-2010	-1.70%	-2.01%	-0.92%
Owner Occ Housing Growth 2000-2020	3.70%	0.74%	0.54%
Owner Occ Housing Growth 2015B-2020	1.93%	0.62%	0.58%
Occ Housing Growth 2000-2010	1.41%	-0.35%	0.87%
Occ Housing Growth 2010-2020	4.50%	4.74%	4.24%
Occ Housing Growth 2015B-2020	1.21%	0.85%	0.96%
Race and Ethnicity: 2015B			
% American Indian or Alaska Native Population	0.87%	0.97%	1.02%
% Asian Population	7.51%	7.91%	7.50%
% Black Population	4.54%	4.78%	5.41%
% Hawaiian or Pacific Islander Population	0.28%	0.29%	0.40%
% Multirace Population	3.82%	4.17%	4.13%
% Other Race Population	28.13%	29.33%	32.42%
% White Population	54.85%	52.54%	49.13%
% Hispanic Population	73.42%	73.33%	76.05%
% Non Hispanic Population	26.58%	26.67%	23.95%



SITE PLAN





For more information, please call.



COMMERCIAL ASSET GROUP

1801 Century Park East, Suite 1550 Los Angeles, California 90067 Phone 310.275.8222 Fax 310.275.8223 www.cag-re.com License #01876070

Alex Shabani Senior Managing Director Phone: 310.272.7397 Email: alex@cag-re.com Lic: 01352902

These materials are based on information and content provided by others, which we believe are accurate. No guarantee, warranty or representation is made by Commercial Asset Group, Inc. or its personnel. All interested parties must independently verify accuracy and completeness. As well, any projections, assumptions, opinion, or estimates are used for example only and do not represent the current or future performance of the identified property. Your tax, financial, legal and toxic substance advisors should conduct a careful investigation of the property and its suitability for your needs, including land use limitations. The property is subject to prior lease, sale, change in price, or withdrawal from the market without notice.