# Publix #0598 - Madison Centre

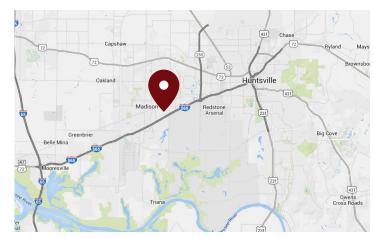
8000 Madison Boulevard Madison, AL 35758 Lat 34.692, Long -86.718

**FOR LEASE** 



### **PROPERTY HIGHLIGHTS**

- Publix-Anchored Shopping Center
- Located in the Huntville, Alabama MSA
- Please Join Such Tenants as Jersey Mikes and GNC
- Excellent Opportunity for Retail, Restaurants and Medical Tenants
- Traffic Count: 59,495 VPD



DEMOGRAPHICS	1 Mile	3 Miles	5 Miles
Total Population	5,718	30,169	76,613
Daytime Population	4,880	32,382	119,212
Total Households	2,823	13,537	32,358
Avg. HH Income	\$83,424	\$102,215	\$102,775

Data provided by Placer Labs Inc. (www.placer.ai) & Esri

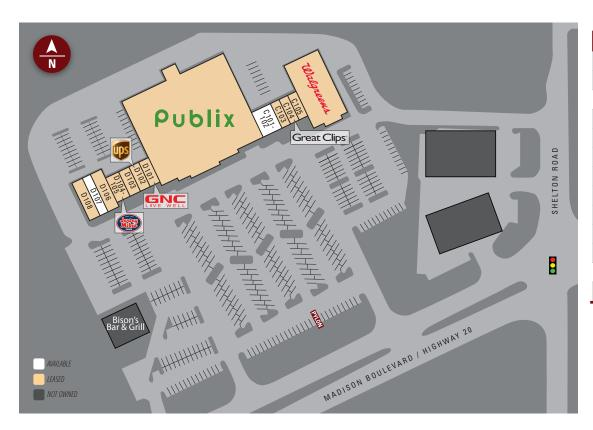
## Jamie Golomb

334.590.4332 | jgolomb@crossmanco.com 6400 Powers Ferry Road, Suite 300, Atlanta, GA



# **Publix #0598 - Madison Centre**

8000 Madison Boulevard Madison, AL 35758 Lat 34.692, Long -86.718



#### SITE PLAN

Suite	Tenant	Size
A101	Publix	37,912
DRG	Walgreens	10,125
C101-102	AVAILABLE	2,400
C103	US Nails	1,200
C104	Great Clips	1,200
C105	Asian House Restaurant	1,200
D101	GNC	1,200
D102	The UPS Store	1,500
D103	Sun's Tailor	900
D104-105	Jersey Mike's Subs	2,400
D106	Donatos Pizza	1,893
D107	AVAILABLE	1,307
D108	Smoothie King	1,600

TOTAL 64,837





## Jamie Golomb

334.590.4332 | jgolomb@crossmanco.com 6400 Powers Ferry Road, Suite 300, Atlanta, GA

Licensed Real Estate Broker. No warranty expressed or implied has been made to the accuracy of the information provided herein, no liability assumed for error or omission.



# Publix #0598 - Madison Centre

8000 Madison Boulevard Madison, AL 35758 Lat 34.692, Long -86.718

#### **FOOT TRAFFIC OVERVIEW**

AVG. LENGTH-OF-STAY / VISIT

**EST. # OF CUSTOMERS ANNUALLY** 



160,900

**56 M**IN

491,500

**TOP 3 DAYS** 

Friday Saturday Thursday

**EST. # OF VISITS ANNUALLY** 

82,900 80,346 71.316

# OF VISITS

**AVG. VISITS / CUSTOMER** 



**TOP 3 HOURS** 

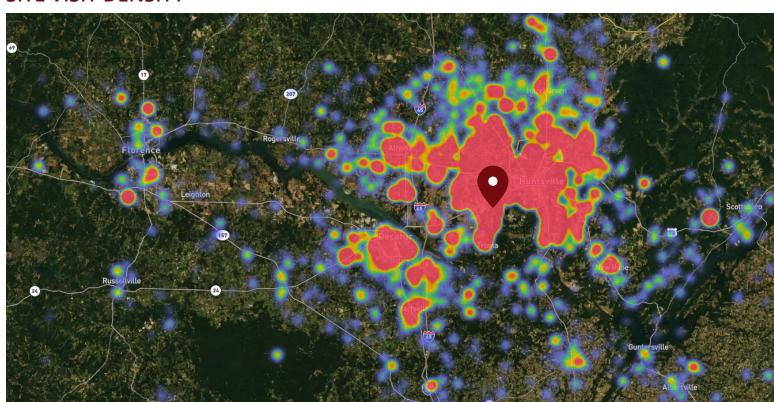
# OF VISITS 102,608

12-1 PM 5-6 PM

96,300 87,350

Data provided by Placer Labs Inc. (www.placer.ai) Jan 1, 2020 - Dec 31, 2020

#### SITE VISIT DENSITY



Red, orange, and yellow colors represent the location of 60% of site visitors

Data provided by Placer Labs Inc. (www.placer.ai)

## Jamie Golomb

334.590.4332 | jgolomb@crossmanco.com 6400 Powers Ferry Road, Suite 300, Atlanta, GA

www.crossmanco.com

Crossman & Company

Licensed Real Estate Broker. No warranty expressed or implied has been made to the accuracy of the information provided herein, no liability assumed for error or omission.