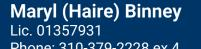
# TIME SQUARE

### 2936 & 2938 CLARK AVENUE SEC OF SPRING STREET & CLARK AVENUE LONG BEACH, CA 90815

() BUSSONOR



Phone: 310-379-2228 ex 4 maryl@highlandpartnerscorp.com

STRABNE DER WHIN

AVAILABLE 1,248 SF END CAP SPACE 1,075 SF RETAIL SPACE

S MERW

Benth

MARTER STREET

CAN BE COMBINED TO CREATE 2,323 SF





FOR LEASE

### PROPERTY OVERVIEW

Be the next business to join Long Beach's Time Square center and its several new unique tenants including Steady Brewing Co., Creative Cakery, Modern Patina coffee house, Baja Sonora, and Yang Chow Restaurant. This space is a great opportunity for a retail or creative office use.

#### **PROPERTY HIGHLIGHTS**

- Located across from Long Beach Airport Business Park, a 675,000 SF cluster of corporate offices with more than 2,993 employees, and a 310 room Marriott Hotel
- Strong demographics with a residential base of 200,030 and an avg. HH income of \$104,797 in a 3 mile radius
- » Readily available parking within Time Square parking lot and street parking along Clark Ave. and Spring St.
- » Large pylon sign available
- Long Beach City College is located nearby with an enrollment of 24,403 students
- >> Ideally located and designed to serve the local neighborhoods

#### DEMOGRAPHICS







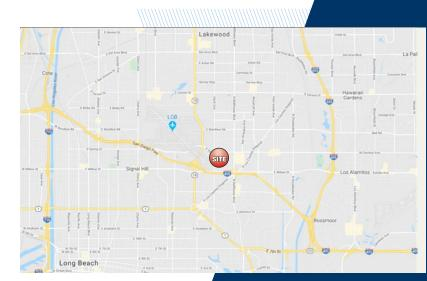
POPULATION		AVERAGE HH INCOME		DAYTIME POPULATION	
1 Mile	12,690	1 Mile	\$125,469	1 Mile	9,189
2 Miles	64,183	2 Miles	\$123,263	2 Miles	44,109
3 Miles	197,606	3 Miles	\$110,788	3 Miles	84,331
5 Miles	655,294	5 Miles	\$98,499	5 Miles	242,685

Demographic Source: Applied Geographic Solutions 4/2020, TIGER Geography



# **LOCATION OVERVIEW**

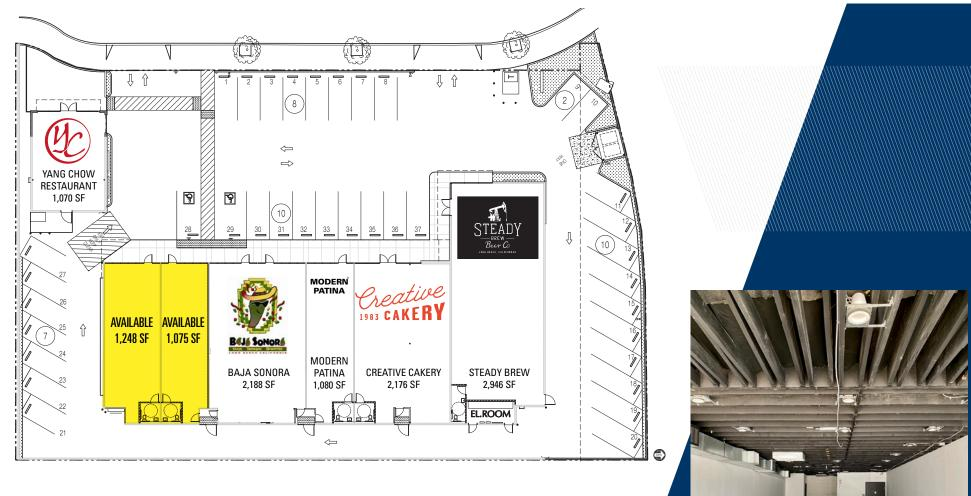
This modern-style strip center is located at the intersection of Clark Ave. and Spring St. in Long Beach. The surrounding area has strong demographics with a residential base of 200,030 and an average household income of \$104,797 in a 3 mile radius. Time Square is located across the street from Long Beach Airport Business Park, which features large corporate offices including The Port of Long Beach, American Auto Association (AAA), P2S Engineering Inc., and Auto Insurance Specialist (AIS). It is adjacent to Long Beach Airport which services over 3.8 million passengers each year.





# **SITE PLAN**





#### Maryl (Haire) Binney

Lic. 01357931 Phone: 310-379-2228 ex 4 maryl@highlandpartnerscorp.com

#### Highland Partners Corp. | 880 Apollo Street, Suite 331 | El Segundo, CA 90245 | www.highlandpartnerscorp.com

@ 2020 | Highland Partners Corp. | The information being provided by Highland Partners Corp. and/or its sources is deemed reliable. While we have no reason to doubt its accuracy, we do not guarantee it. Any information, measurements, facts and actual drawings shown are approximate, subject to change, or withdrawal without notice and should be independently verified by you and may not be relied upon as a precise representation by this office. Now arranties or representations are made as to the condition of the property or any hazards contained there in nor any to be implied. |Logos are for identification purposes only and may be trademarks of their respective companies. 2936-2938 Clark Ave\_BR01\_v3.indd | 07/20