
650 METROPOLITAN AVENUE

WILLIAMSBURG, BROOKLYN





RETAIL SPACE FOR LEASE

SPACE HIGHLIGHTS

LOCATION	SPACE	CEILING HEIGHT	FRONTAGE
Corner of Leonard St and Metropolitan Ave	Ground Floor1,417 SFLower Level858 SFOutdoor Space1,500 SF	12.5 FT	31 FT
DIMENSIONS	ZONING	OCCUPANCY	ASKING RENT
31 FT X 48 FT	R7A / C2-4	Immediate	Upon Request

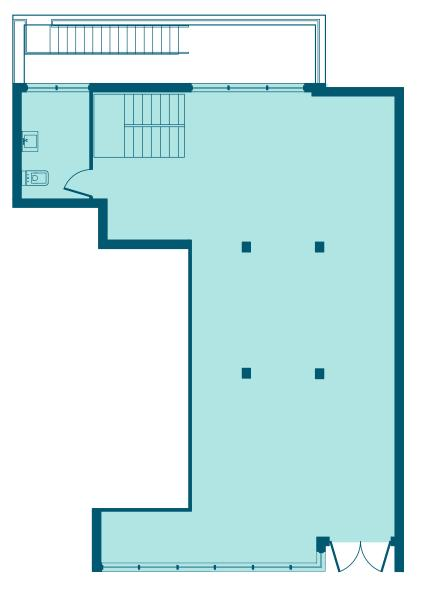
HIGHLIGHTS

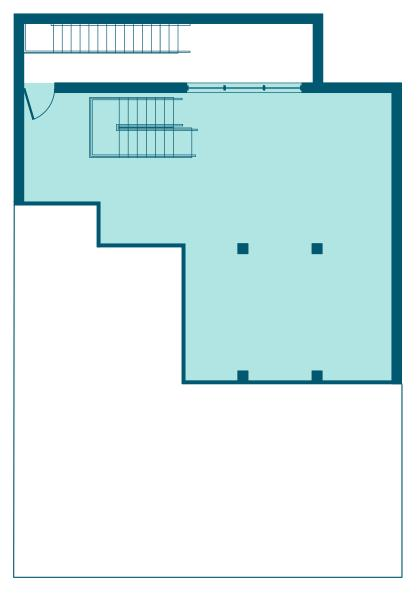
- Brand new retail space with floor to ceiling glass frontage, high ceilings, ADA compliant bathroom.
- Beautiful outdoor space and internal staircase to usable basement.
- Space is in close proximity to the Lorimer and Graham Ave L Train.
- Near many popular bars, restaurants, bakeries, grocery stores.
- Perfect for an F&B user, space can be easily vented.



650 METROPOLITAN AVE

FLOORPLANS & DETAILS






GROUND FLOOR - 1,417 SF

LOWER LEVEL - 858 SF


650 METROPOLITAN AVE

SPACE DEVELOPMENT



650 METROPOLITAN AVE

SPACE DEVELOPMENT



650 METROPOLITAN AVE

NEIGHBORHOOD DEMOGRAPHICS





POPULATION WITHIN 1-MILE RADIUS





AVERAGE POPULATION AGE



27.87%

POPULATION GROWTH SINCE 2010



\$95,401

AVERAGE HHI WITHIN 1-MILE RADIUS



TOTAL BUSINESSES WITHIN 1-MILE RADIUS



650 METROPOLITAN AVE

NEIGHBORHOOD & TRANSPORTATION

NEIGHBORHOOD TENANTS

Jerrys Italian Market DeStefano's Steakhouse Variety Coffee Roasters Nicky's Vietnamese Sandwiches Mario's Butcher Store Carmine's Pizzeria Lella Alimentari **Top Hat Tailors** Vine Wine Union Pool Sugarburg L & P Wines Uncle Louie G **Grass Roots** Fukuvama The Brick Zona Rosa Sal's Pizzería Suzume Mother's Dunkin' Sage Basik Charter Coffeehouse **Brooklyn Public Library** OKONOMI // YUJI Ramen

TRANSPORTATION

- 3 Min Walk at Lorimer Street (0.1 mi)
 4 Min Walk at Graham Avenue (0.2 mi)
 6 Min Walk at Metropolitan Avenue (0.3 mi)
 6
- 10 Min Walk at Grand Street (0.5 mi)
- 14 Min Walk at Bedford Avenue (0.7 mi)



650 METROPOLITAN AVE

CONTACT



