



YUEN LUI SQUARE

Patric Grissom

## **4020 SOUTH STEELE ST:**

SUITE 103: 1,728 SF \$20.00 PSF, PLUS NNN

SUITE 108: 2,592 SF \$20.00 PSF, PLUS NNN

- NNN's currently \$5.49 PSF
- Great Tacoma Mall Area location
- Excellent retail synergy in the immediate area
- Adjacent to Apex Apartments

## **Daytime Population** Population Average HH Income Regis - 2019 13,606 \$63,376 17,230 Mile 1 Mile 3 142,707 \$72,894 145,480 Mile 5 296,638 \$79,081 250,800

## **TENANTS**

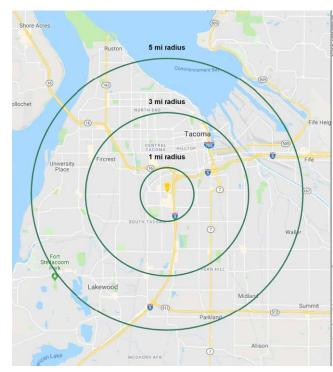




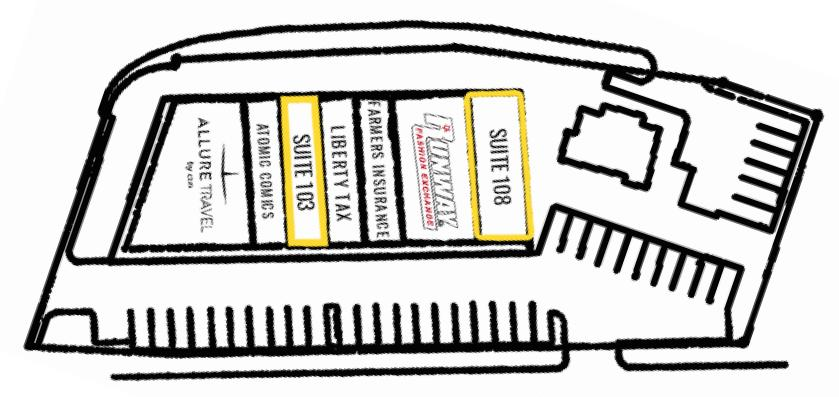






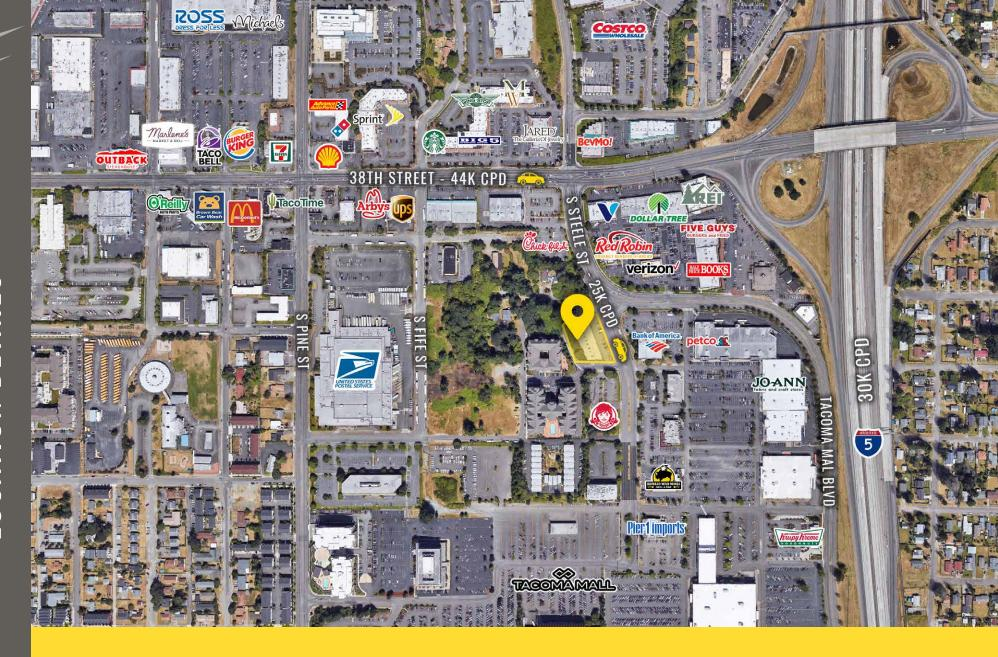






STEELE STREET







Located moments from I-5 & HWY 16



Located close to the Tacoma Mall



25,000 CPD S Steele Street



44,000 CPD 38th Street











**IACOMA, WA** is rooted in the arts and has a vibrant urban core that is alive with culture. Situated along the Puget Sound, Tacoma is a mid-sized urban port city of Pierce County just over 30 miles south of Seattle. The museum district is home for its world-renowned Museum of Glass, while the waterfront, parks, gardens and wildlife make Tacoma a nature wonderland ready for all to explore.



