400PARKAVE

WATER MAN INTERESTS



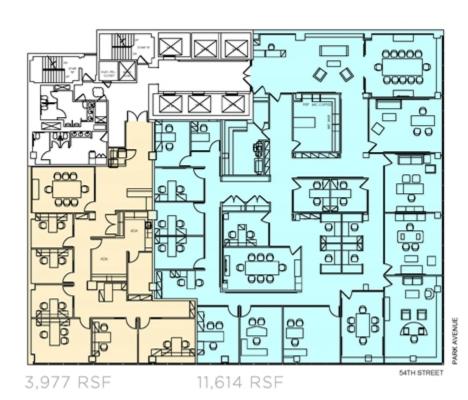
PARTIAL 5TH FLOOR

11,614 RSF

- Move-in ready installation
- Multiple windowed offices ٠ overlooking park Avenue
- Luxuriously handcrafted finishes with Premises to be delivered fully wired
- Furniture can be made available ٠ upon request
- · Direct presence off the elevator

3,977 RSF

- · Nicely appointed built installation
- Multiple offices with glass fronts
- Premises delivered fully furnished ٠ and wired
- Furniture can be made available upon request



AS BUILT CONDITIONS - 5TH FLOOR





NEWMARK

THE CUSTOM SUITES AT 400PARKAVE

FLOOR / AREA	PARTIAL 5TH FLOOR 11,614 RSF
	PARTIAL 5TH FLOOR 3,977 RSF
	PARTIAL 12TH FLOOR 7,731 RSF
	PARTIAL 14TH FLOOR 1,996 RSF
	ENTIRE 15TH FLOOR* 12,600 RSF
POSSESSION	IMMEDIATE
TERM	3-10 YEARS

- High-end built suites ready for immediate occupancy
- Diversity of Tenant sizes and lease
- terms considered
- Prestigious Park Avenue address Ownership and management on-site
- Building fully renovated and modernized

ERIC CAGNER DAVID FALK ROBERT SILVER MATTHEW SIEGEL dfalk@ngkf.com ecagner@ngkf.com rsilver@ngkf.com msiegel@ngkf.com * Space is whiteboxed, ready for prompt construction

AS BUILT CONDITIONS - 5TH FLOOR



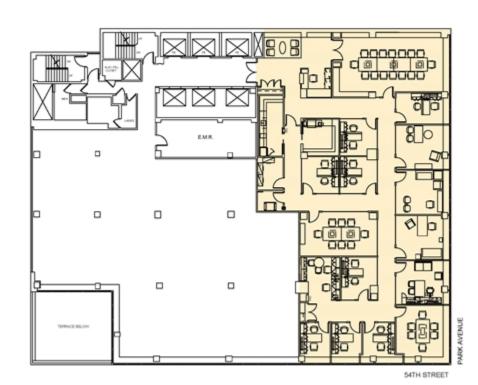
PARTIAL 12TH FLOOR

7,731 RSF


TAKE A VIRTUAL TOUR

Move-in ready ٠

- Ideal installation for a tenant ٠ seeking multiple windowed offices overlooking Park Avenue
- Nicely appointed finishes . with premises to be delivered fully wired
- Direct presence off the elevator
- Furniture can be made available ٠ upon request




AS BUILT CONDITIONS - 12TH FLOOR





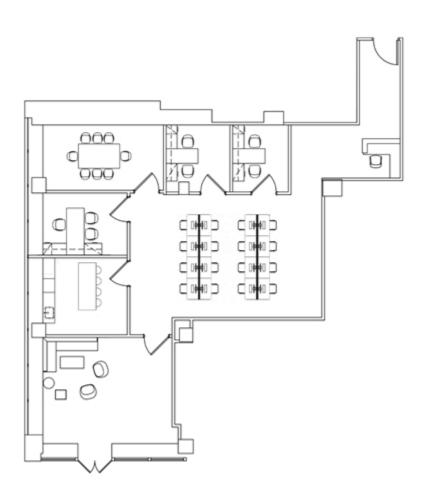
AS BUILT CONDITIONS - 12TH FLOOR



PARTIAL 14TH FLOOR

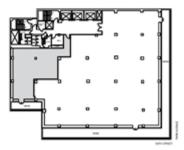
1,996 RSF

- Unusual boutique unit on Park Avenue
- Three (3) offices, conferenece room, open . space and a pantry
- Rare dedicated outdoor terrace ٠ Recently renovated corridor ٠
- and restrooms
- Furniture can be made available upon ٠ request



TAKE A VIRTUAL TOUR

TAKE A VIRTUAL TOUR

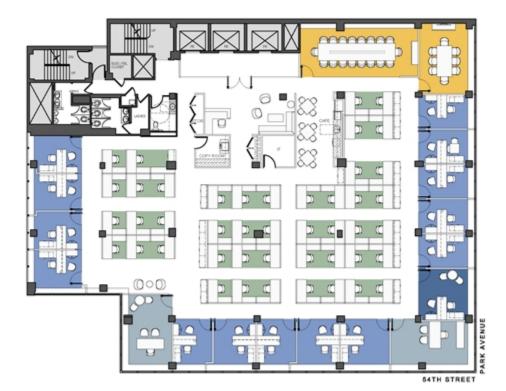


KEY PLAN: NOT TO SCALE

ENTIRE 15TH FLOOR


12,600 RSF

- Floor is in white box condition, ٠ ready for Tenant construction
- Landlord to provide new ٠
- custom-built installation
- · Polished concrete floors with open exposed ceilings
- Side core layout allowing for • three sides of natural light





SAMPLE IMAGES





DOWNLOAD BROCHURE

125 Park Avenue, New York, NY 10017 t 212-372-2005

The information contained herein has been obtained from sources deemed reliable but has not been verified and no guarantee, warranty or representation, either express or implied, is made with respect to such information. Terms of sale or lease and availability are subject to change or withdrawal without notice.

©2021 Newmark. All Rights Reserved.