# FOR SALE



Highway 341 & North Mitchell Street Hawkinsville, Pulaski County, Georgia 31036



EBERHARDT & BARRY



- Located 18 miles from Interstate 75 and 26 miles from Interstate 16
- 3.5± Acre Development Site
- Topography: Flat, gently rolling
- Grade: At road grade
- 265'± frontage on Highway 341
- Daily Traffic Count 9,270 VPD on Highway 341
- All public utilities available to site.
- Zoning: B1 City Business; R2 City Single Family Residential
- Neighbors: Peach State Inn & Suites, Dollar General, The Steak House Restaurant, Mooney Apartments

### SALES PRICE: \$500,000

#### FOR MORE DETAILS CONTACT:

THOMAS RHODES - EXCLUSIVE AGENT trhodes@cbcworldwide.com Coldwell Banker Commercial Eberhardt & Barry Inc.

 Main
 478-746-8171
 Toll Free
 800-926-0990

 Fax
 478-746-1362
 Cell
 706-615-5233

990 Riverside Drive Macon, GA 31201

© 2019 Coldwell Banker Real Estate LLC, dba Coldwell Banker Commercial Affiliates. All Rights Reserved. Coldwell Banker Real Estate LLC, dba Coldwell Banker Commercial Affiliates fully supports the principles of the Equal Opportunity Act. Each Office is Independently Owned and Operated. Coldwell Banker Commercial and the Coldwell Banker Commercial Logo are registered service marks owned by Coldwell Banker Real Estate LLC, dba Coldwell Banker Commercial Affiliates. The information contained herein has been obtained from sources believed to be reliable; however, you are advised to verify this information through personal or professional inspections.

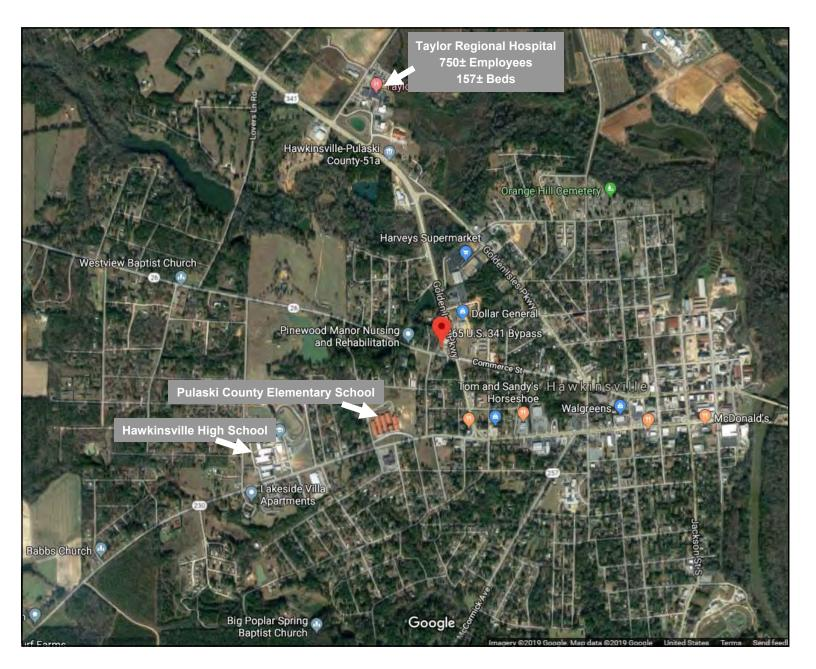
Created 2/21/19





**EBERHARDT & BARRY** 

AERIAL



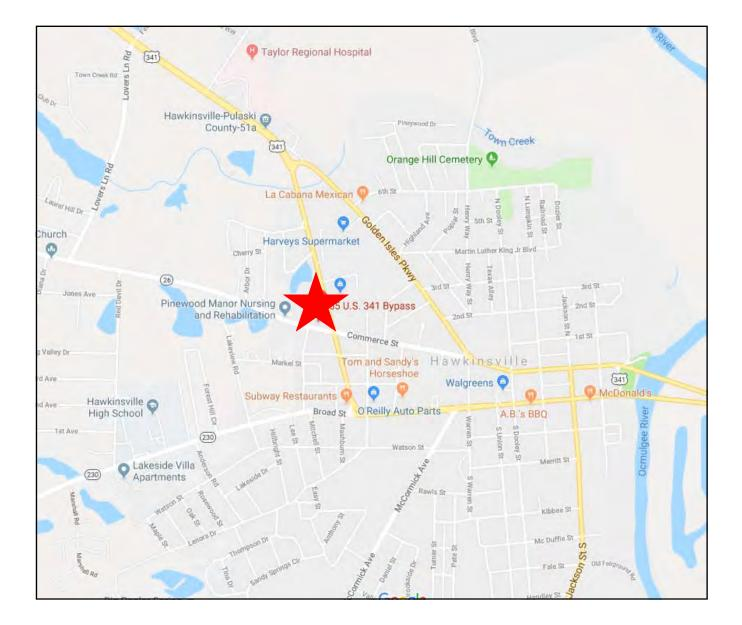




EBERHARDT & BARRY

Hwy. 341 & N Mitchell Street - Hawkinsville, GA

#### LOCATION MAP





# Demographic and Income Profile

Pulaski County, GA Pulaski County, GA (13235) Geography: County Prepared by Esri

Geography: Co	ouncy					
Summary	Cer	nsus 2010		2018		202
Population		12,010		12,244		12,15
Households		4,475		4,608		4,57
Families		3,010		3,056		3,01
Average Household Size		2.40		2.40		2.3
Owner Occupied Housing Units		3,222		3,087		3,10
Renter Occupied Housing Units		1,253		1,521		1,47
Median Age		41.2		42.3		43.
Trends: 2018 - 2023 Annual Rate		Area		State		Nationa
Population		-0.14%		1.10%		0.839
And a set of the set o				1.08%		0.83
Households		-0.13%				
Families		-0.25%		0.99%		0.719
Owner HHs		0.10%		1.52%		1.16
Median Household Income		2.03%		1.68%		2.50
			2018		2023	
Households by Income			Number	Percent	Number	Percer
<\$15,000			790	17.1%	686	15.0
\$15,000 - \$24,999			616	13.4%	555	12.19
\$25,000 - \$34,999			600	13.0%	564	12.3
\$35,000 - \$49,999			728	15.8%	707	15.4
\$50,000 - \$74,999			864	18.8%	873	19.1
\$75,000 - \$99,999			361	7.8%	407	8.9
\$100,000 - \$149,999			459	10.0%	537	11.7
\$150,000 - \$199,999			99	2.1%	122	2.7
\$200,000+			91	2.0%	127	2.8
Median Household Income			\$39,946		\$44,159	
Average Household Income			\$55,247		\$63,349	
Per Capita Income			\$21,665		\$24,731	
	Census 2010		2018		2023	
Population by Age	Number	Percent	Number	Percent	Number	Percer
0 - 4	707	5.9%	658	5.4%	625	5.1
5 - 9	734	6.1%	684	5.6%	650	5.3
10 - 14	718	6.0%	702	5.7%	700	5.8
15 - 19	704	5.9%	649	5.3%	698	5.7
20 - 24	625	5.2%	706	5.8%	667	5.5
25 - 34	1,510	12.6%	1,601	13.1%	1,487	12.2
35 - 44	1,652	13.8%	1,526	12.5%	1,526	12.6
45 - 54	1,857	15.5%	1,695	13.8%	1,520	13.1
55 - 64	1,621	13.5%	1,729	14.1%	1,641	13.5
65 - 74	1,151	9.6%	1,406	11.5%	1,513	12.4
75 - 84	567	4.7%	682	5.6%	834	6.9
85+	164	1.4%	206	1.7%	228	1.99
	Census 2010		2018 Number Demost		2023	
Race and Ethnicity	Number	Percent	Number	Percent	Number	Percei
White Alone	7,679	63.9%	7,729	63.1%	7,671	63.19
Black Alone	3,824	31.8%	3,921	32.0%	3,894	32.04
American Indian Alone	40	0.3%	52	0.4%	52	0.4
Asian Alone	105	0.9%	122	1.0%	122	1.04
Pacific Islander Alone	5	0.0%	5	0.0%	5	0.0
Some Other Race Alone	234	1.9%	231	1.9%	231	1.9
Two or More Races	123	1.0%	184	1.5%	184	1.5
Hispanic Origin (Any Race)	465	3.9%	474	3.9%	474	3.9

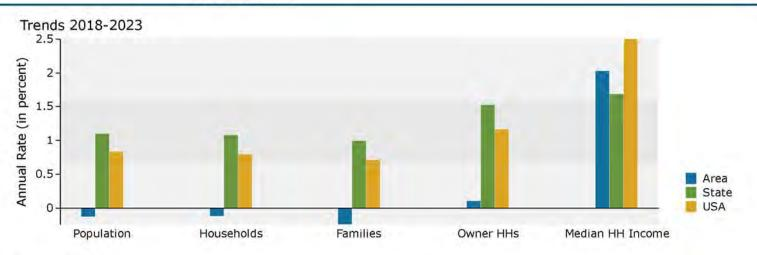
Source: U.S. Census Bureau, Census 2010 Summary File 1. Esri forecasts for 2018 and 2023.

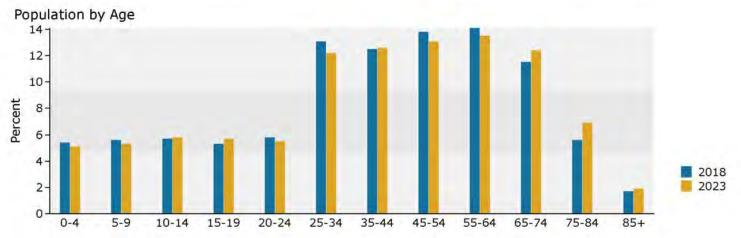


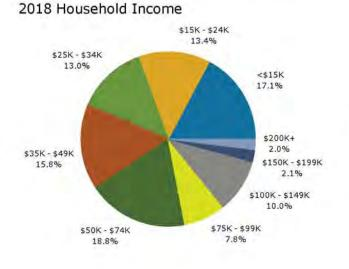
# Demographic and Income Profile

Pulaski County, GA Pulaski County, GA (13235) Geography: County

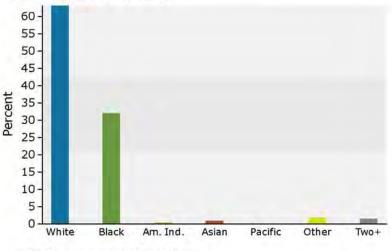
Prepared by Esri







2018 Population by Race



2018 Percent Hispanic Origin: 3.9%