



CARRIAGE SQUARE is centrally located at the heart of Kent's East Hill neighborhood. Located near Kent Meridian High School and anchored by national tenants.

25616-25818 102ND PL SE:

1,812 SF \$14.00 PSF PLUS \$5.09 NNN

3,024 SF \$14.00 PSF PLUS \$5.09 NNN

- Dense residential population
- Affordable lease rates
- Great tenant mix
- Ample parking

		\$	
Regis - 2019	Population	Average HH Income	Daytime Population
Mile 1	20,399	\$74,164	9,676
Mile 3	103,374	\$89,294	67,220
Mile 5	237,631	\$94,664	162,451

TENANTS





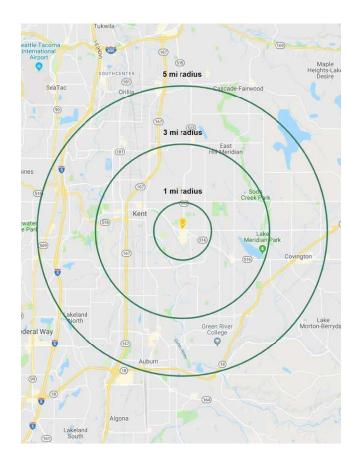














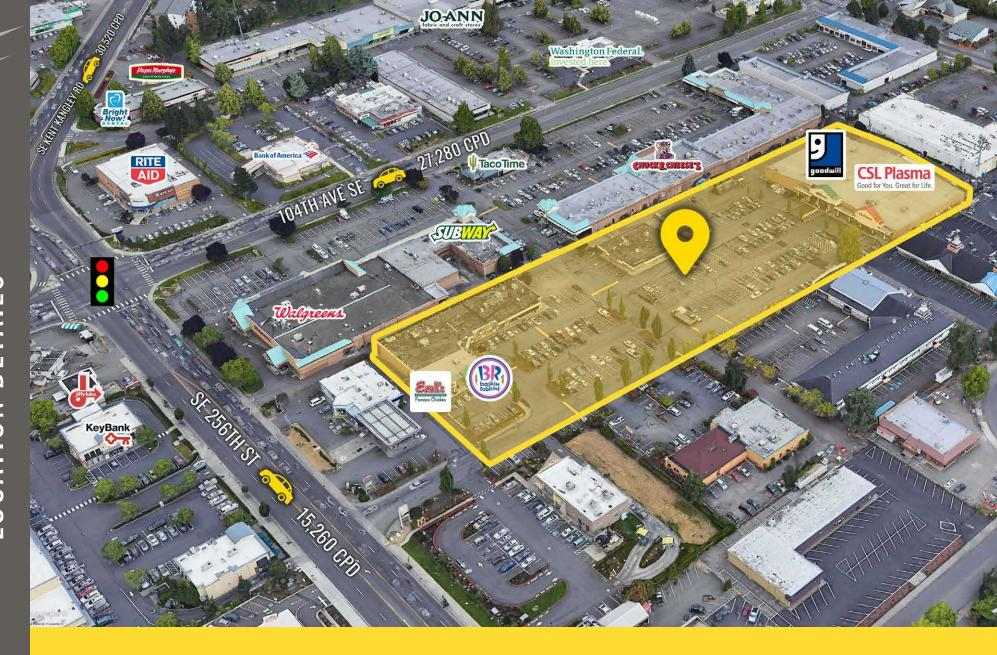














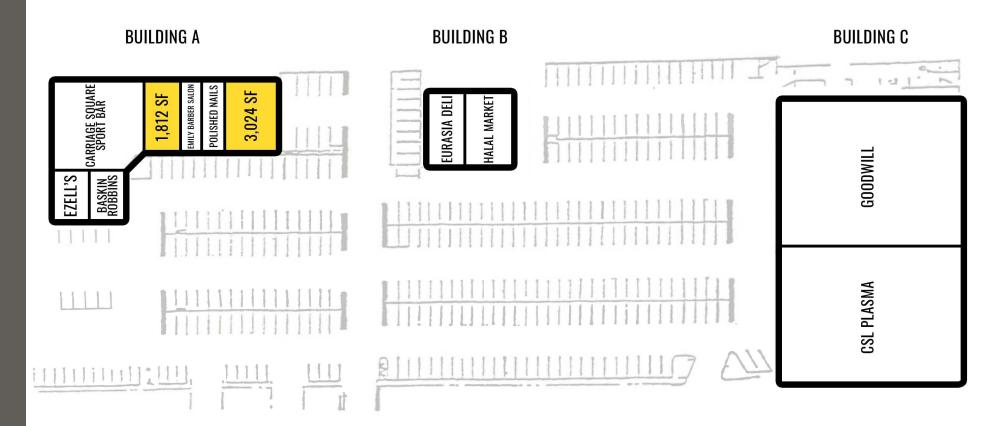
Located moments from SR 167



27,280 CPD 104th Ave SE



30,520 CPD SE Kent Kangley Rd



PRICE	SF	Tenant
\$14.00 SF + \$5.09 NNN	1,812	AVAILABLE
\$14.00 SF + \$5.09 NNN	1,360	AVAILABLE



