rinceton West) R&D Campus

311 Pennington Rocky Hill Road Hopewell, New Jersey

<u>+35 acres for Build-to-Suit and +915,000 s.f. Existing</u>

Secure, multi-purpose R&D and biologic/pharmaceutical manufacturing campus with build-to suit opportunities.

tvailable

Situated on 433 picturesque acres in the Princeton market, the life sciences campus consists of <u>+</u> 35 acres development site and existing R&D labs, R&D support and office space, child development facility and a data center.



Campus Overview

Total number of buildings	33
Total acreage	433 acres
Total developed space	+/-1,109,480 s.f.
Office & Amenities	+/-375,000 s.f.
Laboratory	+/-370,000 s.f.
R&D support	+/-75,000 s.f.
Computer/Data center	+/-121,438 s.f.
Clinical manufacturing/lab/office	+/-103,000 s.f.
Building storage	+/-23,000 s.f.
Conference facility/Mansion	+/-9,221 s.f.
Child development center	+/-28,146 s.f.

Campus attributes:

- Total approved, developable space 2.8M s.f.
- Zoning allows R&D, office and production and assembly uses related to the fields of medicine, pharmacology and biologics
- Bristol-Myers Squibb pharmaceutical campus with over \$600M invested capital improvements
- Biological Product Development & Clinical Manufacturing (GMP and non GMP)
- Cryogenic biorepository and freezer storage facility
- Worldwide Data Center 24/7 Operation
- Central Utility Complex (CUC) supplies ~ 80% of site steam and chilled water demand, stand alone at buildings supplies ~20%
- State-of-the-art 69 kv Main Substation supported by dual feeds (30MW), 15KV, and 5 KV distribution
- Two (2) solar arrays one (1) 660kW and one (1) 60kW
- Two (2) 2MW cogeneration systems
- Emergency generators decentralized
- 190-acre working farm
- Amenities include a 1,600 space parking garage, walking trails, fitness center with locker rooms, ±16,000 s.f. cafeteria with full kitchen, auditorium and conference center at the Mansion

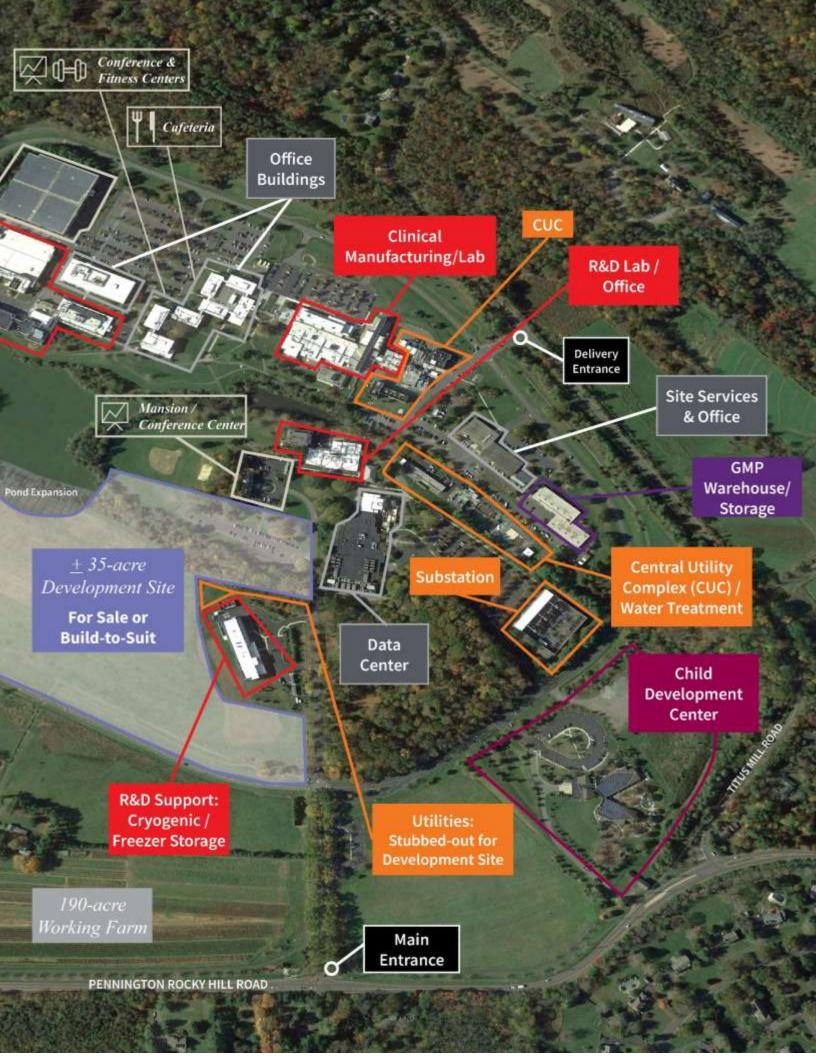


R&D Lab / R&D Support

Contractor

Entrance

AIDGERO



Prominent Princeton location

Centrally located between New York City and Philadelphia, along the Boston to Washington D.C. Northeast Corridor of AMTRAK rail, the campus is well situated less than 5 miles the East Coast's main Interstate Highway, Interstate 95.



Located off Route 31 with direct access to Routes 1, 27, 33, 130 and 206, Interstates 95, 195, 295 and the NJ Turnpike.



+/- 12 miles from three NJ Transit/AMTRAK train stations along the Northeast Corridor with service to and from New York Penn Station in Midtown Manhattan, Philadelphia, Boston to Washington, D.C.



+/- 50 miles from two International airports – Newark Liberty and Philadelphia

Less than 10 miles from Trenton-Mercer airport

Access to talent



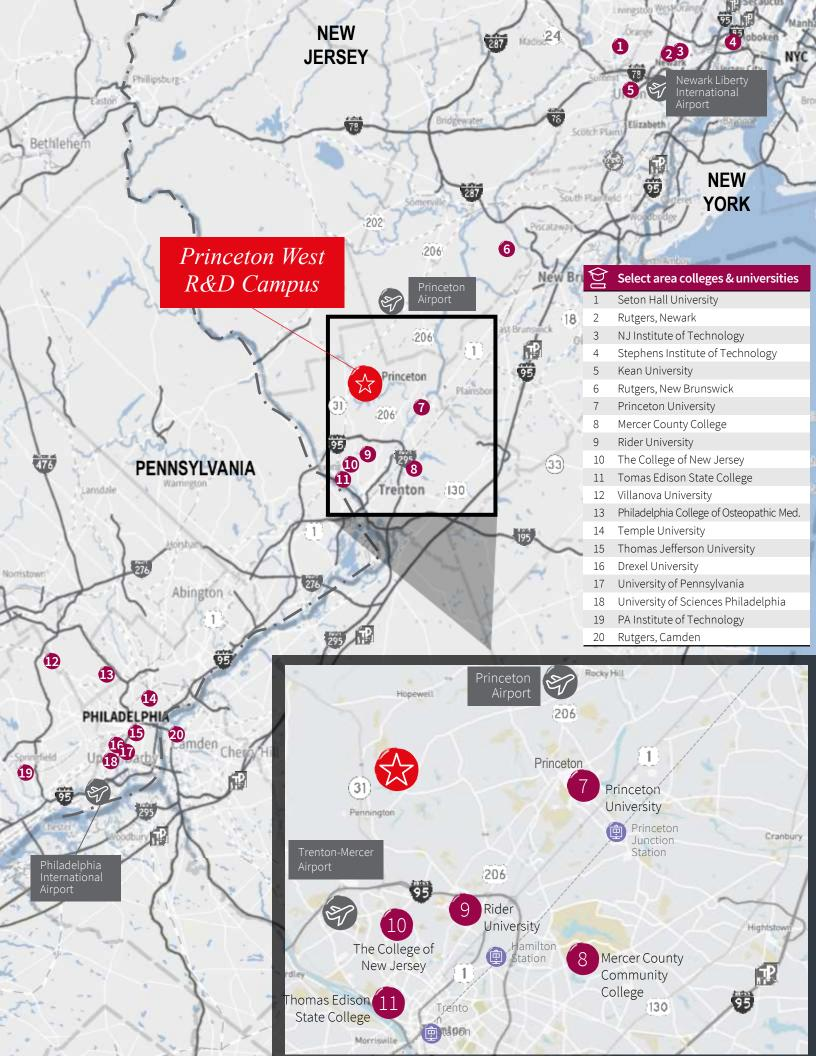
New Jersey has one of the most highly educated, highly skilled workforce in the U.S. – including the highest concentration of scientists and engineers in the world.

Select bio and pharma companies operating in New Jersey include: Allergan, Bristol-Meyers Squib, GSK, Johnson & Johnson, Merck, Novartis, Roche and Pfizer.



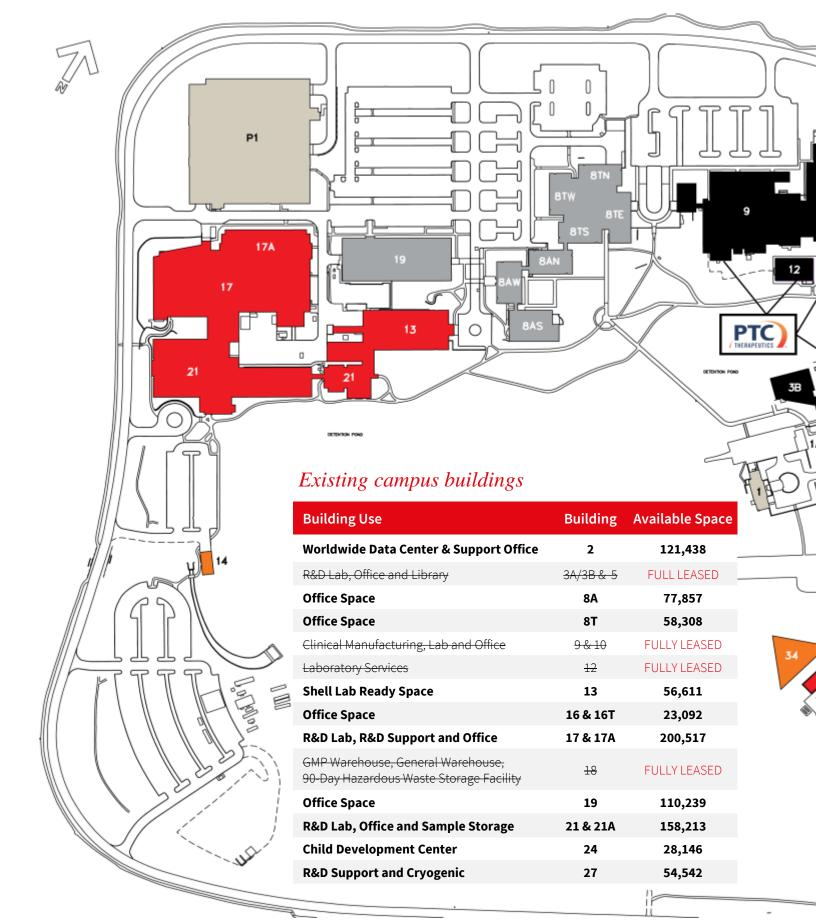
Situated less than 10 miles of the campus are Princeton University, Rider University, The State College of New Jersey, Thomas Edison State College and Mercer County Community College.

Located approximately 50 miles from the campus are the following universities: Rutgers, Seton Hall, Kean, Villanova, Temple, Drexel, Thomas Jefferson, Jefferson College of Pharmacy, Philadelphia College of Osteopathic Medicine, University of Pennsylvania, University of the Sciences in Philadelphia and the New Jersey Institute of Technology, Stephens Institute of Technology and the Pennsylvania Institute of Technology.

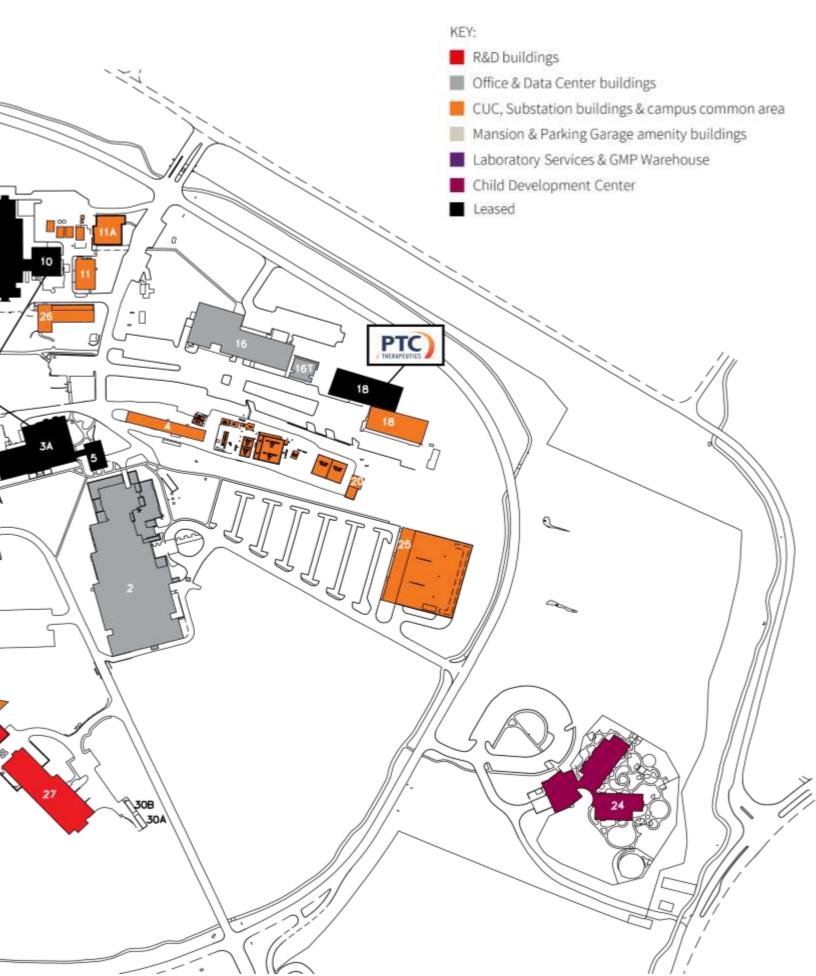


Available space

Existing Buildings







445,000 s.f. available R&D lab and support space











State-of-the-art Biological Product Development and Clinical Manufacturing facility (GMP and non GMP)











Store

R&D lab/ R&D support buildings and cryogenic facility on campus Store

EXIT

Campus Amenities















Campus amenities

28,164 s.f. child development center • ±16,000 s.f. cafeteria with full kitchen • Conference center at the Mansion • Auditorium • Fitness center with locker rooms • 1,600 space parking garage • Walking paths/ nature trails

Local Area Amenities











For more information, contact:

Dan Loughlin +1 973 829 4695 dan.loughlin@am.jll.com Jim Medenbach +1 973 829 4710 jim.medenbach@am.jll.com Bob Ryan +1 973 829 4717 bobs.ryan@am.jll.com John Buckley +1 732 590 4175 john.buckley@am.jll.com

©2020 Jones Lang LaSalle IP, Inc. All rights reserved. All information contained herein is from sources deemed reliable; however, no representation or warranty is made to the accuracy thereof.