



FLOORPLAN

PARCEL MAP

LOCATION





1 KITCHEN, 2 OPEN AREAS



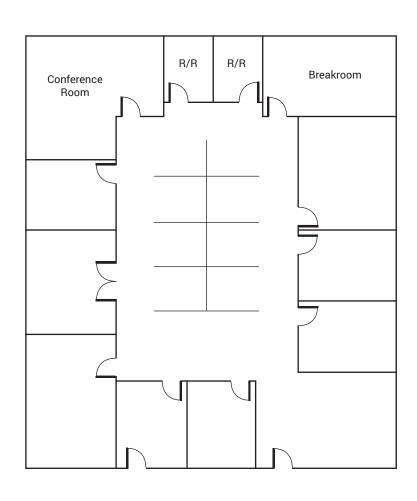
2 OFFICES, 14 CUBICLES



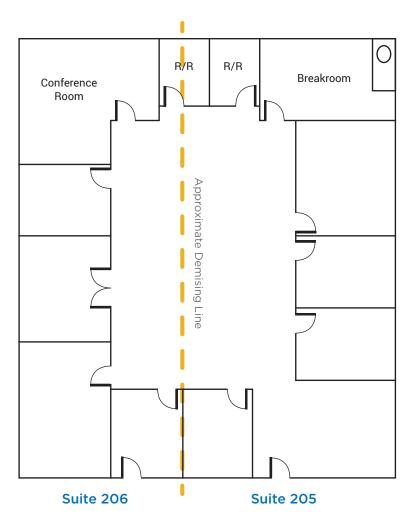
2 Office condos for sale, currently combined for ±3,121 SF

- Suite 205 ±1,560 SF
- Suite 206 ±1,561 SF
- Walking distance to CalTrain (0.8 miles, 19 mins)
- Onsite restaurant and services
- Walking distance to ample amenities such as retail shops, restaurants and financial services
- Major Silicon Valley companies nearby
- Easy access to 101, Central and Lawrence Expwy
- Parking ratio 4.39/1,000
- Single-story construction
- Low HOA costs

CURRENT



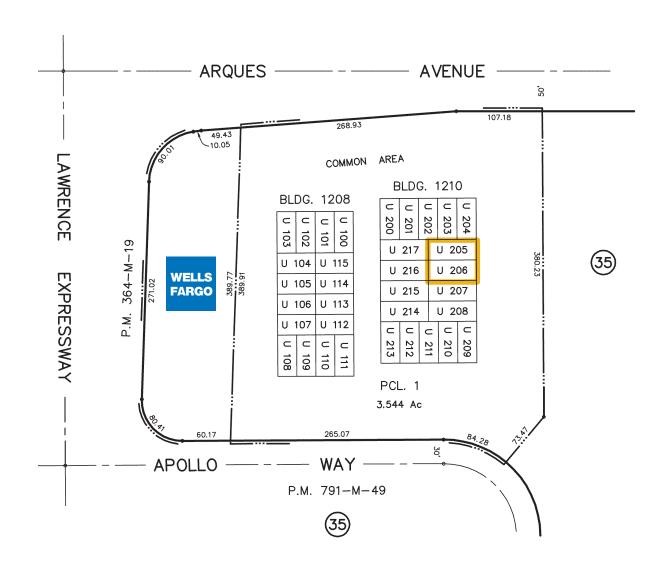
DIVISED



PARKING AREA











BUSINESSES

1 Abbott
2 LinkedIn
3 Bloom Energy
4 Dolby
5 AOSense, Inc.
9 Qualcomm
10 Applied Materials
11 NVIDIA
11 NVIDIA

RETAIL

12 Lowes17 Panera22 AMC Theatres13 Fry's Electronics18 24 Hour Fitness23 Starbucks14 Public Storage19 Costco24 Panda Express15 Sports Basement20 Walmart25 In-N-Out16 City Sports Club21 TJ Maxx26 Whole Foods

EDUCATION/FINANCIAL

27 Bank of America28 Wells Fargo30 Mission College





The distributor of this communication is performing acts for which a real estate license is required. The information contained herein has been obtained from sources deemed reliable but has not been verified and no guarantee, warranty or representation, either express or implied, is made with respect to such information. Terms of sale or lease and availability are subject to change or withdrawal without notice. 18-1496 • 12/18