



16717 REDMOND WAY:

1,555 SF \$32.00 PSF PLUS NNN

- Endcap Space with Great Visibility
- Lots of Surface Parking Available
- Easy Access from Both Cleveland Street & Redmond Way (SR 202)





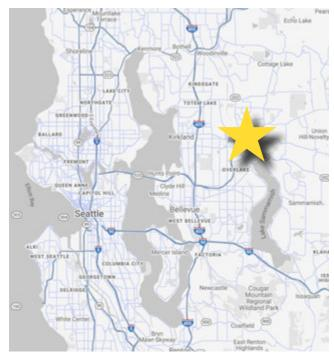




| | Population | Average HH Income | Daytime Population |
|--------------|------------|-------------------|--------------------|
| Regis - 2020 | | | |
| Mile 1 | 17,867 | \$125,808 | 15,049 |
| Mile 3 | 96,005 | \$166,503 | 65,107 |
| Mile 5 | 238,627 | \$174,756 | 149,088 |

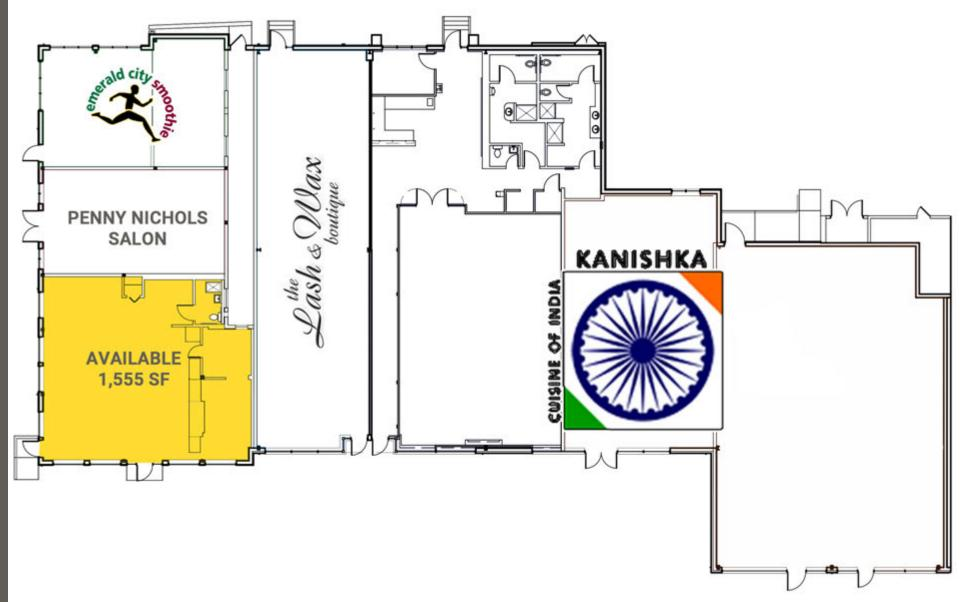
SIGNAGE



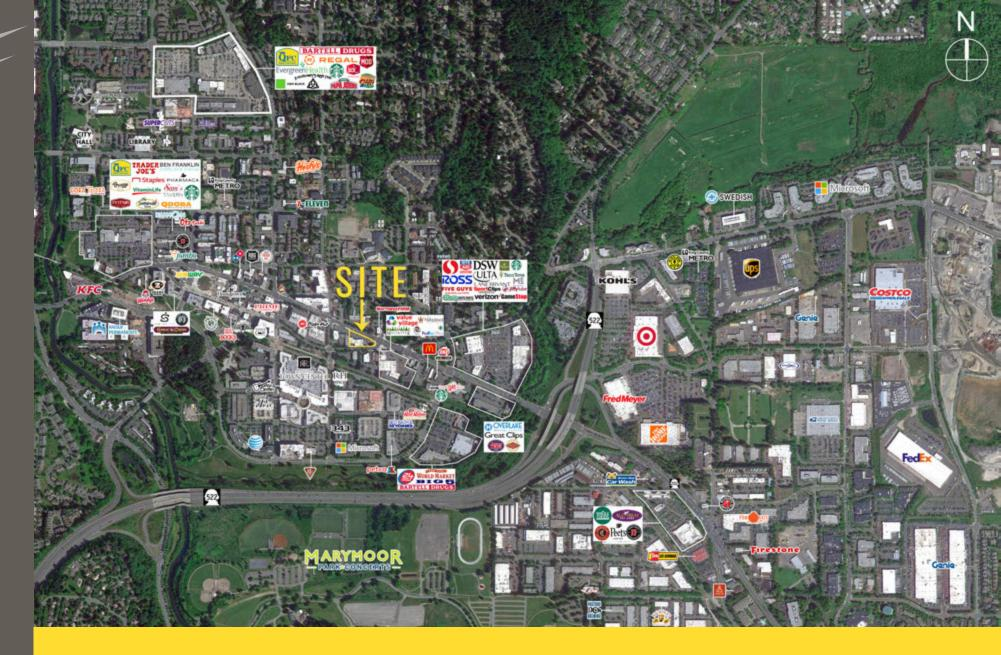




SITE PLAN













16,679 ADT Cleveland Street



16,802 ADT Redmond Way



97,269 Households 5 Mile Radius



