For Lease | Retail

IH 820 @ Haltom Rd.

4920 NE Loop 820 • Haltom City, TX 76117



Lease Overview				
Available SF:	4,000 - 40,000 sf			
Lease Rate:	Negotiable			
Lot Size:	27.0 Acres			
Building Size:	160,000 SF			
Zoning:	Commercial			
Market:	Dallas/Ft Worth			
Sub Market:	Central Fort Worth Ret/ Haltom City Ret			
Cross Streets:	IH 820 @ Haltom Rd.			
Traffic Count:	114,570			

Property Overview

Property

Neighborhood Center has space for both single and multi-tenant users. Approximately 40,000 +/- SF is available for the neighborhood center's anchor, with 260 parking spaces. Outparcel sites with highway frontage are available from 1.02 acres. Owner will build-to-suit.

Location Excellent location at the SE corner of IH 820 and Haltom Rd. At the convergence of new exit ramps for North East Loop 820 in Haltom City.

Presented by

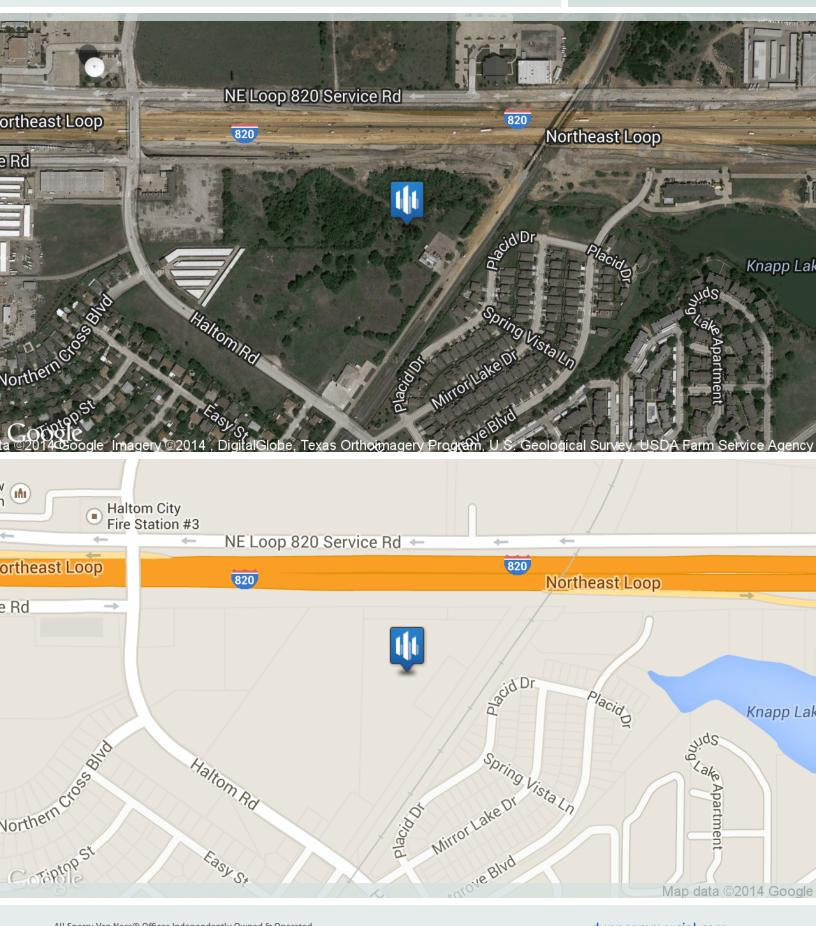
ROBERT SNIDER 817.308.7082 robert.snider@svn.com

The information listed above has been obtained from sources we believe to be reliable, however, we accept no responsibility for its correctness.

All Sperry Van Ness® Offices Independently Owned & Operated.

IH 820 @ Haltom Rd.

Location Maps



IH 820 @ Haltom Rd.

Summary	Lease Rate	Negotiable	Space Available	4,000 - 40,000 sf
8 Spaces	Lease Type	NNN	Term	
Anchor Tenant	Lease Rate	Negotiable	Space Available	40,000 sf
	Lease Type	NNN	Term	Negotiable
	Anchor space for the	neighborhood center. Pro	posed building size is 4	47,000 SF.
Outparcel 3	Lease Rate	Negotiable	Space Available	4,000 sf
	Lease Type	NNN	Term	Negotiable
	1.28 Acres. Outparcel	sites available for sale or	build-to-suit. Propose	d building size is 4,000 SF.
Outparcel 4	Lease Rate	Negotiable	Space Available	4,000 sf
	Lease Type	NNN	Term	Negotiable
	1.46 Acres. Outparcel	. sites available for sale or	build-to-suit. Propose	d building size is 4,000 SF.
Outparcel 5	Lease Rate	Negotiable	Space Available	25,000 sf
	Lease Type	NNN	Term	Negotiable
	3.08 Acres. Outparcel	. sites available for sale or	build-to-suit. Propose	d building size is 25,000 SF.

IH 820 @ Haltom Rd.

Outparcel 6	Lease Rate	Negotiable	Space Available	6,000 sf
	Lease Type	NNN	Term	Negotiable
a set	1.33 Acres. Outpar	cel sites available for sa	le or build-to-suit. Proposed	d building size is 6,000 SF.



Lease Rate	Negotiable	Space Available	6,000 sf
Lease Type	NNN	Term	Negotiable
1.02 Acres. Outparcel	sites available for sale or	build-to-suit. Proposed	d building size is 6,000 SF.

-					_
0	4 .	0 0	re	~	0
U	uu	Ja	I U	eı	С



Lease Rate	Negotiable	Space Available	15,000 sf
Lease Type	NNN	Term	Negotiable

1.10 Acres. Outparcel sites available for sale or build-to-suit. Proposed building size is 15,000 SF.

Outparcel 9			
-			
	r		

Lease Rate	Negotiable	Space Available	15,000 sf
Lease Type	NNN	Term	Negotiable

1.10 Acres. Outparcel sites available for sale or build-to-suit. Proposed building size is 15,000 SF.

All Sperry Van Ness® Offices Independently Owned & Operated.

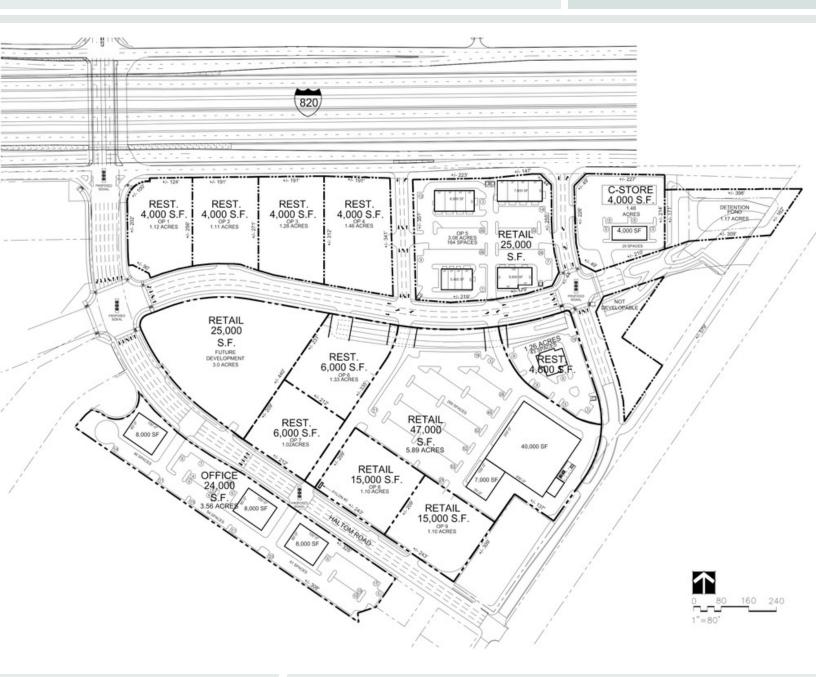
dunncommercial.com The information listed above has been obtained from sources we believe to be reliable, however, we accept no responsibility for its correctness.

IH 820 @ Haltom Rd.

Additional Photos



IH 820 @ Haltom Rd.



IH 820 @ Haltom Rd.

	1 Mile	3 Miles	5 Miles
Total Population	12,659	102,259	246,136
Total Number of Households	4,890	37,902	86,764
Total Number of Persons per Household	2.6	2.7	2.8
Average House Value	\$111,623	\$131,116	\$145,775
Average Household Income	\$57,201	\$65,463	\$68,734
Median Age	31.3	33.9	33.6
Median Age - Male	29.7	32.3	32.3
Median Age - Female	32.6	35.1	34.6
Total Population - White	7,874	70,885	175,601
Total Percent - White	62.2%	69.3%	71.3%
Total Population - Black	617	6,843	14,525
Total Percent - Black	4.9%	6.7%	5.9%
Total Population - Asian	1,422	6,826	13,627
Total Percent - Asian	11.2%	6.7%	5.5%
Total Population - Hawaiian	0	100	144
Total Percent - Hawaiian	0.0%	0.1%	0.1%
Total Population - Indian	160	829	1,757
Total Percent - Indian	1.3%	0.8%	0.7%
Total Population - Other	2,231	14,438	34,619
Total Percent - Other	17.6%	14.1%	14.1%
Total Population - Hispanic	3,633	25,590	65,448

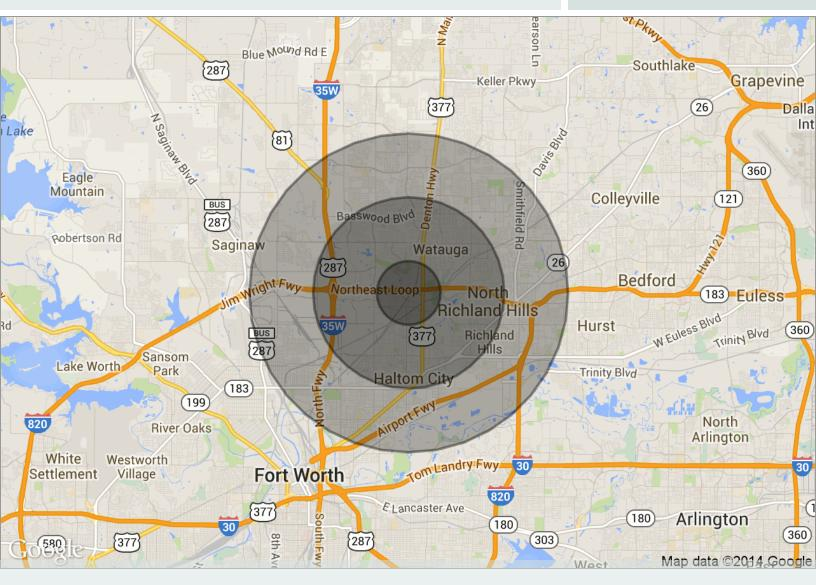
* Demographic information provided by BuildOut, Inc.

All Sperry Van Ness® Offices Independently Owned & Operated.

7

IH 820 @ Haltom Rd.

Demographics Map



4920 NE Loop 820 | Haltom City, TX 76117

Radius Map

	1 Mile	3 Miles	5 Miles
Total Population	12,659	102,259	246,136
Total Number of Households	4,890	37,902	86,764
Average Household Income	\$57,201	\$65,463	\$68,734
Median Age	31.3	33.9	33.6

The information listed above has been obtained from sources we believe to be reliable, however, we accept no responsibility for its correctness.

* Demographic information provided by BuildOut, LLC

All Sperry Van Ness® Offices Independently Owned & Operated.