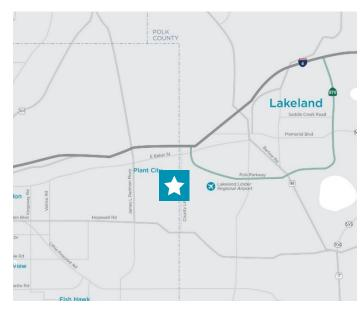


Building 300 Plant City, Florida



2,206 SF
2,206 SF
8' x 872'
,
5'
5 spaces
w x 54'd with 60' staging bay
nety Two (92) - 9' x 10' dock-high doors our (4) - 12'w x 14'h grade-level doors
8
/01/2019
00 amp electrical service
SFR sprinkler system

3602 Fancy Farm Rd, Plant City, FL



For more information, please contact:

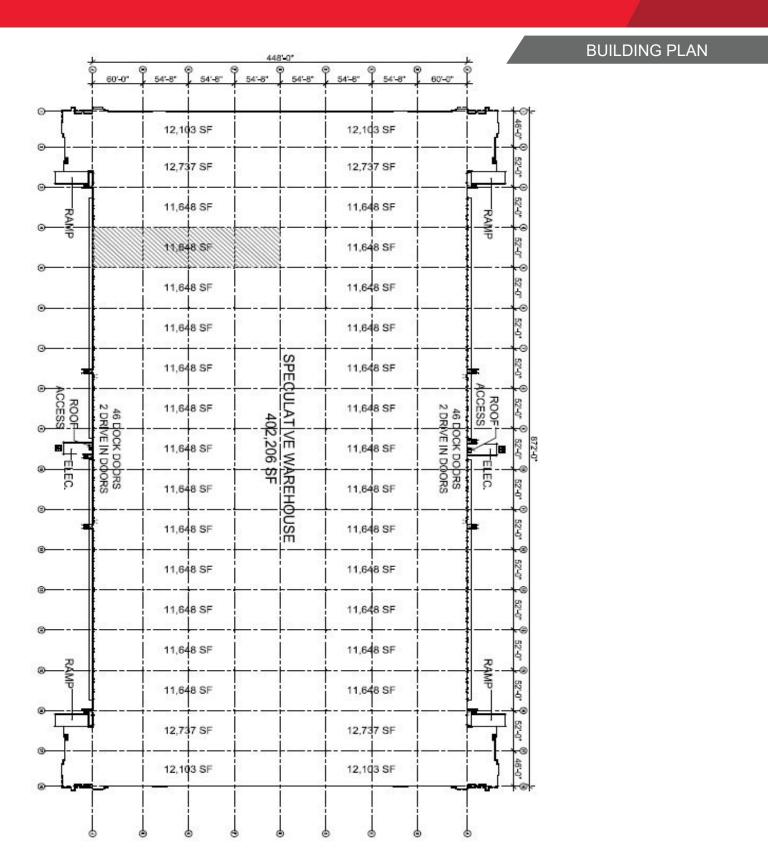
Julia Silva Senior Director +1 813 223 6300 julia.silva@cushwake.com Jessica Mizrahi Senior Associate

+1 813 223 6300 jessica.mizrahi@cushwake.com Jared Bonshire Senior Director +1 407 541 4414 jared.bonshire@cushwake.com David Perez Senior Director +1 407 541 4435 david.perez@cushwake.com

Sami Hussain Associate +1 407 541 4407 samina.hussain@cushwake.com



Building 300 Plant City, Florida





Building 300 Plant City, Florida

SITE PLAN



Property Highlights:

- · First-generation Class-A Warehouse Space
- 1,100,264 SF Overall Building Project
- Corporate Park Setting
- Tilt-Wall Construction
- · Rear-load and cross-dock configurations available
- Off-dock trailer storage available
- · Dock High and Grade Level Loading
- Conveniently located on County Line Road and I-4
- Close proximity to 1 million sf Amazon Distribution Center

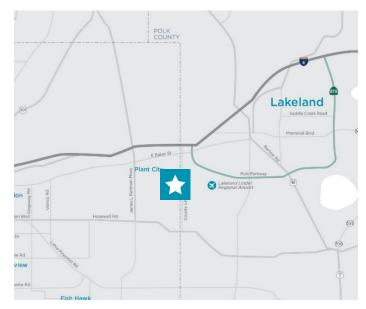


Building 400 Plant City, Florida



Building 400 Information:	
Space Available:	166,206 SF
Total Building Size:	402,206 SF
Building Dimensions:	448' x 872'
Clear Height:	36'
Truck Court:	185'
Car Parking:	325 spaces
Column Spacing:	52'w x 54'd with 60' staging bay
Loading:	Ninety Two (92) - 9' x 10' dock-high doors Four (4) - 12'w x 14'h grade-level doors
Off Dock Trailer Positions:	108
Date Available:	08/01/2019
Electric:	2000 amp electrical service
Sprinkler System:	ESFR sprinkler system

3502 Fancy Farm Rd, Plant City, FL



For more information, please contact:

Julia Silva Senior Director +1 813 223 6300 julia.silva@cushwake.com Jessica Mizrahi Senior Associate

+1 813 223 6300 jessica.mizrahi@cushwake.com Jared Bonshire Senior Director

+1 407 541 4414 jared.bonshire@cushwake.com David Perez Senior Director

+1 407 541 4435 david.perez@cushwake.com Sami Hussain Associate +1 407 541 4407 samina.hussain@cushwake.com

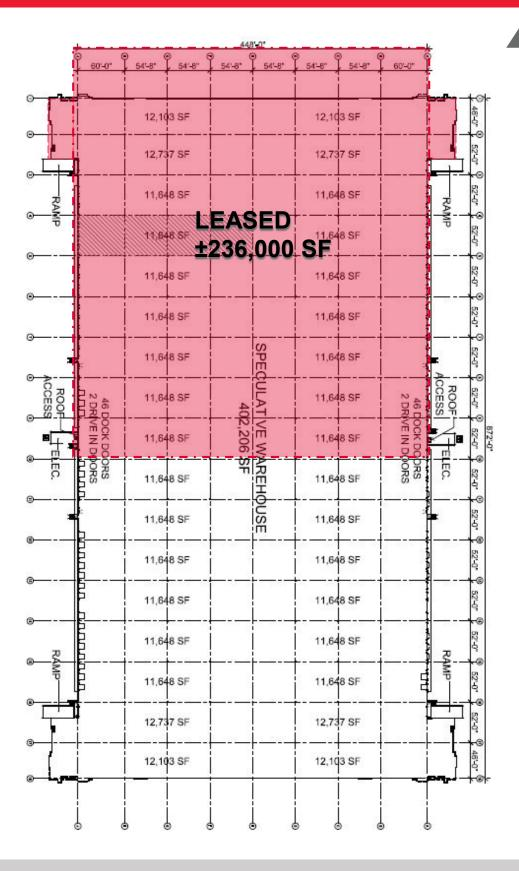
©2017 Cushman & Wakefield NO WARRANTY OR REPRESENTATION, EXPRESS OR IMPLIED, IS MADE TO THE ACCURACY OR COMPLETENESS OF THE INFORMATION CONTAINED HEREIN, AND SAME IS SUBMITTED SUBJECT TO ERRORS, OMISSIONS, CHANGE OF PRICE, RENTAL OR OTHER CONDITIONS, WITHDRAWAL WITHOUT NOTICE, AND TO ANY SPECIAL LISTING CONDITIONS IMPOSED BY THE PROPERTY OWNER(S). AS APPLICABLE, WE MAKE NO REPRESENTATION AS TO THE CONDITION OF THE PROPERTY (OR PROPERTIES) IN QUESTION.



County Line Logistics Center

Building 400 Plant City, Florida

BUILDING PLAN





County Line Logistics Center

Building 400 Plant City, Florida

SITE PLAN



Property Highlights:

- First-generation Class-A Warehouse Space
- 1,100,264 SF Overall Building Project
- Corporate Park Setting
- Tilt-Wall Construction
- · Rear-load and cross-dock configurations available
- Off-dock trailer storage available
- · Dock High and Grade Level Loading
- Conveniently located on County Line Road and I-4
- Close proximity to 1 million sf Amazon Distribution Center