

For Lease

Pace/Bell Building

13310 Bel-Red Road Bellevue, WA

Sign Exposure to Bel-Red Rd

Excellent exposure to Bel-Red Rd

Warehouse/storage space

5,768 SF available

Building signage available

Grade level roll-up doors

\$0.50/SF, NNN

NNN expense: \$0.18 PSF

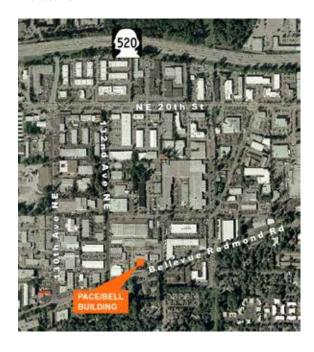
Contact listing agent to tour

DEMOGRAPHICS		
	Population	Avg HH Income
1 mile	9,831	\$109,186
3 miles	105,180	\$111,000
5 miles	214,054	\$124,671

.....



Location



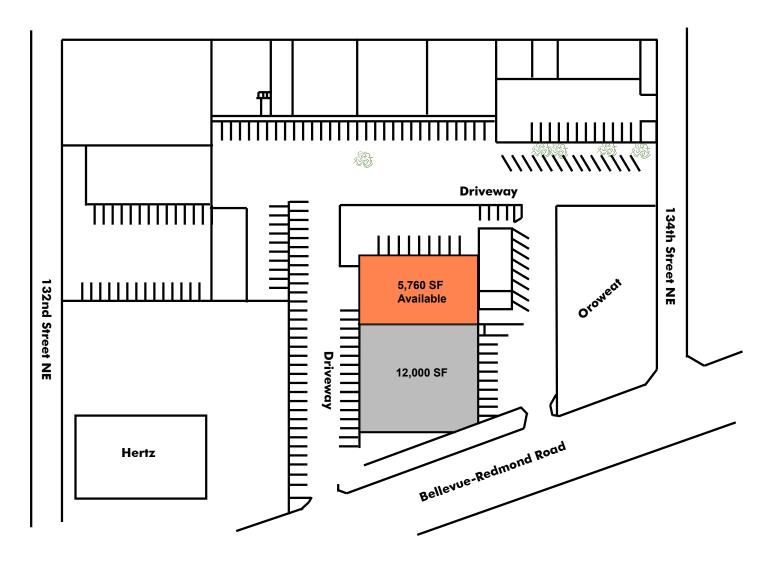
Contact

Dave Bernard 425.450.1103 dbernard@kiddermathews.com

Todd Gauthier 425.450.1118 toddg@kiddermathews.com



Pace/Bell Building

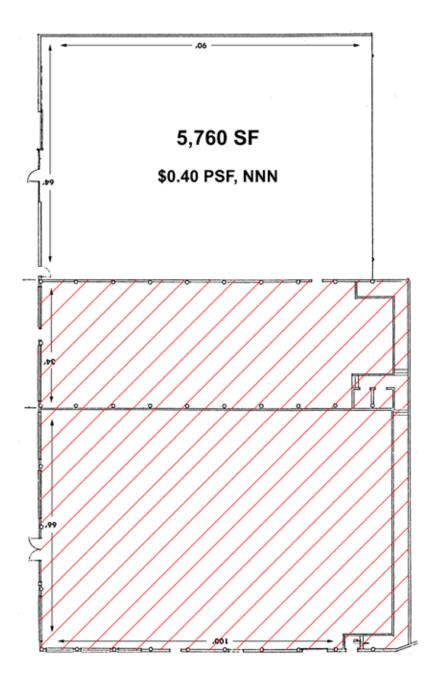


Contact

Dave Bernard 425.450.1103 dbernard@kiddermathews.com **Todd Gauthier** 425.450.1118 toddg@kiddermathews.com



Pace/Bell Building



Contact

Dave Bernard 425.450.1103 dbernard@kiddermathews.com **Todd Gauthier** 425.450.1118 toddg@kiddermathews.com