
FOR LEASE

Airport Logistics Center 4908 W Linebaugh Ave BRAND NEW CLASS A INDUSTRIAL

Available Q4 2021





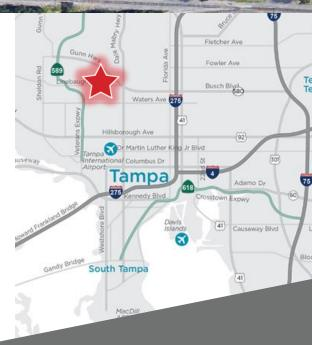
PROPERTY HIGHLIGHTS

- Building Size: 125,400 SF
- Building Type: Rear-Load
- Clear Height: 30'
- Column Spacing: 43'4" x 55'
- Speed Bay Depth: 60'

JOHN JACKSON, SIOR, CCIM Senior Director +1 813 424 3202 John.Jackson@cushwake.com

JT FAIRCLOTH Associate +1 813 204 5362 JT.Faircloth@cushwake.com

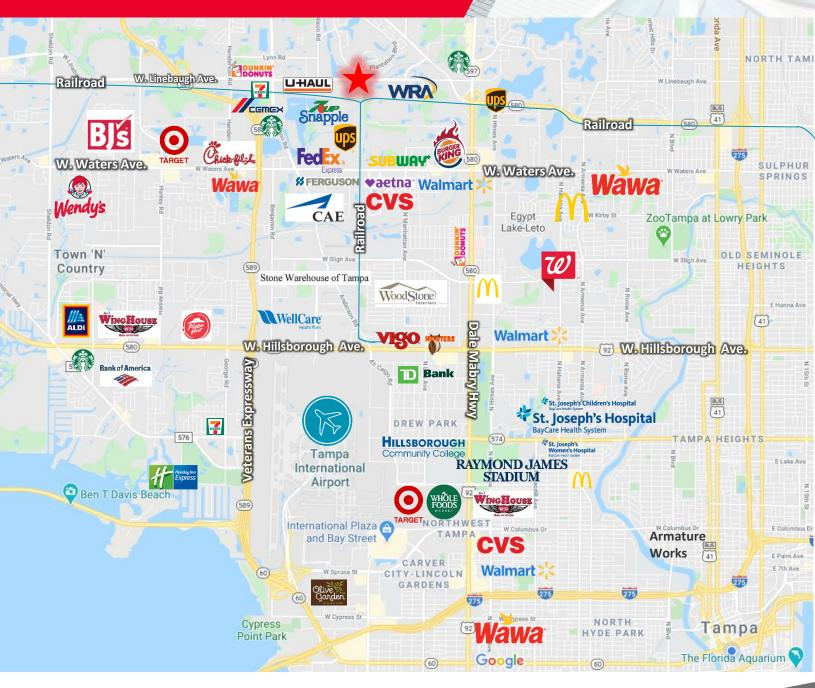
- 2 Oversized Ramps
- Parking: 1.1/1000
- Traffic Light Access
- Truck Court Depth: 130'
- Sprinkler: ESFR



Airport Logistics Center 4908 W Linebaugh Ave.

BRAND NEW CLASS A INDUSTRIAL

FOR LEASE





622202 Quantman & Walefield. All rights reserved. The information contained in this communication is relative conditiontal. This information has been doublened from sources believed to be reliable but has not been verified. No warranty or representation, express to implied, is made as to the condition of the property (or properties) referenced herein or as to the accuracy or completeness of the information contained herein, and same is submitted subject or mores, messions, change of price, rentel or other conditions warrants and the price of the property or properties of the property remembers. All hour informations represent the same outcomes and the price of the property remembers. All hour informations are price in the property in the property remembers. GRANDVIEW PARTNERS

