


1801 Century Park East, Suite 1420 Los Angeles, California 90067 P 310.275.8222 F 310.275.8223 www.cag-re.com License #01876070

Alex Shabani Senior Managing Director Phone: 310.272.7397 Email: alex@cag-re.com Lic: 01352902









SIGNALIZED CORNER OF BEVERLY BLVD AND MONTEBELLO BLVD

801 W. BEVERLY BOULEVARD, MONTEBELLO, CA 90640

Highlights

- Available: Approximately 1,120 Sq Ft
- Freestanding Building
- 7 Parking Spaces
- Lot size: 4,800 SF
- Ideal for Cell Phone, Foot Massage, Title Loans, Hair Salon, Insurance, Tax Office, Takeout Food, Pharmacy and more

Area Amenities

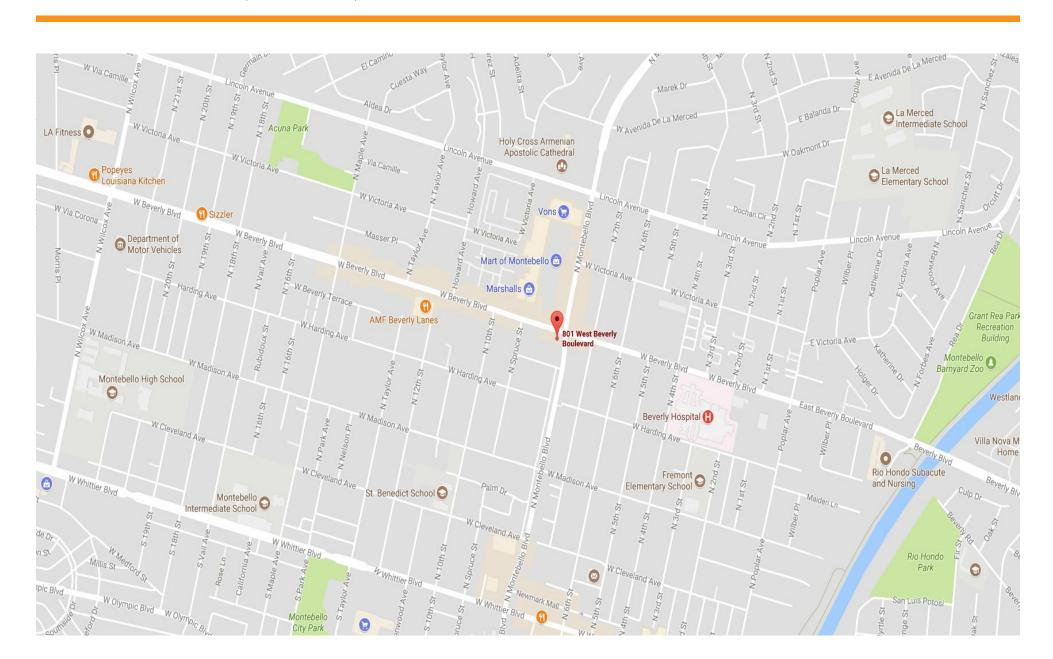
- Prime Montebello Location
- Situated on a Signalized Intersection
- Outstanding Traffic Count
- Excellent Area Demographics
- In Close Proximity to Beverly Medical Hospital. Traffic Average: 50,000 CPD
- Directly Across from Starbucks

These materials are based on information and content provided by others, which we believe are accurate. No guarantee, warranty or representation is made by Commercial Asset Group, Inc. or its personnel. All interested parties must independently verify accuracy and completeness. As well, any projections, assumptions, opinion, or estimates are used for example only and do not represent the current or future performance of the identified property. Your tax, financial, legal and toxic substance advisors should conduct a careful investigation of the property and its suitability for your needs, including land use limitations. The property is subject to prior lease, sale, change in price, or withdrawal from the market without notice.



MAP

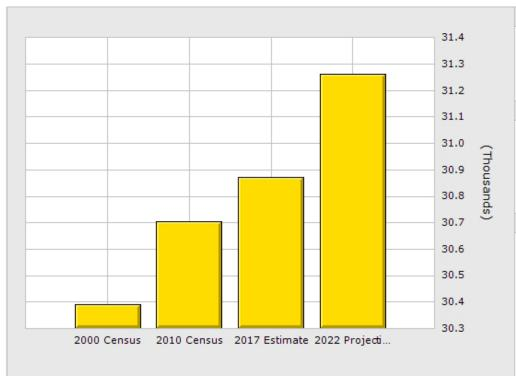
801 W. BEVERLY BOULEVARD, MONTEBELLO, CA 90640





DEMOGRAPHICS

801 W. BEVERLY BOULEVARD, MONTEBELLO, CA 90640



Population	1 Mile	2 Mile	3 Mile
2017 Total Population:	30,871	96,179	199,499
2022 Population:	31,261	97,713	202,611
Pop Growth 2017-2022:	1.26%	1.59%	1.56%
Average Age:	38.50	37.90	38.00
Households			
2017 Total Households:	9,571	28,412	57,327
HH Growth 2017-2022:	1.31%	1.63%	1.59%
Median Household Inc:	\$47,488	\$50,888	\$53,886
Avg Household Size:	3.20	3.40	3.40
2017 Avg HH Vehicles:	2.00	2.00	2.00
Housing			
Median Home Value:	\$488,168	\$435,235	\$434,410
Median Year Built:	1964	1960	1958



For more information, please call.



1801 Century Park East, Suite 1420 Los Angeles, California 90067 Phone 310.275.8222 Fax 310.275.8223 www.cag-re.com License #01876070

Alex Shabani Senior Managing Director Phone: 310.272.7397 Email: alex@cag-re.com Lic: 01352902

These materials are based on information and content provided by others, which we believe are accurate. No guarantee, warranty or representation is made by Commercial Asset Group, Inc. or its personnel. All interested parties must independently verify accuracy and completeness. As well, any projections, assumptions, opinion, or estimates are used for example only and do not represent the current or future performance of the identified property. Your tax, financial, legal and toxic substance advisors should conduct a careful investigation of the property and its suitability for your needs, including land use limitations. The property is subject to prior lease, sale, change in price, or withdrawal from the market without notice.