FOR LEASE

2220 NW Bucklin Hill Road Silverdale, WA 98383





BUCKLIN PLACE

Justin Holmes | Josh Parnell | Jamie Firth

BUCKLIN PLACE is located near Harrison Hospital, Harrison Medical Center a new \$240 Million Dollar Hospital; adding 1,300 Jobs, along with a \$19.35 Million Dollar road improvement to Bucklin Hill now complete! Join Tractor Supply, VCA Animal Hospital, Papa Murphy's, Hair Masters and More!

TENANTS





2220 NW BUCKLIN HILL ROAD:

4,500 SF \$21.00 PSF PLUS NNN

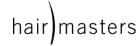
- Former Blockbuster
- End Cap
- Includes Two Pylon Signs
- Space can be demised





			111
	Population	Average HH Income	Daytime Population
Regis - 2018			
Mile 1	5,774	\$85,689	13,825
Mile 3	82,440	\$92,147	52,101
Mile 5	205,738	\$94,999	140,929



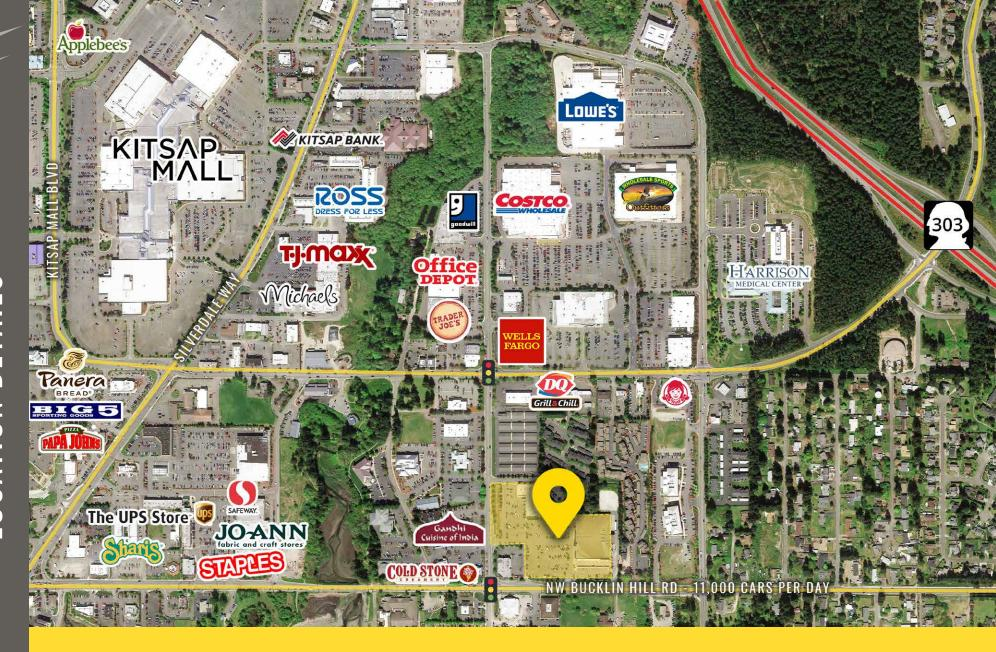














Located moments from HWY 303



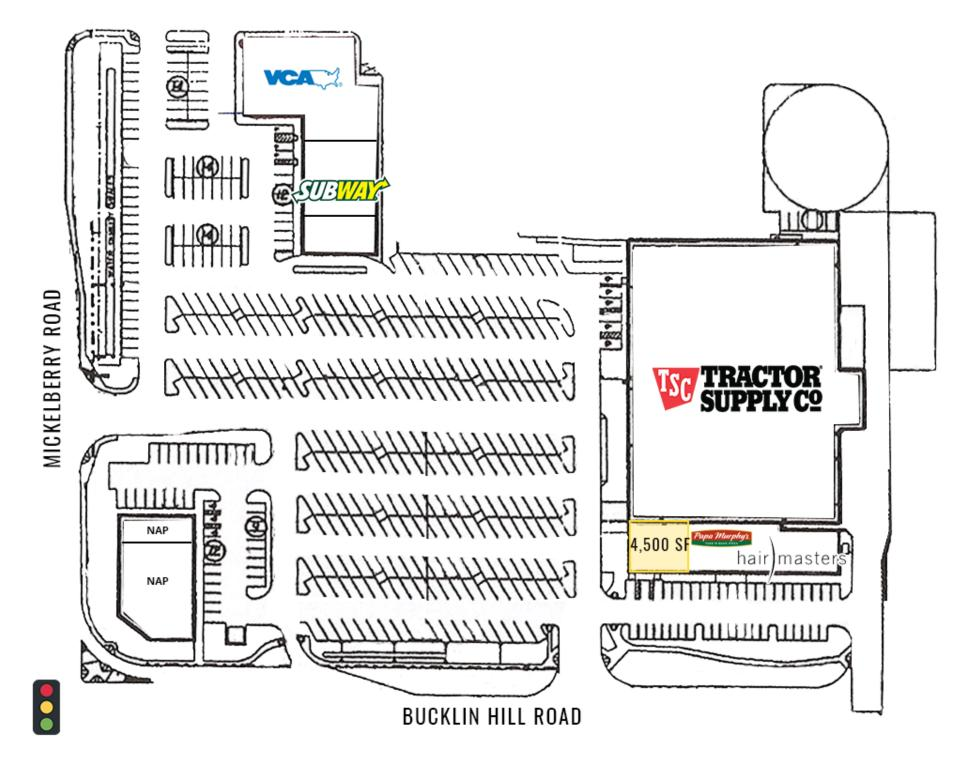
Located in the Silverdale Retail Core



11,000 CPD Bucklin Hill Rd



6,000 CPD Mickleberry Rd









SILVERDALE, **WA** is centrally located on the Kitsap Peninsula, offering excellent views of the Dyes Inlet, scenic trails and award-winning breweries. Silverdale is one of the largest retail shopping complexes outside of Seattle-Tacoma, as well as fantastic small shops, cafes and restaurants to satisfy your taste buds. Silverdale is a great place to start your Peninsula adventure.



