ROSEVILLE COMMONS @ DOUGLAS PLAZA 1701 SANTA CLARA DR., ROSEVILLE, CA



NOW AVAILABLE: ±1,265 SF - ±1,765 SF RETAIL SPACE FOR LEASE



Graham Clemons Dir: 916.677.8182 gclemons@tricommercial.com CalDRE #01326134

Joe Garrison

Dir: 916.677.8146 joe.garrison@tricommercial.com CalDRE #02107849

532 Gibson Drive Suite 200 Roseville, Ca 95678



PROPERTY DETAILS

- Available: ±1,265 SF ±1,765 SF
- Proposed Exterior Remodel
- New Landscaping Plan
- New Building frontage walkways
- Addition of outside patio areas
- Enhanced Building and Monument Signage
- New Paint and Exterior Trim

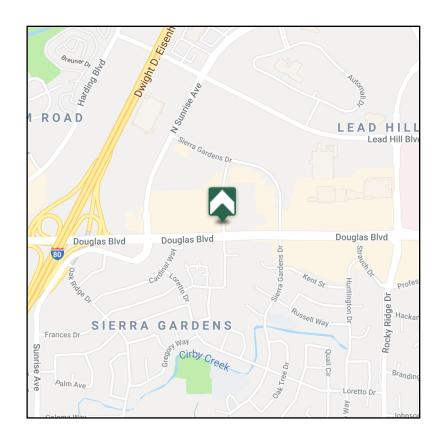
MARKET OVERVIEW

Located at the northwest corner of Douglas Boulevard and Santa Clara Drive, Douglas Plaza is situated in the heart of East Roseville's main retail corridor. Douglas Boulevard serves as the main traffic artery from Interstate 80 to Granite Bay and is traveled by more than ±47,000 cars daily (Source: City of Roseville). Notable tenants that are positioned on the Douglas Boulevard corridor include Walmart, Target, Raley's, The Roesville Automall and Kaiser Permanente Hospital.

This strip center most conveniently serves the affluent communities of East Roseville and Granite Bay and benefits from some of the strongest income and housing demographics in the entire Sacramento region.

Douglas Boulevard has elevated itself to one of the largest suburban office sub-markets in the Sacramento Region with over six million square feet of office space which has resulted in tremendous daytime populations benefiting the retailers located on the Douglas Boulevard Corridor.





TRI Commercial Real Estate Services, 532 Gibson Drive, Suite 200, Roseville, CA 95678

The information in this document was obtained from sources we deem reliable; however, no warranty or representation, expressed or implied, is made as to the accuracy of the information contained herein.

PROPERTY IMAGES





The information in this document was obtained from sources we deem reliable; however, no warranty or representation, expressed or implied, is made as to the accuracy of the information contained herein.

SITE AERIAL



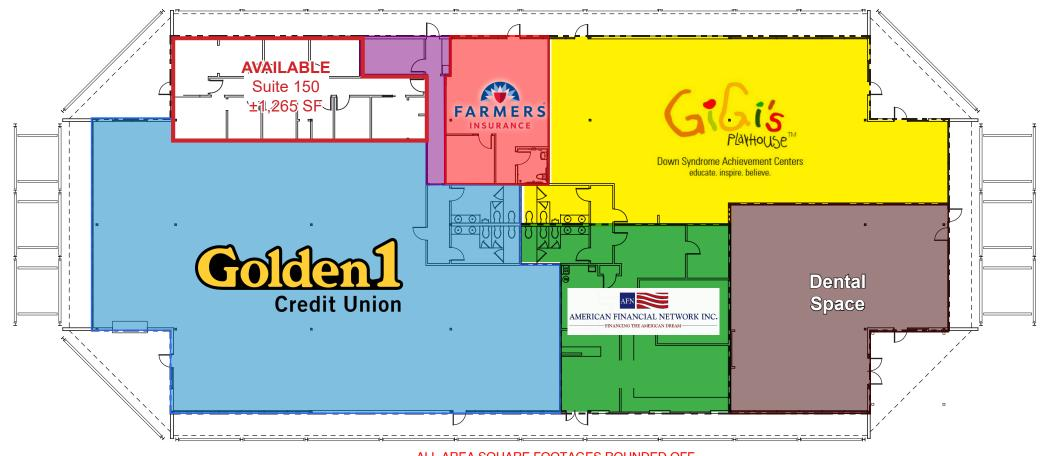
The information in this document was obtained from sources we deem reliable; however, no warranty or representation, expressed or implied, is made as to the accuracy of the information contained herein.

RETAIL AERIAL



The information in this document was obtained from sources we deem reliable; however, no warranty or representation, expressed or implied, is made as to the accuracy of the information contained herein.

FLOOR PLAN

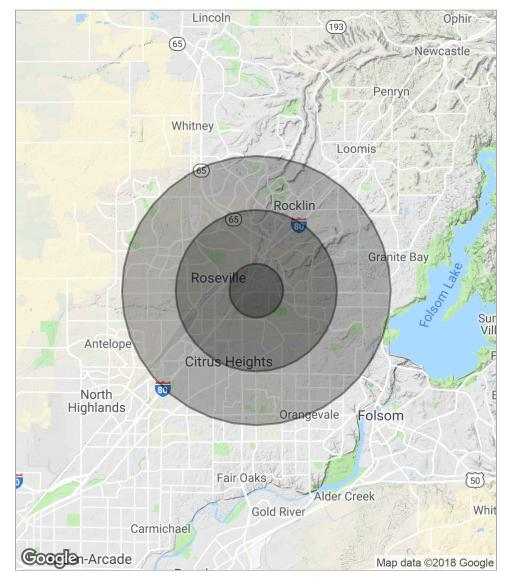


ALL AREA SQUARE FOOTAGES ROUNDED OFF

TRI Commercial Real Estate Services, 532 Gibson Drive, Suite 200, Roseville, CA 95678

The information in this document was obtained from sources we deem reliable; however, no warranty or representation, expressed or implied, is made as to the accuracy of the information contained herein.

DEMOGRAPHICS



| POPULATION | 1 MILE | 3 MILES | 5 MILES |
|--|-----------|-----------|-----------|
| Total population | 10,390 | 97,163 | 265,342 |
| Median age | 40.3 | 37.5 | 36.3 |
| Median age (Male) | 32.0 | 35.2 | 34.5 |
| Median age (Female) | 44.2 | 39.6 | 38.3 |
| HOUSEHOLDS & INCOME | 1 MILE | 3 MILES | 5 MILES |
| Total households | 4,516 | 38,597 | 101,005 |
| # of persons per HH | 2.3 | 2.5 | 2.6 |
| Average HH income | \$74,782 | \$81,372 | \$82,612 |
| Average house value | \$374,506 | \$414,398 | \$411,439 |
| ETHNICITY (%) | 1 MILE | 3 MILES | 5 MILES |
| Hispanic | 16.3% | 14.0% | 14.2% |
| RACE (%) | | | |
| White | 89.0% | 83.8% | 82.6% |
| Black | 0.9% | 1.3% | 2.3% |
| Asian | 3.7% | 6.3% | 6.1% |
| Hawaiian | 0.1% | 0.3% | 0.3% |
| American Indian | 0.1% | 1.0% | 0.8% |
| Other | 2.6% | 4.3% | 4.5% |
| * Demographic data derived from 2010 US Census | | | |

* Demographic data derived from 2010 US Census

The information in this document was obtained from sources we deem reliable; however, no warranty or representation, expressed or implied, is made as to the accuracy of the information contained herein.