



## 9620 STATE AVENUE:

## 13,614 SF \$12.00 PSF PLUS NNN

- Co-Tenant with Grocery Outlet
- Pylon Sign Available on State Avenue
- Abundant Parking
- Adjacent to Coastal Farm and Ranch





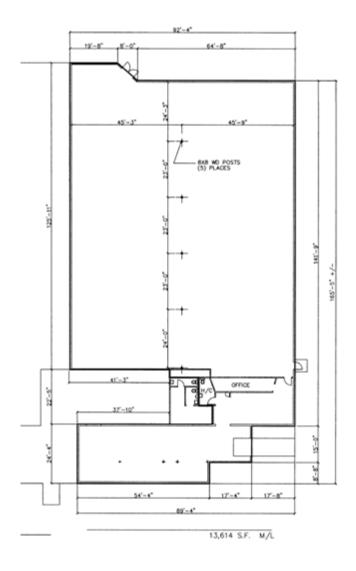


Population	Average HH Income
i opalation	/ werage in intoonic

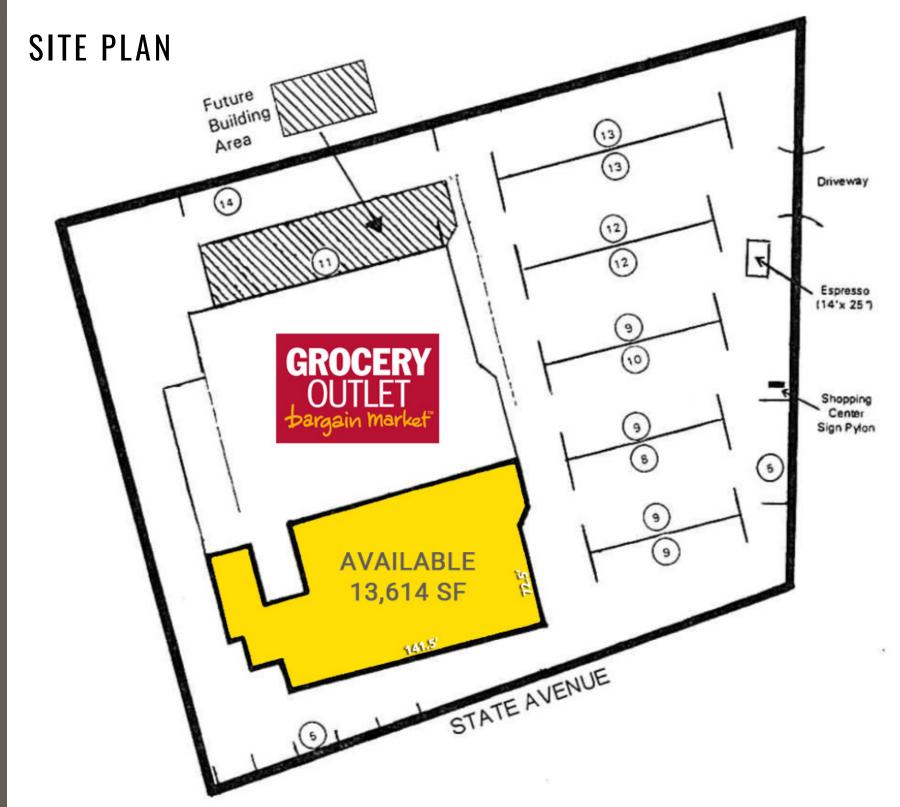
**Daytime Population** 

Regis - 2019			
Mile 1	9,265	\$82,804	9,161
Mile 3	54,698	\$93,937	20,576
Mile 5	84,072	\$957,668	29,480

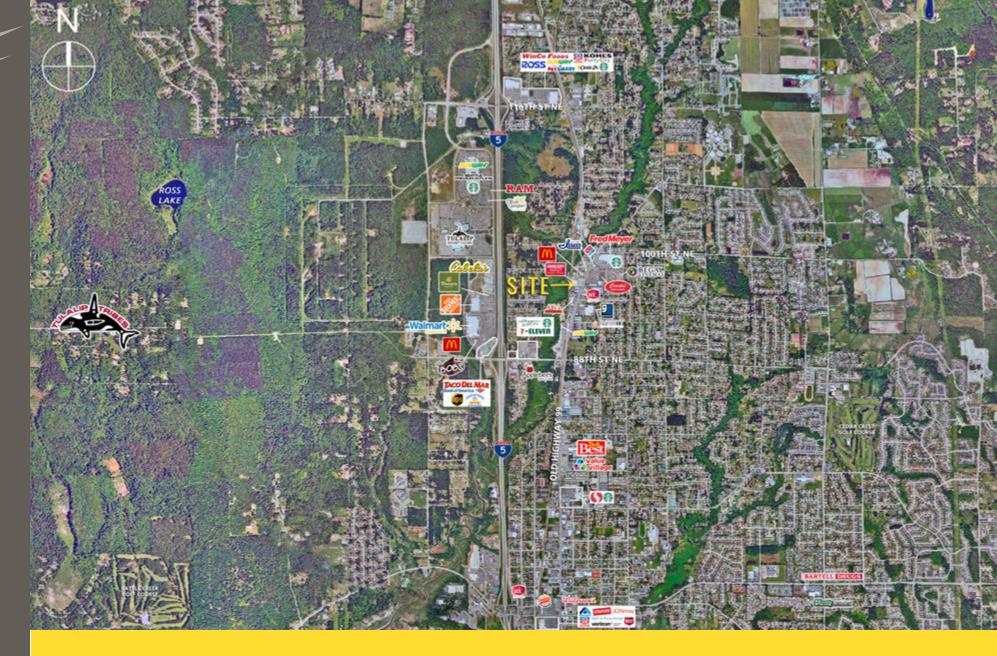
## FLOOR PLAN













Boeing Expanding 1M SF in Snohomish County



Located Minutes from Interstate 5



25,399 ADT State Avenue



Centrally Located in the Retail Core





MARYSVILLE, WA Is Snohomish County's 2nd largest city committed to improving the community's prosperity & livability through fostering an economic climate conducive to business. Great neighborhoods; year-round recreational opportunities & events; active, engaged community members who enjoy the great outdoors that epitomizes the Pacific Northwest lifestyle. Marysville also has a lively economic business climate that blends small business, corporate headquarters, aero space companies, light industrial & manufacturing.



