





















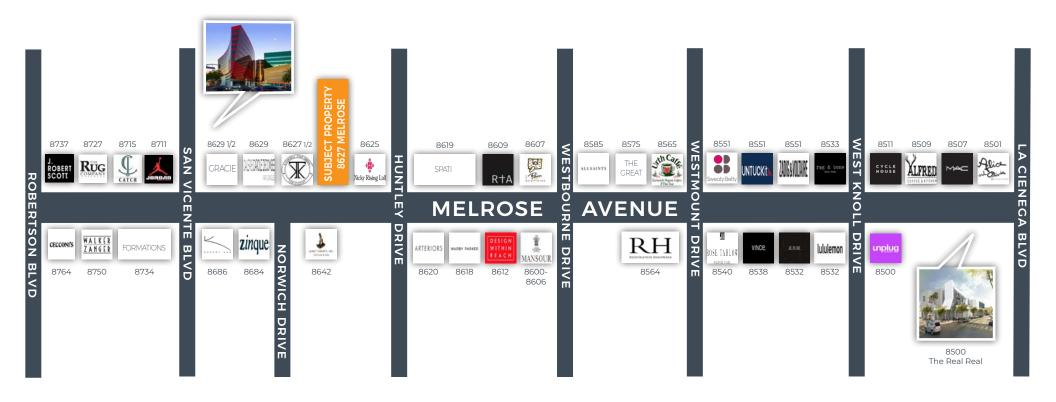








## STREET MAP




# FLOOR PLAN



These materials are based on information and content provided by others, which we believe are accurate. No guarantee, warranty or representation is made by Commercial Asset Group, Inc. or its personnel. All interested parties must independently verify accuracy and completeness. As well, any projections, assumptions, opinion, or estimates are used for example only and do not represent the current or future performance of the identified property. Your tax, financial, legal and toxic substance advisors should conduct a careful investigation of the property and its suitability for your needs, including land use limitations. The property is subject to prior lease, sale, change in price, or withdrawal from the market without notice.

# AERIAL















## DEMOGRAPHICS

TOTAL POPULATION

1 MILE: 43,842

3 MILE: 266,570

5 MILE: 835,659

AVERAGE HOUSEHOLD INCOME

1 MILE: \$80,387

3 MILE: \$75,754

5 MILE: \$59,095

MEDIAN AGE

1 MILE: 42.70


3 MILE: 40.50

5 MILE: 38.70

WALK SCORE

94





#### **DAVID ASCHKENASY**

EXECUTIVE VICE PRESIDENT P 310.272.7381 E DAVIDA@CAG-RE.COM LIC. 01714442

## **JEREMY WINTNER**

DIRECTOR
P 310.272.7390
E JEREMY@CAG-RE.COM
LIC. 02062054

### **COMMERCIAL ASSET GROUP**

1801 CENTURY PARK EAST, STE 1550 LOS ANGELES, CA 90067 P 310.275.8222 F 818.385.1470 WWW.CAG-RE.COM LIC. 01876070