LANSING LANE PROPERTY EXCLUSIVE LISTING | 0 LANSING LANE | MIDDLETON, IDAHO



LOCATION Property is located on the west side of Lansing Lane approximately 1/4 mile south of the intersection of Lansing Lane and Purple Sage

PARCEL R3759500000

SIZE \pm 69.885 acre parcel offered for sale as two homesites or development parcels.

- Parcel 1 (SE1/4 NE1/4): ±34.943 acres
- Parcel 2 (SW1/4 NE1/4): ±34.942 acres

Property is also available to purchase as one parcel for a single homesite or development.

COMMENTS

- Property surrounded by residential development
- Incredible opportunity for potential future development
- Paved road frontage

Tyler Johnson | tjohnson@landadvisors.com 3597 E Monarch Sky Ln, Suite F-240, Meridian, ID 83646 ph. 208.866.3579 | www.landadvisors.com

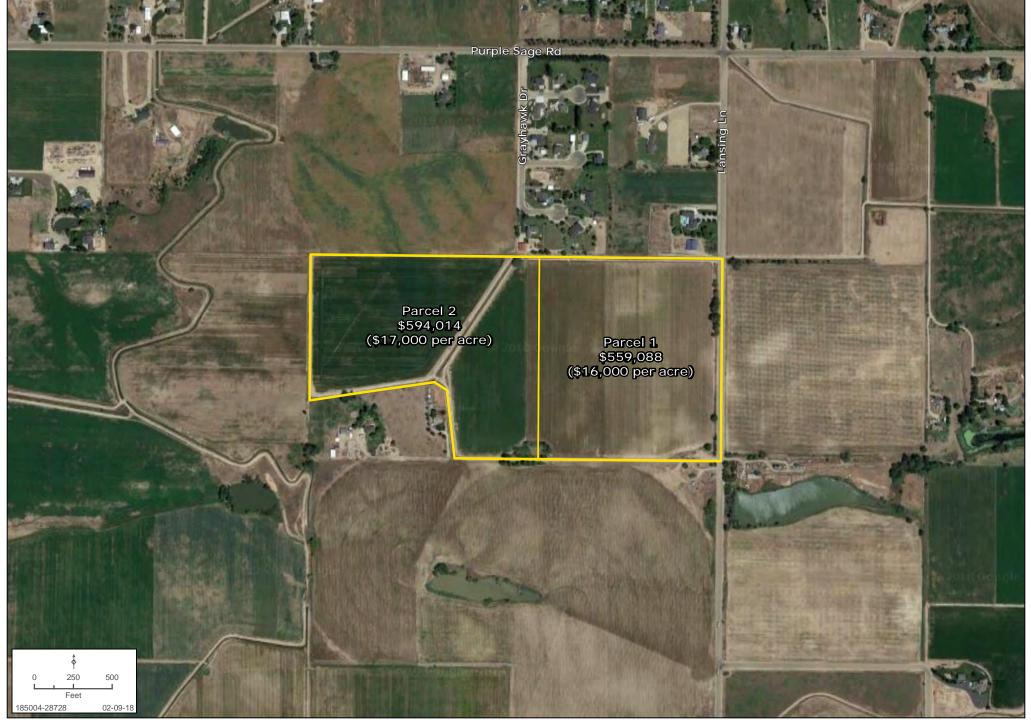




PROPERTY DETAIL MAP

Tyler Johnson | 208.866.3579 | www.landadvisors.com



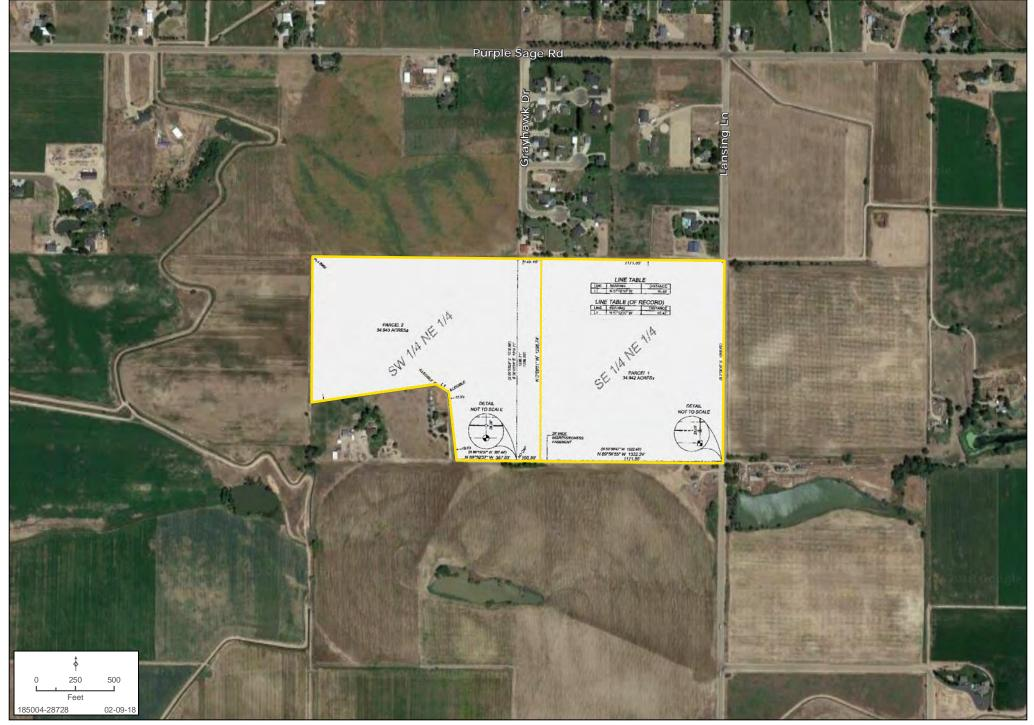


While the Land Advisors® Organization makes every effort to provide accurate and complete information, there is no warranty, expressed or implied, as to the accuracy, reliability or completeness of furnished data. This information can not be reproduced in part or whole without prior written permission. © 2016 The Land Advisors Organization. All rights reserved.

OVERLAY MAP

Tyler Johnson | 208.866.3579 | www.landadvisors.com



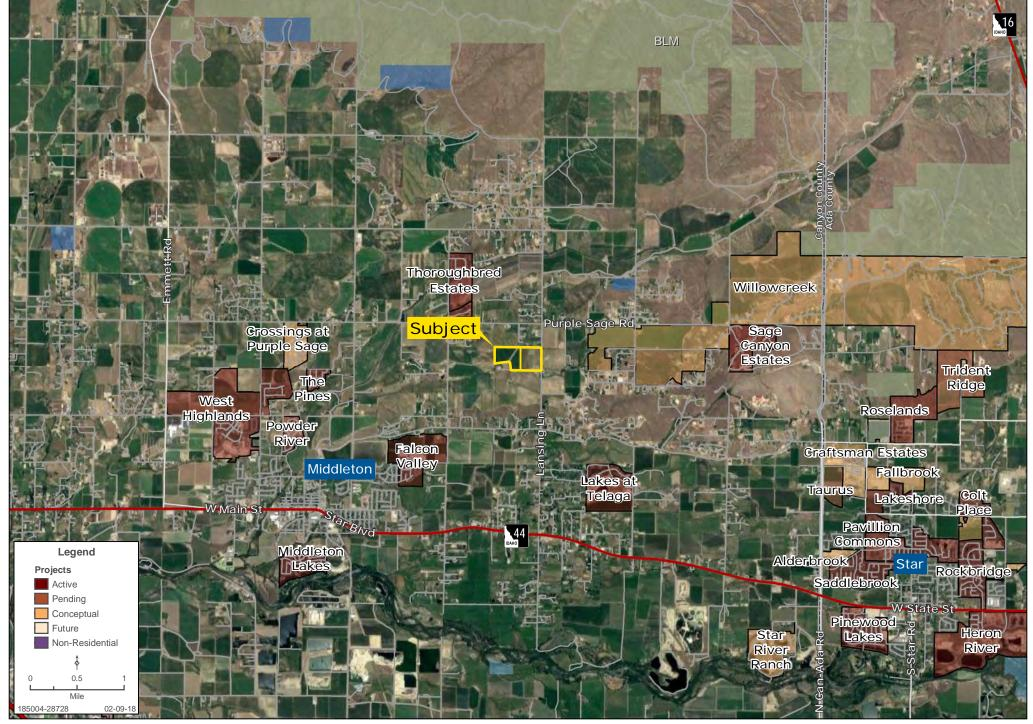


While the Land Advisors® Organization makes every effort to provide accurate and complete information, there is no warranty, expressed or implied, as to the accuracy, reliability or completeness of furnished data. This information can not be reproduced in part or whole without prior written permission. © 2016 The Land Advisors Organization. All rights reserved.

SURROUNDING DEVELOPMENT MAP

Tyler Johnson | 208.866.3579 | www.landadvisors.com



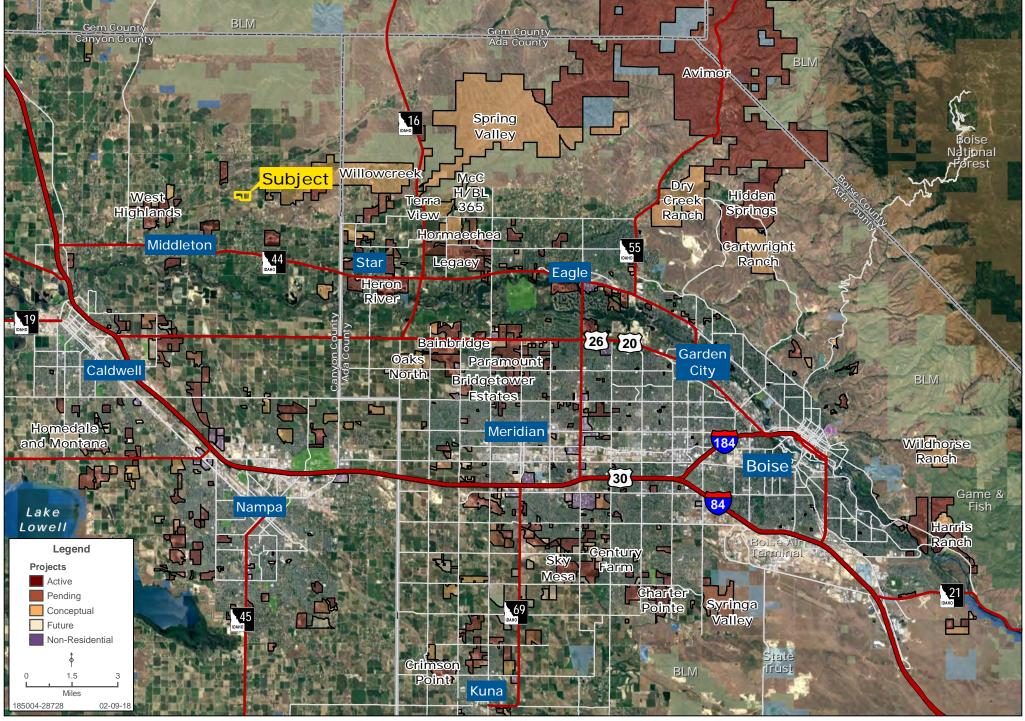


While the Land Advisors® Organization makes every effort to provide accurate and complete information, there is no warranty, expressed or implied, as to the accuracy, reliability or completeness of furnished data. This information can not be reproduced in part or whole without prior written permission. © 2016 The Land Advisors Organization. All rights reserved.

REGIONAL MAP

Tyler Johnson | 208.866.3579 | www.landadvisors.com





While the Land Advisors Organization makes every effort to provide accurate and complete information, there is no warranty, expressed or implied, as to the accuracy, reliability or completeness of furnished data. This information can not be reproduced in part or whole without prior written permission. © 2016 The Land Advisors Organization. All rights reserved.

PROPERTY ILLUSTRATION



