

INCREDIBLE RETAIL OPPORTUNITY

15,000+ SF LOCATED AT THE CENTER OF BROOKLYN'S RETAIL AND ENTERTAINMENT HUB












ATLANTIC TERMINAL AERIAL



SPACE DETAILS

AVAILABLE SPACES					
	STREET LEVEL	2ND LEVEL	FRONTAGE	CEILING HT.	DIVISIBLE
SPACE A	100 SF		17'9"	24'	NO
SPACE B	3,555 SF		55'8"	24'	YES
SPACE C	5,000 SF		43'7"	24'	YES
SPACE D	1,200 SF		38'10"	24'	NO
SPACE E		2,510 SF	18'0"	24'	NO
SPACE F		3,500 SF	16'6"	24'	NO

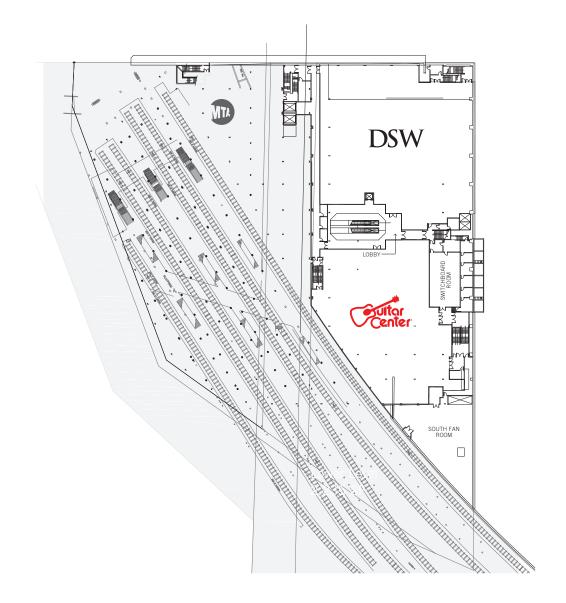
POSSESSION:LEASE TYPE:ASKING RENTS:ImmediateDirectUpon Request

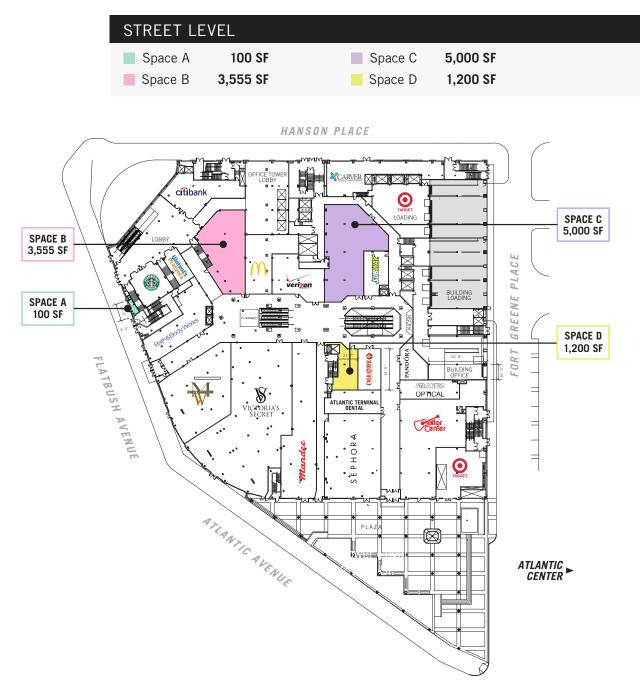
COMMENTS

- Located at the intersection of Atlantic Avenue and Flatbush Avenue, Atlantic
 Terminal is a three-story 371,000 square foot complex visited by 20 million
 shoppers annually, and features premier brands such as Target, Uniqlo, Sephora,
 DSW and Victoria's Secret, to name a few. Adding to the already dense daytime
 population is 400,000 square feet of fully occupied office space constructed
 above the Atlantic Terminal complex.
- Atlantic Terminal is connected by a skybridge to Atlantic Center, a 394,000 square foot shopping center with multiple national brand anchors, including Marshall's, Best Buy, Burlington Coat Factory and Stop 'N Shop.
- Located directly across the street from Barclays Center, home of the NBA Brooklyn Nets and NHL New York Islanders, Barclays Center is one of the highest-grossing event venues in the country with over 250 events annually and 2.5 million+ annual visitors.
- With unmatched access to transportation, Atlantic Terminal is situated above New York City's third largest transit hub with over 24 million passengers annually, and is accessible by the Long Island Rail Road; the 2, 3, 4, 5, B, D, N, Q, R and W subway trains; and the B41, B45, B63, B65 and B67 bus lines. There is also an on-site 650-space parking garage.
- At the epicenter of Brooklyn's hip Fort Greene neighborhood, Atlantic Terminal
 is in immediate proximity to 120,000 workers, 60,000 college students, 1,500
 tech/innovation companies, 3,800 hotel rooms and over 3 million square feet
 of new commercial space under construction. It is also adjacent to Pacific Park,
 a 22-acre mixed-use development which will boast 6,400 residential units in
 15 brand new towers.

FLOORPLANS

LOWER LEVEL

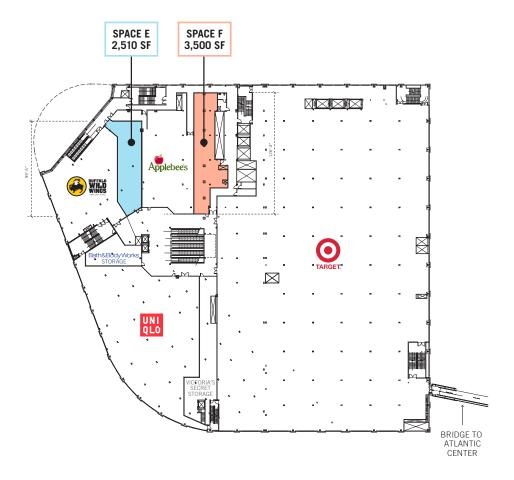




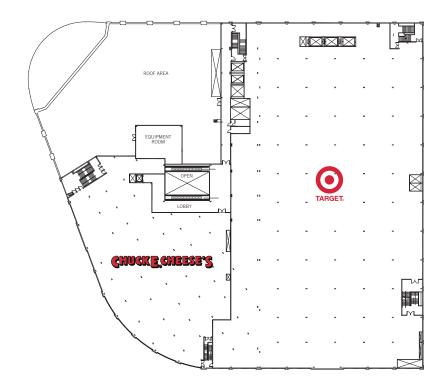
FLOORPLANS

2ND LEVEL

■ Space E **2,510 SF** ■ Space F **3,500 SF**



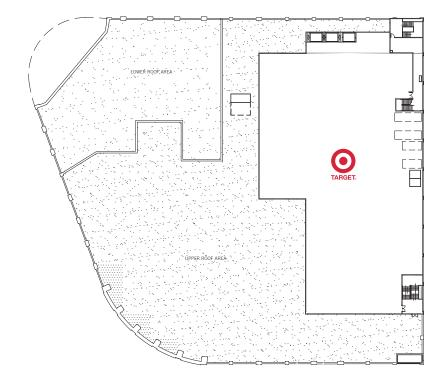
3RD LEVEL






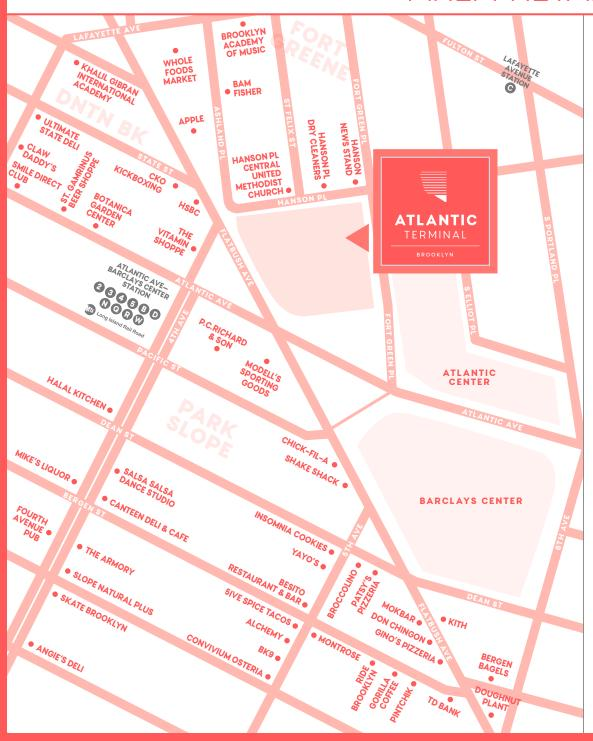
FLOORPLANS

4TH LEVEL





AREA RETAILERS / AREA STATS



NEIGHBORING RETAILERS INCLUDE:

WHOLE FOODS BURLINGTON COAT FACTORY P.C. RICHA

APPLE AUNTIE ANNE'S

OLD NAVY WETZEL'S PRETZELS

PARTY CITY MARSHALLS

BEST BUY PARTY CITY

STOP & SHOP BAM

P.C. RICHARD & SONS

DOUGHNUT PLANT

SHAKE SHACK

CHICK-FIL-A

THE VITAMIN SHOPPE

TD BANK



SHOPPERS VISIT
ATLANTIC TERMINAL
ANNUALLY

18% EARN \$125K+

WITHIN
1/3 MILE RADIUS



RADIUS

ANNUALLY
24 MILLION

PASSENGERS PASS THROUGH ATLANTIC TERMINAL/ BARCLAYS CENTER STATION (MTA AND LIRR LINES)



PLEASE CONTACT US FOR RETAIL LEASING INQUIRIES:

Diana D. Boutross

212 841 5097

DIANA.BOUTROSS@CUSHWAKE.COM

Alan Schmerzler

212 841 5930

ALAN.SCHMERZLER@CUSHWAKE.COM

Ian Lerner

212 841 5948

IAN.LERNER@CUSHWAKE.COM

Brandon L. Singer

212 841 7837

BRANDON.SINGER@CUSHWAKE.COM



