



106TH & CANYON ROAD

Tim Weber | Don Whittles | Blake Weber

## GROUND LEASE OR BUILD TO SUIT

**7980000160** FRONT PARCEL 0.41 ACRES/ 17,859 SF (FORMER CAR WASH)

**7980000151**BACK PARCEL 0.48 ACRES/ 20,700 SF

## 5,760 SF BUILDING FOR LEASE \$16.00 PSF PLUS NNN



- Located just off Highway 512
- Adjacent to Wilco Farm Stores which draws shoppers from all over Pierce County
- Nestled betweeen Tacoma and Puyallup major shopping hubs

	\$	
Population	Average HH Income	Daytime Population
6,378	\$85,949	4,641
54,342	\$95,154	32,605
236,825	\$84,317	135,877
	6,378 54,342	Population Average HH Income 6,378 \$85,949 54,342 \$95,154

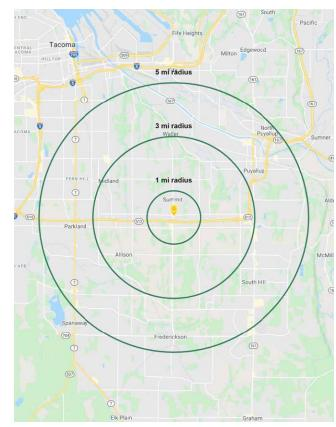























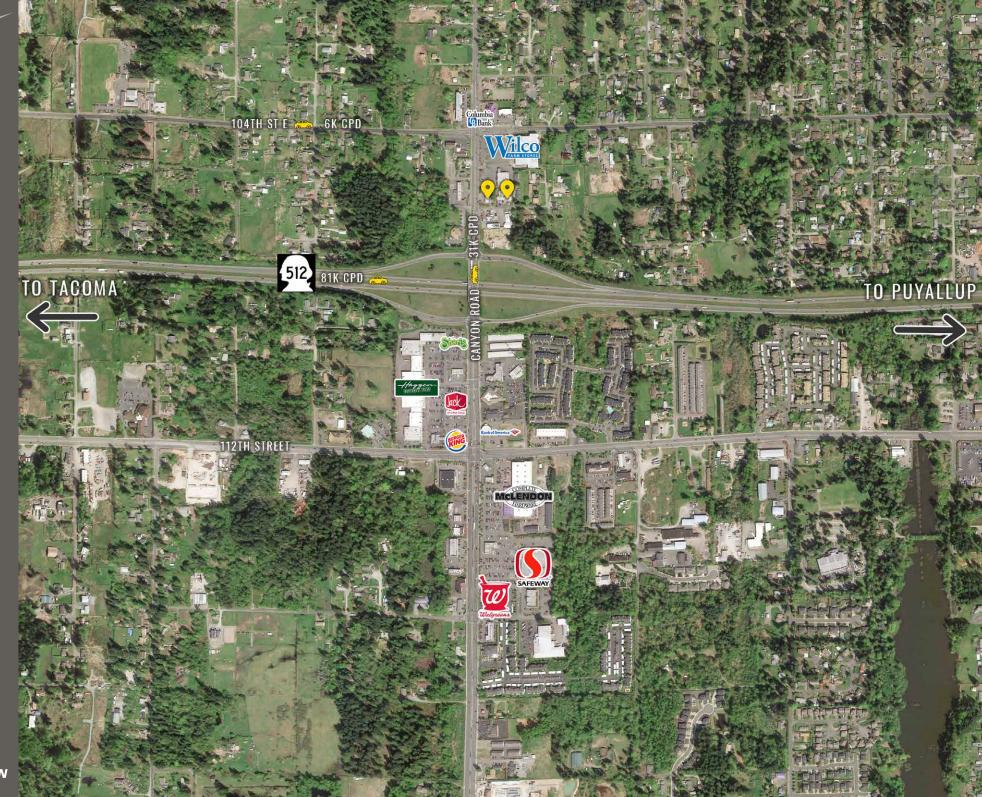




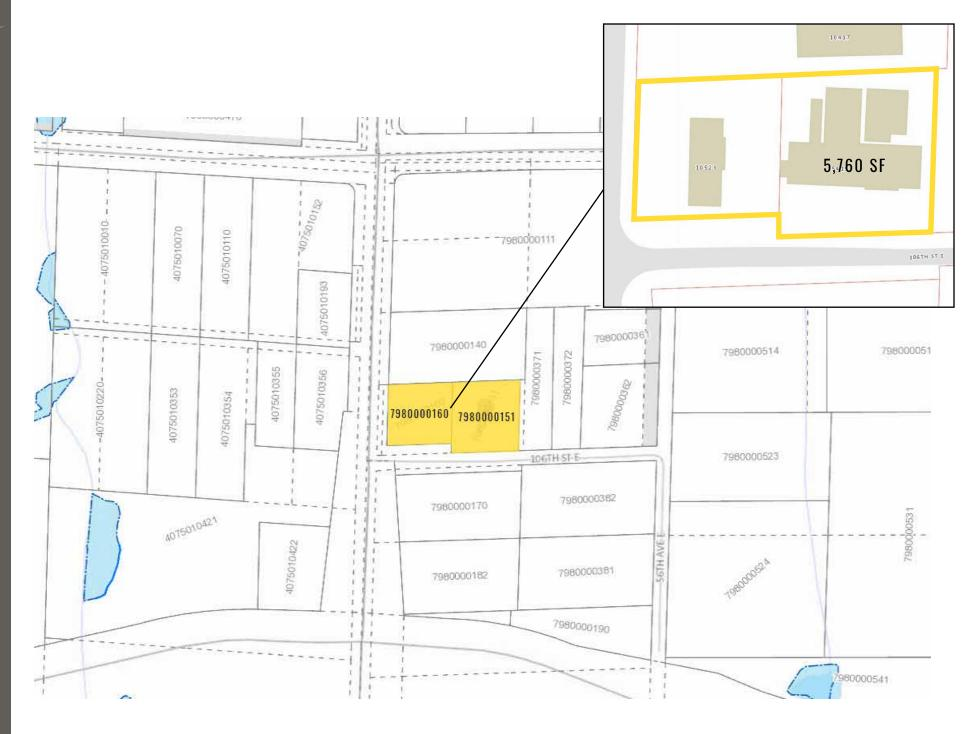




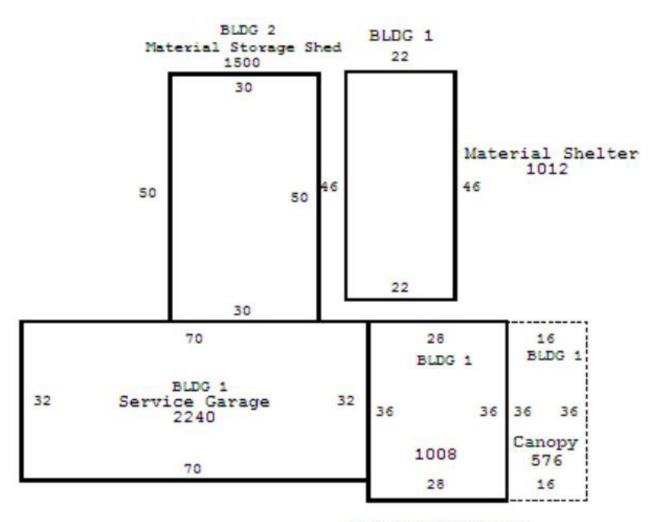












Storage Warehouse





