

FOR LEASE







3,436+/- SF Available For Lease - New Construction in Magnolia Village, Leland, North Carolina. Located in the heart of Leland this brand new single story multi-tenant office building offers 3,436+/- SF in shell condition and ready for your business to make improvements/upfit specific to your operation's needs.

The building is part of the commercial subdivision of the Master Planned Magnolia Greens Community and surrounded by 1000 homes and a mixture of both retail, office and other services.

The new building features 48 total parking spaces, 11 ft ceiling heights on the interior of the space, windows on two front facing walls, signage, modern aesthetic and is anchored by Cook Periodontics.

Long term leases will be considered that include an upfit allowance consistent with Tenant's lease terms.

The 3,436+/- SF suite can be subdivided into a 2,200 SF+/- space or a 1,718 SF space.

1217 Magnolia Village Way Leland, NC 28451

| CENTER NAME | Magnolia Village | | |
|-----------------|-------------------|--|--|
| SUITE | 200 | | |
| LEASE RATE | \$27.00 Annual/yr | | |
| SPACE AVAILABLE | 1,718 - 3,436 SF* | | |
| BUILDING SIZE | 7,025 SF* | | |
| LEASE TYPE | NNN | | |
| LEASE TERMS | 5 Years | | |
| BUILDING STATUS | Existing | | |
| YEAR BUILT | 2022 | | |
| ACREAGE | 0.92 Acres* | | |
| TOTAL PARKING | 48 Spaces | | |
| OCCUPANCY TYPE | Multi-tenant | | |
| NUMBER OF UNITS | 2 | | |
| BUILDING CLASS | А | | |
| ZONED | LEPUD | | |

^{*}The land acreage and/or building square footage was obtained from the County's Geographical Information System or other electronic resources. For exact square footage and/or acreage, we recommend that prior to purchase, a prospective Buyer/Tenant obtain a boundary survey or have the building measured professionally.









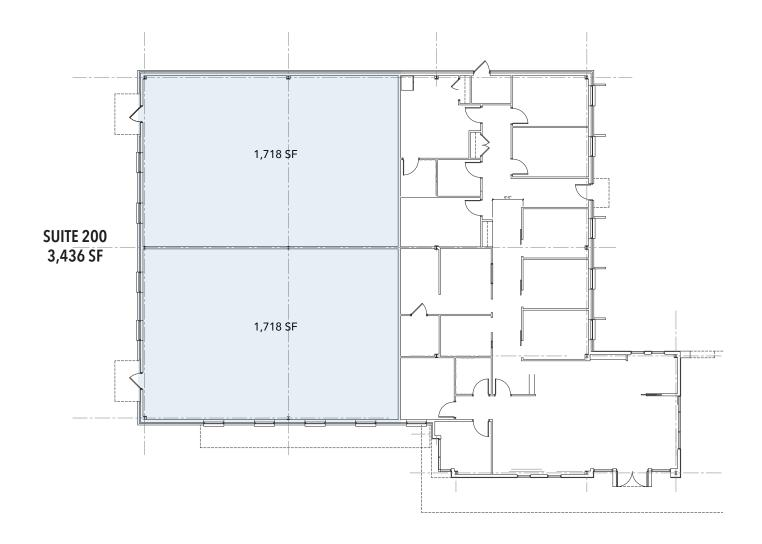




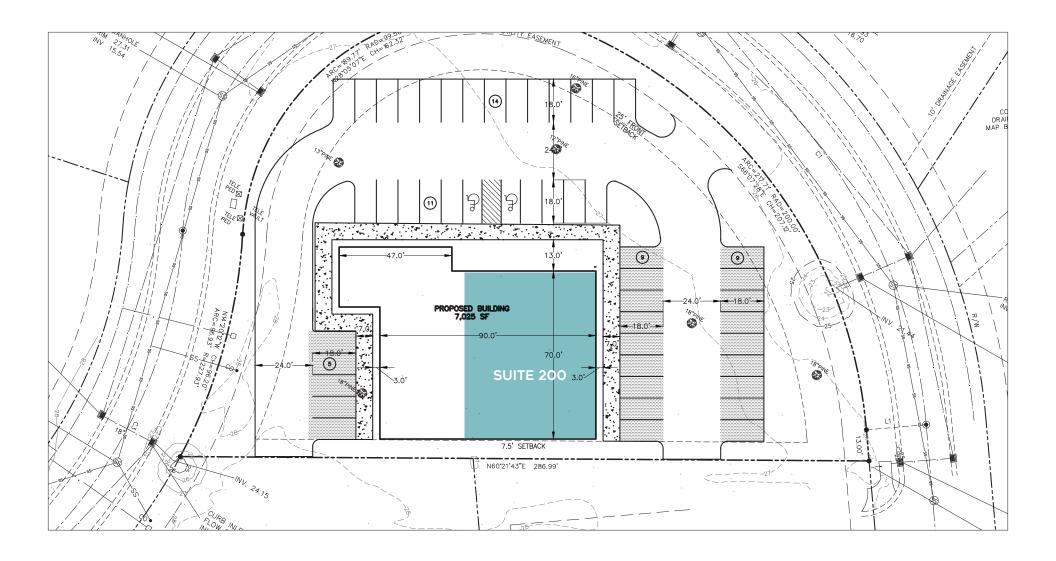




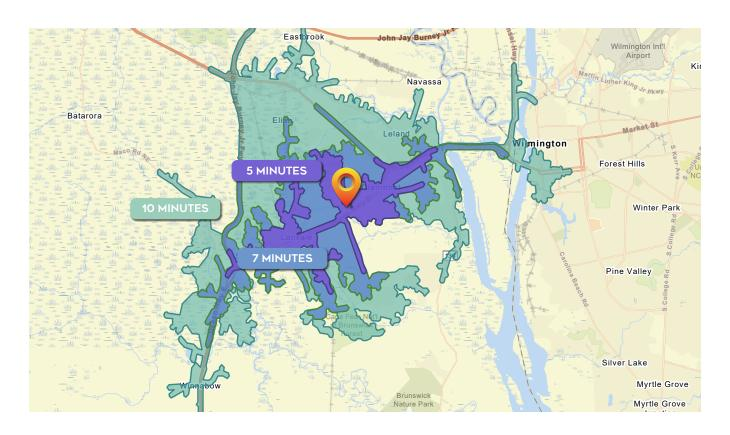












| DEMOGRAPHICS | 5 MINUTES | 7 MINUTES | 10 MINUTES |
|-------------------|-----------|-----------|------------|
| Total Population | 4,078 | 12,918 | 29,481 |
| Average Age | 38.9 | 42.1 | 41.2 |
| Households | 1,934 | 5,742 | 12,866 |
| Average HH Size | 2.11 | 2.25 | 2.28 |
| Median HH Income | \$89,476 | \$87,765 | \$81,068 |
| Average HH Income | \$110,531 | \$111,618 | \$104,420 |
| Per Capita Income | \$51,454 | \$49,988 | \$46,702 |

Source: Esri forecasts for 2022 and 2027. U.S. Census Bureau 2010 decennial Census data converted by Esri into 2020 geography.



TYLER PEGG

910 512 3550 tyler.pegg@scpcommercial.com **CODY CRESS**

910 409 8421 cody.cress@scpcommercial.com

SUN COAST PARTNERS COMMERCIAL

1430 Commonwealth Drive, Suite 102 Wilmington, NC 28403 910 350 1200 | scpcommercial.com





