
WILLIAMSBURG, BROOKLYN RETAIL OPPORTUNITIES

25



AFTER REVOLUTIONIZING FOOD, MUSIC, AND ART, WILLIAMSBURG IS TAKING ON RETAIL — AND IT'S ALL HAPPENING AT 25 KENT.







FROM A LOCAL WEEKEND STROLL TO A TOP TOURIST DESTINATION, 25 KENT IS BROOKLYN'S NEWEST SHOPPING HUB.





MARKET DEMOGRAPHIC AT A GLANCE

Distanc

Populat

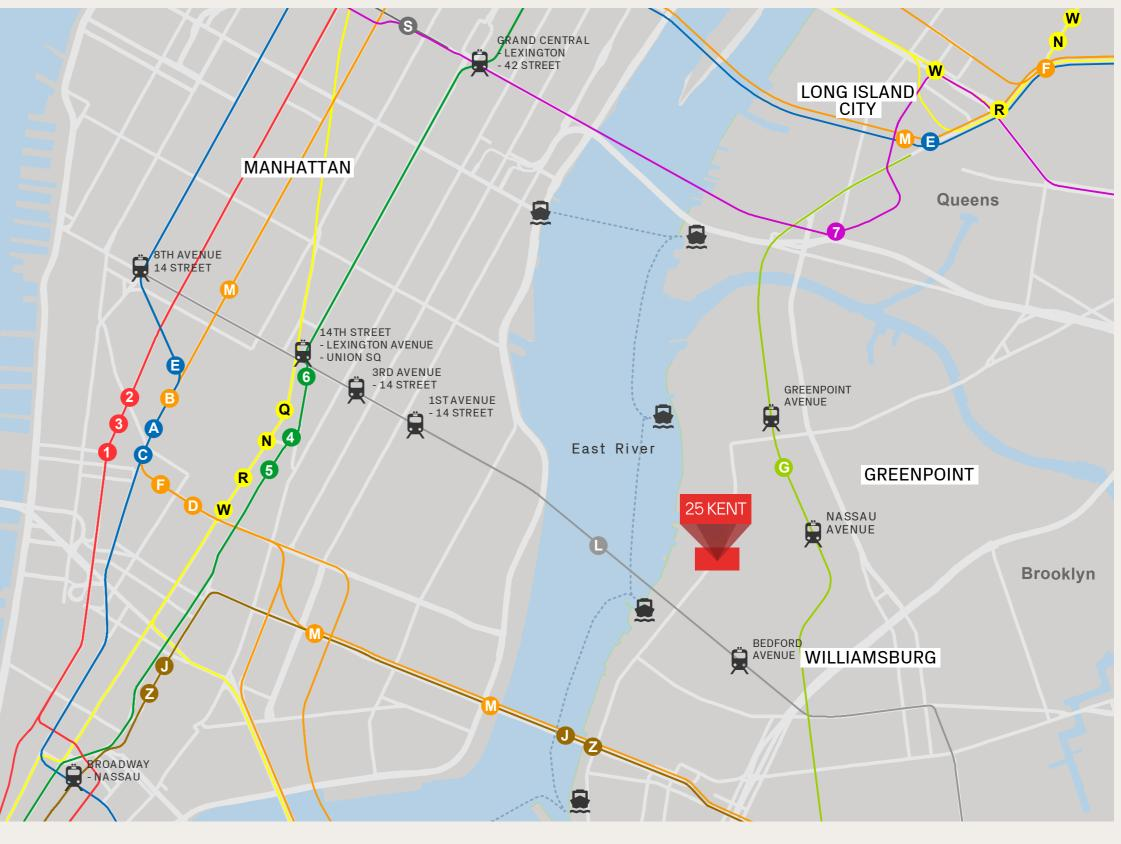
Average Househo Income

Ce (walk)	10 minutes	15 minutes	20 minutes
tion	25,283	49,164	90,949
e old	\$161,367	\$138,916	\$126,493

TRANSPORTATION

FROM WILLIAMSBURG TO

SUBWAY Just a quick 8 minute walk from the L train, 25 Kent is located at the first stop in Brooklyn just minutes	GRAND CENTRAL TERMINAL 4 5 6 7	EIGHTH AVENUE & 14TH STREET ACEE	UNION SQUARE STATION 4 5 6 L N Q R W	FULTON CENTER 4 5 A C J Z 2 3
from Manhattan.	27 minutes	20 minutes	18 minutes	32 minutes
K WALK	DISTANCE	10 MINUTES	15 MINUTES	20 MINUTES
Walking distance from	POPULATION	20,312	44,261	74,749
a variety of Brooklyn neighborhoods and thousands of people with high household incomes.	HOUSEHOLD INCOME	\$123,227	\$106,925	\$97,566
FERRY	WALL STREET/ PIER 11	EAST 34TH STREET	LONG ISLAND CITY	
North Williamsburg's ferry is an alternative transportation providing easy access to and from Manhattan, Brooklyn and Queens.	28 minutes	15 minutes	12 minutes	



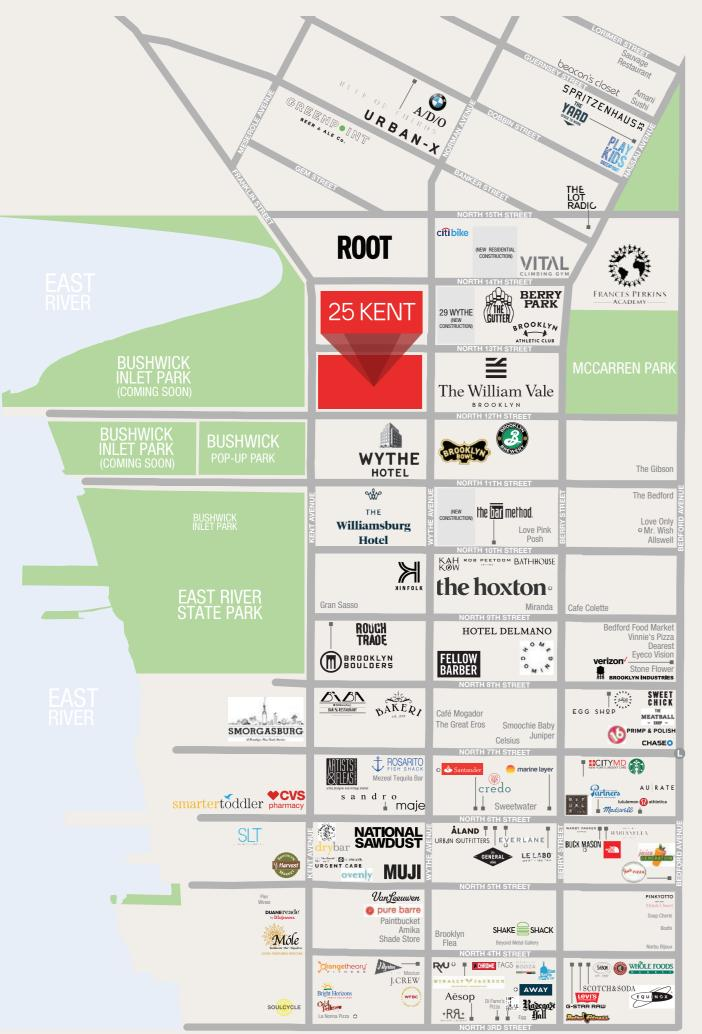
TRANSPORTATION MAP KEY



25 KENT AVENUE













Add your footprint to the biggest and most revolutionary names that have made their home in Williamsburg. From Apple and Supreme to Smorgasburg and the William Vale, there's a reason everyone's moving to Brooklyn. Be a part of the reason everyone's headed to 25 Kent.









A HOME FOR INNOVATION IN NYC'S MOST INNOVATIVE NEIGHBORHOOD.

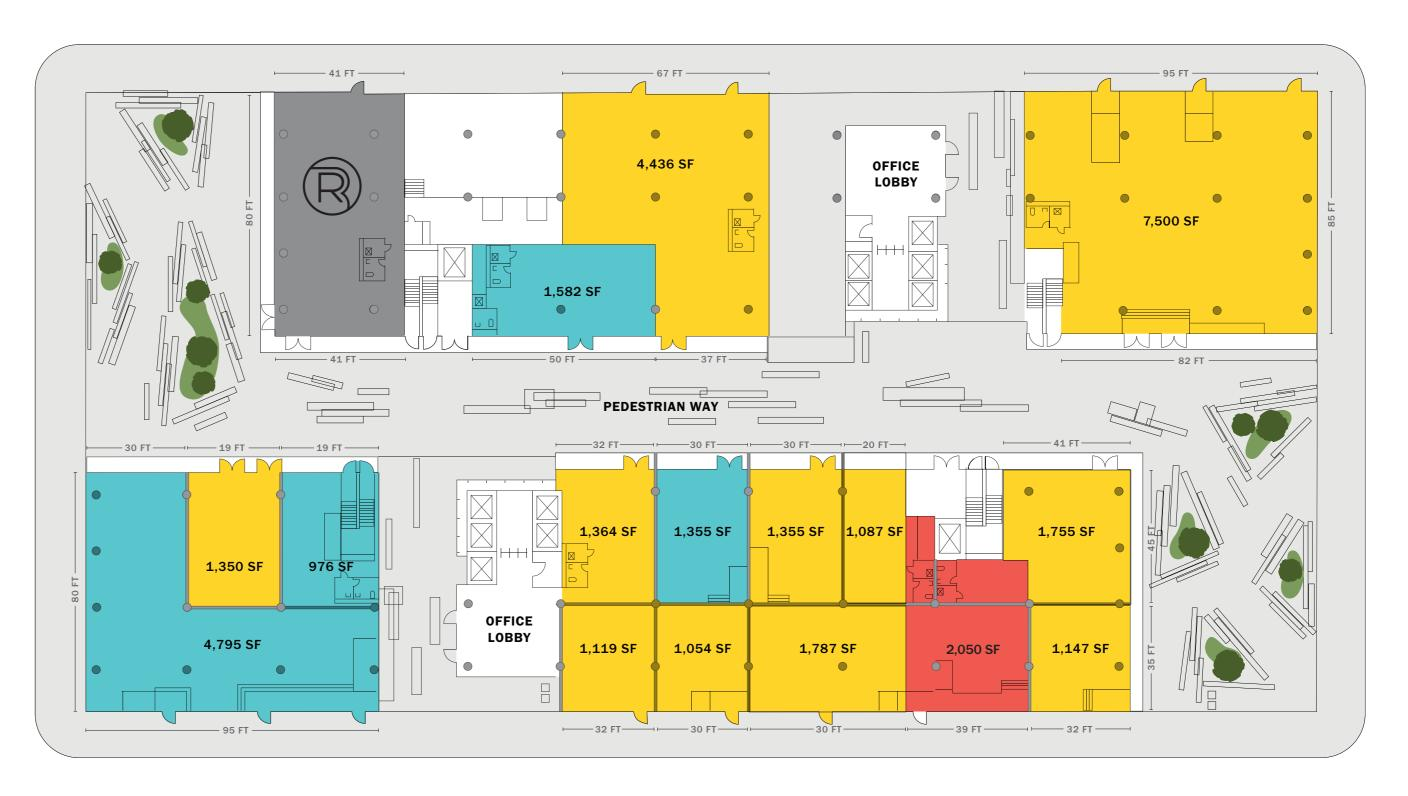
25 Kent is built for the way we live, work and now, shop in the modern world: Innovative workspaces, floor-to-ceiling windows, terraces on every level, a breathtaking rooftop terrace, retail shops, and delicious cafés – we've compiled everything you need (and everything you want) under one legendary roof.

GROUND FLOOR

+ Up to 37,500 SF | 22 FT Ceilings Heights

DRY USE FOOD USER ENTERTAINMENT FITNESS MAKERS SPACE LEASED

↑ NORTH NORTH 13TH STREET



KENT AVENUE ↓ WEST

NORTH 12TH STREET ↓ SOUTH

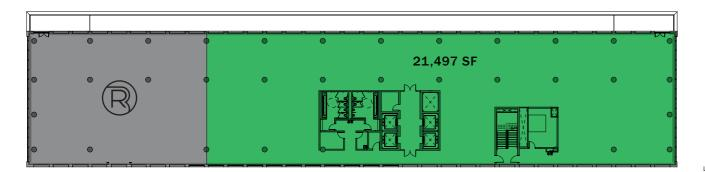
WYTHE AVENUE EAST↓

SECOND FLOOR

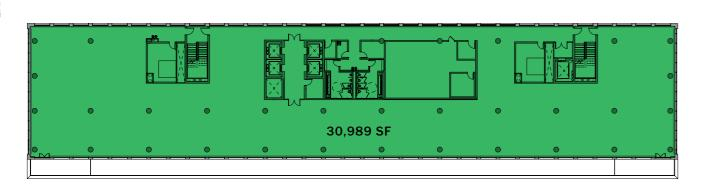
+ Up to 52,486 SF



↑ NORTH NORTH 13TH STREET



KENT AVENUE ↓ WEST



NORTH 12TH STREET ↓ SOUTH

+ Up to 16,350 SF





↑ NORTH NORTH 13TH STREET

NORTH 12TH STREET ↓ SOUTH



CALEB PETERSEN caleb.petersen@ngkf.com 212.351.9347

NEAL OHM neal.ohm回ngkf.com 212.309.2828

MICHAEL COHEN mcohen@ngkf.com 212.916.3374

ALEX HEDAYA alex.hedaya@ngkf.com 212.351.9343



NGKF.COM

© 2020 NEWMARK KNIGHT FRANK RETAIL The information contained herein has been obtained from sources deemed reliable but has not been verified and no guarantee, warranty or representation, either express or implied, is made with respect to such informatio Terms of sale or lease and availability are subject to change or withdrawal without notice.

■TWENTYFIVEKENT <u>INSTAGRAM/FACEBOOK/TWITTER</u> TWENTYFIVEKENT.COM