Tinton Falls, New Jersey



# Class A Warehouse with 36 foot clear ceilings Under Construction - 42,000 SF pre-leased

**EXCLUSIVE BROKER** 

Mark Fowler • 732.867.9569 • mhfowler@ngkf.com



Tinton Falls, New Jersey

# **Elevation Renderings**



RIGHT SIDE ELEVATION



FRONT ELEVATION
(SHAFTO RD.)



**REAR ELEVATION** 

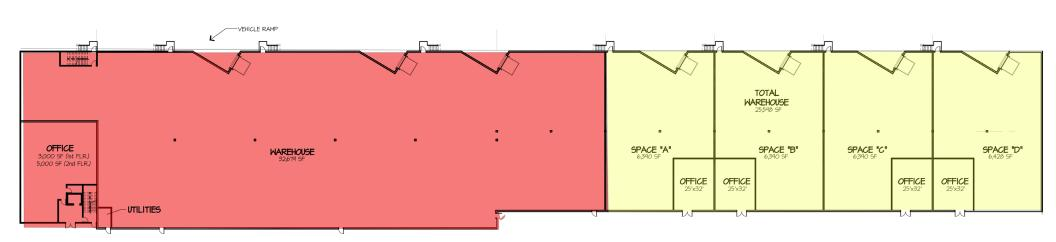


LEFT SIDE ELEVATION



Tinton Falls, New Jersey

#### **Floor Plan**

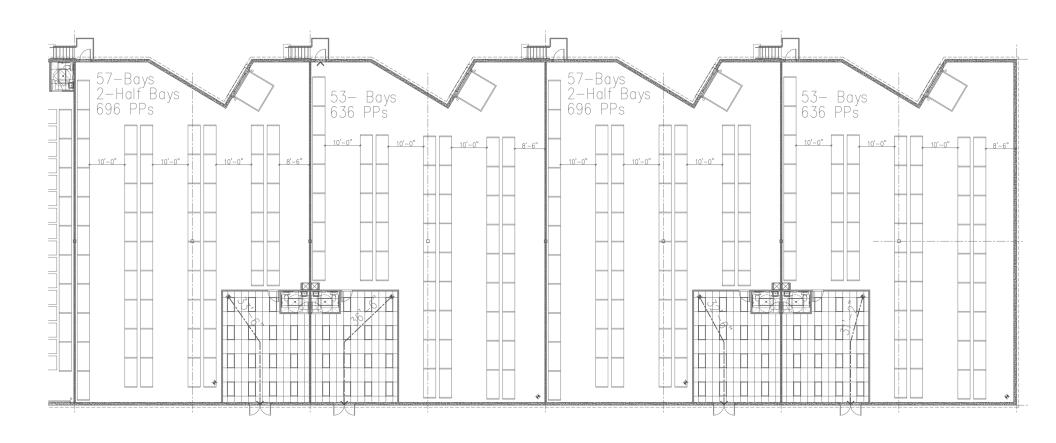






Tinton Falls, New Jersey

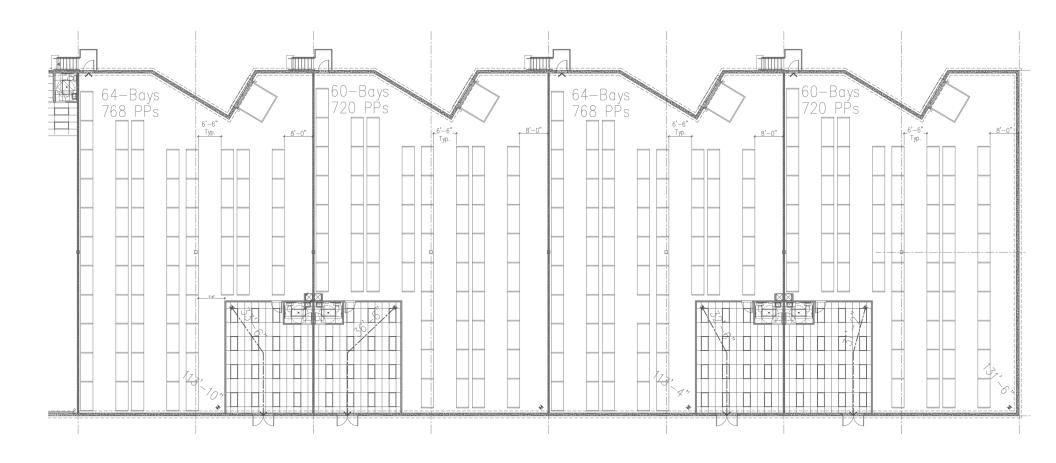
## Sample Racking Layouts: 636-696 Pallets per 6,390 SF Unit





Tinton Falls, New Jersey

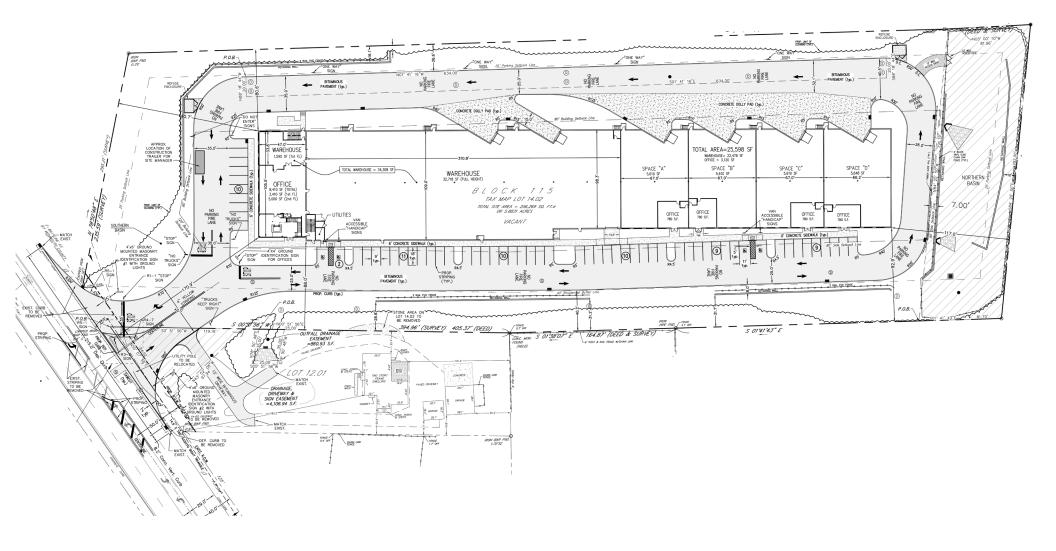
# Sample Racking Layouts: 720-768 Pallets per 6,390 SF Unit





Tinton Falls, New Jersey

#### **Site Plan**





Tinton Falls, New Jersey

#### **Building Specifications**

- Class A Warehouse
- 67,783 SF new construction
- 25,598 SF available, divisible to ± 6,390 SF
- 800 SF 3,200 SF office included
- 63 total parking spaces for entire building
- 36 foot clear ceilings
- 33 ft x 49 ft column spacing
- 4 tailboard loading doors
- ESFR sprinkler system
- Laser screed floor slab
- Zoned IOP (Industrial Office Park)
- Available May 2020
- Owner willing to negotiate inclusion of racking, etc.

#### Location

- 5030 Shafto Road is situated on the edge of Eatontown Industrial Park
- Located within minutes of Exit 105 of the Garden State Parkway
- Easy accessibility from Route 18 & 35



