

North Valleys Commerce Center

BUILDING H | 9555 NORTH VIRGINIA STREET, RENO, NV 89506









MIKE NEVIS, SIOR, CCIM 775.470.8855 mike.nevis@kidder.com

LIC N° S.0061759

J. MICHAEL HOECK, SIOR 775.470.8888 michael.hoeck@kidder.com

LIC N° S.0044236

STEVE KUCERA, SIOR, CCIM 775.470.8866 steve.kucera@kidder.com

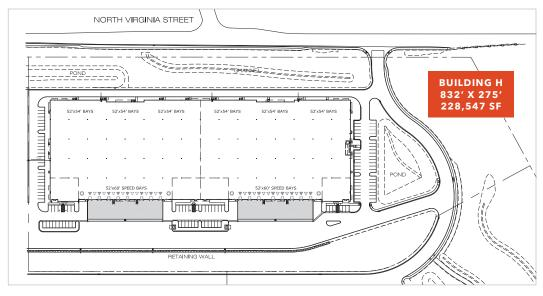
LIC N° S.0172550

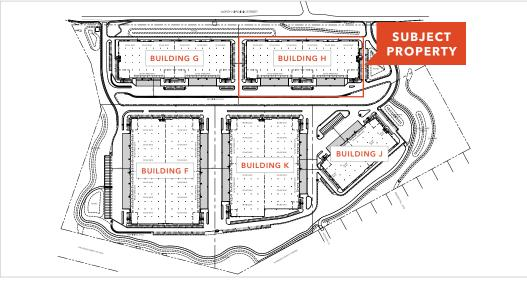




North Valleys Commerce Center

BUILDING H | 9555 NORTH VIRGINIA STREET, RENO, NV 89506







ist Price	Negotiable
Space	228,547 SF (divisible to 57,344 SF)
Office Size	Build-to-suit
Estimated OPEX	\$0.08/SF
Delivery Date	Q4 2020 (under construction)
Property Website	WWW.NVCCNEVADA.COM

This information supplied herein is from sources we deem reliable. It is provided without any representation, warranty, or guarantee, expressed or implied as to its accuracy. Prospective Buyer or Tenant should conduct an independent investigation and verification of all matters deemed to be material, including, but not limited to, statements of income and expenses. Consult your attorney, accountant, or other professional advisor.

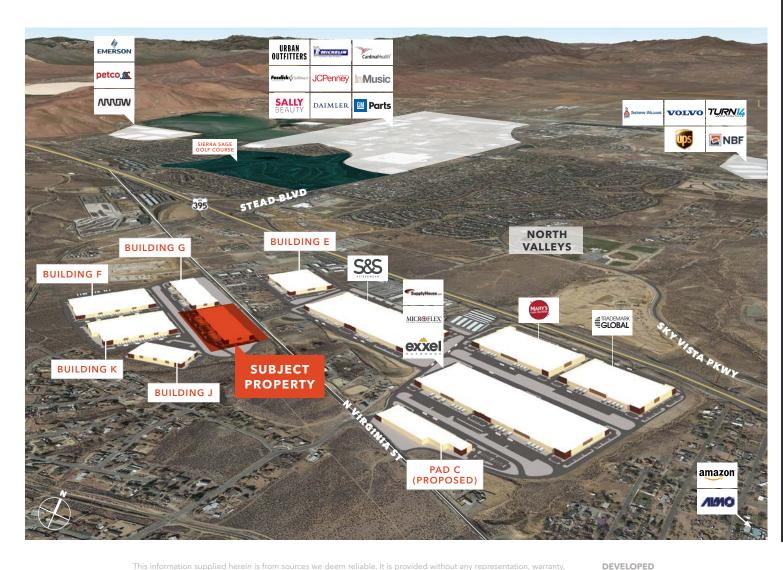




North Valleys Commerce Center

BUILDING H | 9555 NORTH VIRGINIA STREET, RENO, NV 89506

Tenant Aerial



BUILDING HIGHLIGHTS

- **16** dock high doors with mechanical pit type levelers
- **16** knock out panels for future dock doors
- 52' X 54' columns (typical)
- 4 drive in doors
- **2,000** amps, 277/480 volts, 3-phase power
- **ESFR** sprinkler system
- **32'** clear height at first column
- **FRONT** loaded, 60' speed bays
- **114** auto parking spaces
- **6.5**" slab

LED lighting (30 fc at 36" AFF unobstructed) with motion sensors and photocells for daylight harvesting

ROOF SYSTEM 60 mil single ply TPO roof membrane with R-19 rigid insulation above deck





North Valleys Commerce Center

BUILDING H | 9555 NORTH VIRGINIA STREET, RENO, NV 89506

TRANSPORTATION

Ground	Miles
Reno-Tahoe Int'l Airport	11.2
Reno-Stead FBO	3.9
UPS Regional	12.6
FedEx Express	12.0
FedEx Ground	13.7
FedEx LTL	11.0

DEMOGRAPHICS

2019	5 mi	10 mi	15 mi
Population	50,448	335,338	421,597
Households	16,837	128,577	163,232
Avg HH Income	\$87,048	\$83,955	\$90,898
Total Employees	8,716	119,692	162,349

NEVADA STATE INCENTIVES

No state, corporate or personal income tax		
No estate tax, no inventory tax, no unitary tax, no franchise tax		
Right-to-work state		
Moderate real estate costs		
Low workers' compensation rates		
State-qualified employee hiring incentive		

HELPFUL LINKS

Business Costs http://www.diversifynevada.com/selecting-nevada/nevada-advantage/cost-of-doing-business

Business Incentives http://edawn.org/why-nevada/business-advantage/

Cost of Living http://opportunitynevada.files.wordpress.com/2017/11/costofliving.pdf

Quality of Life http://edawn.org/live-play/



Source: https://www.nvenergy.com/about-nvenergy/economic-development/taxes-incentives Last updated: 01/2019

BUSINESS COST COMPARISONS

	NV	CA	AZ	UT	ID	OR	WA
TAX COMPARISONS							
State Corporate Income Tax	No	8.84%	4.9%	5%	7.4%	6.6%-7.6%	No
Personal Income Tax	No	1%-13.3%	2.59%-4.54%	5%	1.6%-7.4%	5%-9.9%	No
Payroll Tax	1.475%	0.711% (2018)	No	No	No	0.09%	No
Monthly Property Tax (based on \$25M market value)	\$22,969	\$20,833	\$68,096	\$29,687	\$34,792	\$36,778	\$21,122
Unemployment Tax	0.3%-5.4%	1.5%-6.2%	0.04%-10.59%	0.2%-7.2%	0.4%-5.4%	1.2%-5.4%	0.1%-5.7%
Capital Gains Tax	No	Up to 13.3%	Up to 4.54%	5%	Up to 7.4%	Up to 9.9%	No



