

PRIME RESEDA LOCATION AVAILABLE FOR LEASE

7151 LINDLEY AVENUE, RESEDA, CA 91335



www.cag-re.com License #01876070

destill

Alex Shabani Senior Managing Director Phone: 310.272.7397 Email: alex@cag-re.com Lic: 01352902









715

PRIME RESEDA LOCATION AVAILABLE FOR LEASE

7151 LINDLEY AVENUE, RESEDA, CA 91335

Highlights

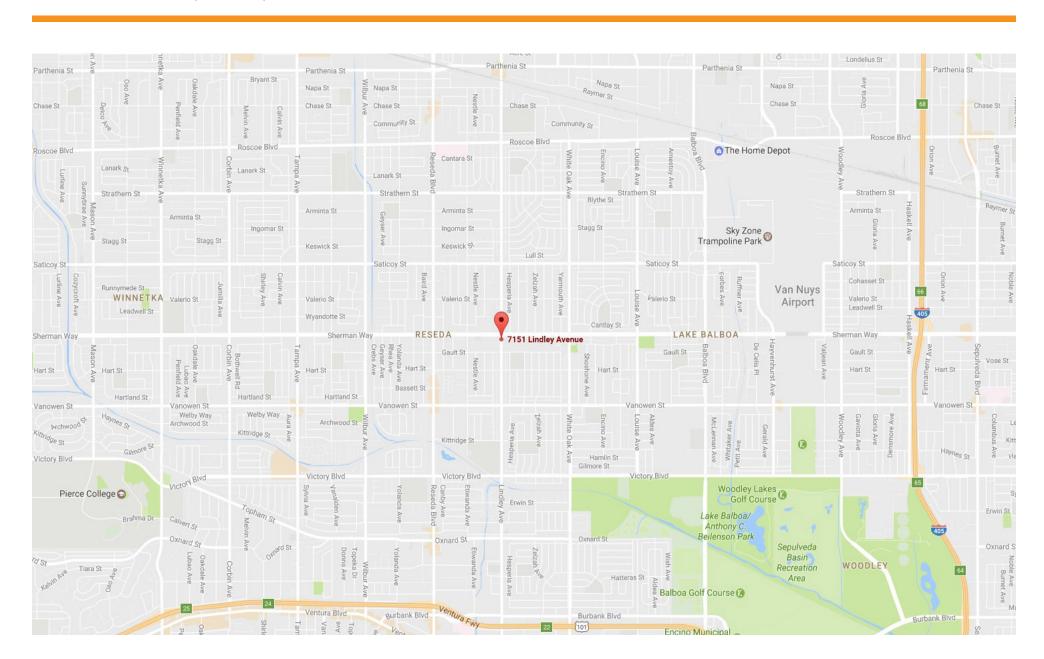
- ±2,491 Sq. Ft. Inline Reatil Space Available in a Busy Center
- First Class Retail Identity
- High Traffic Area
- National Tenants in and Around Center
- Signalized intersection
- Ideal for a Cell Phone, Cleaners, Coin Laundry, Martial Arts, Nail

- Signalized Intersection
- All Day Pedestrian Traffic
- 3-mile population: 239,000
- 1-mile HH income:: \$69,000
- Neighboring Retailers: 99Cent Only, Jone Market, B of A, 7-Eleven, CVS, GoodWill

These materials are based on information and content provided by others, which we believe are accurate. No guarantee, warranty or representation is made by Commercial Asset Group, Inc. or its personnel. All interested parties must independently verify accuracy and completeness. As well, any projections, assumptions, opinion, or estimates are used for example only and do not represent the current or future performance of the identified property. Your tax, financial, legal and toxic substance advisors should conduct a careful investigation of the property and its suitability for your needs, including land use limitations. The property is subject to prior lease, sale, change in price, or withdrawal from the market without notice.

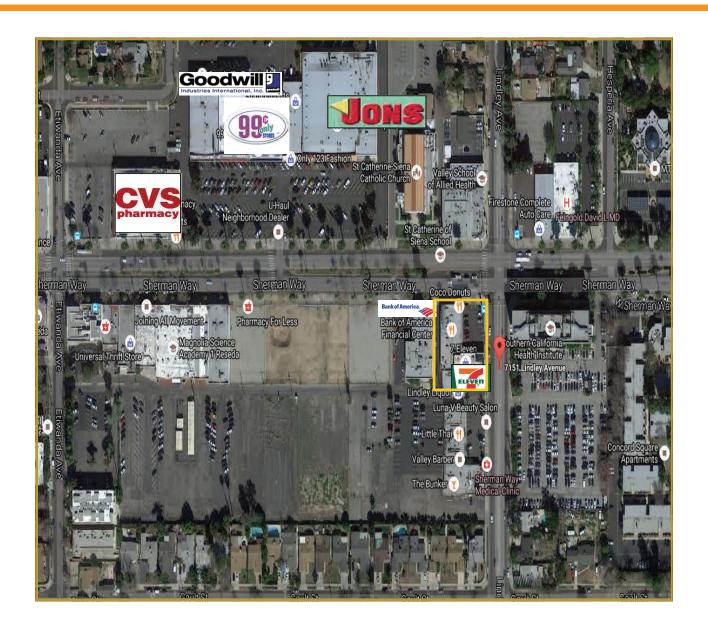


MAP





AERIAL



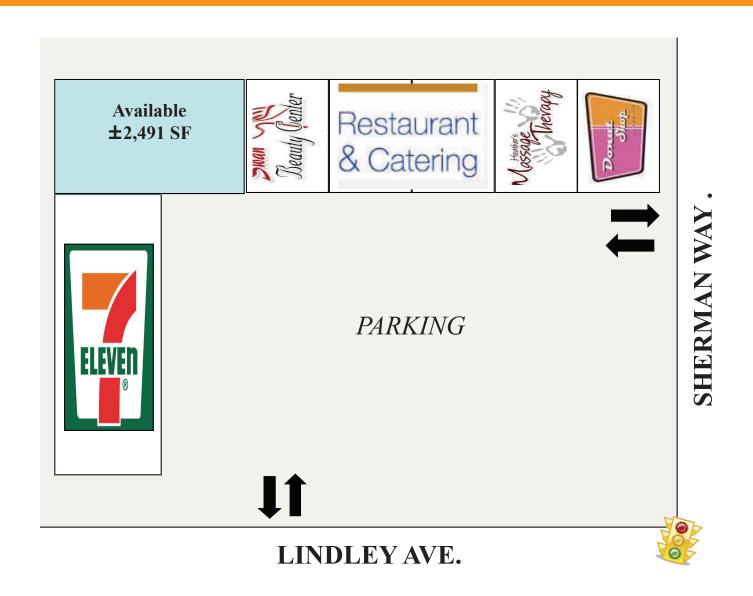


DEMOGRAPHICS

	1 mile(s)	3 mile(s)	5 mile(s)
Population: 2016A			
Total Population	35,366	239,287	633,033
Female Population	49.58%	50.72%	50.42%
Male Population	50.42%	49.28%	49.58%
Population Density	11,255	8,462	8,059
Population Median Age	35.7	37.4	35.8
Employed Civilian Population 16+	16,356	114,143	295,813
% White Collar	51.9%	60.6%	58.5%
% Blue Collar	48.1%	39.4%	41.5%
Total Employees	8,572	85,321	292,334
Total Establishments*	1,430	11,456	32,796
Population Growth 2000-2010	10.16%	5.68%	6.50%
Population Growth 2016A-2021	2.05%	1.71%	1.93%
Income: 2016A			
Average Household Income	\$68,966	\$80,053	\$84,000
Median Household Income	\$49,773	\$56,316	\$55,665
Per Capita Income	\$21,393	\$27,591	\$28,601
Avg Income Growth 2000-2010	39.60%	37.52%	34.47%
Avg Income Growth 2016A-2021	17.64%	17.64%	16.92%
Households: 2016A			
Households	10,926	82,023	214,241
Average Household Size	3.20	2.88	2.90
Hhld Growth 2000-2010	4.30%	0.76%	3.65%
Hhld Growth 2016A-2021	2.01%	1.83%	2.31%
Housing Units: 2016A			
Occupied Units	10,926	82,023	214,241
% Occupied Units	98.07%	97.61%	97.10%
% Vacant Housing Units	1.93%	2.39%	2.90%
Owner Occ Housing Growth 2000-2010	1.26%	1.57%	2.25%
Owner Occ Housing Growth 2000-2021	-0.13%	1.92%	3.81%
Owner Occ Housing Growth 2016A-2021	0.58%	0.90%	1.18%
Occ Housing Growth 2000-2010	4.30%	0.76%	3.65%
Occ Housing Growth 2010-2021	5.53%	6.42%	7.59%
Occ Housing Growth 2016A-2021	2.01%	1.83%	2.31%
Race and Ethnicity: 2016A			
% American Indian or Alaska Native Population	0.68%	0.58%	0.59%
% Asian Population	12.48%	12.32%	12.76%
% Black Population	3.66%	4.48%	4.69%
% Other Race Population	26.21%	19.59%	21.41%
% White Population	51.22%	56.96%	54.87%
% Hispanic Population % Non Hispanic Population	57.00% 43.00%	43.57% 56.43%	46.24% 53.76%



SITE PLAN





For more information, please call.



1801 Century Park East, Suite 1420 Los Angeles, California 90067 Phone 310.275.8222 Fax 310.275.8223 www.cag-re.com License #01876070

Alex Shabani Senior Managing Director Phone: 310.272.7397 Email: alex@cag-re.com

Lic: 01352902

These materials are based on information and content provided by others, which we believe are accurate. No guarantee, warranty or representation is made by Commercial Asset Group, Inc. or its personnel. All interested parties must independently verify accuracy and completeness. As well, any projections, assumptions, opinion, or estimates are used for example only and do not represent the current or future performance of the identified property. Your tax, financial, legal and toxic substance advisors should conduct a careful investigation of the property and its suitability for your needs, including land use limitations. The property is subject to prior lease, sale, change in price, or withdrawal from the market without notice.