## FOR SALE



Development Site 1171 Wesleyan Drive Macon, Bibb County, GA 31210

EBERHARDT & BARRY



- Located near the intersection of Wesleyan Drive & Northside Drive
- Two miles from Interstate 75
- 2± Acres
- 160'± frontage; 468'± depth
- Zoned Agricultural
- All public utilities available to site
- Property tax bill: \$1,002

### SALES PRICE: \$145,000

### FOR MORE DETAILS CONTACT:

ARTHUR P. BARRY III, SIOR - EXCLUSIVE AGENT abarry@cbcworldwide.com Coldwell Banker Commercial Eberhardt & Barry Inc.

 Main
 478-746-8171
 Toll Free
 800-926-0990

 Fax
 478-746-1362
 Cell
 478-731-8000

Revised 2/26/19 990 Riverside Drive

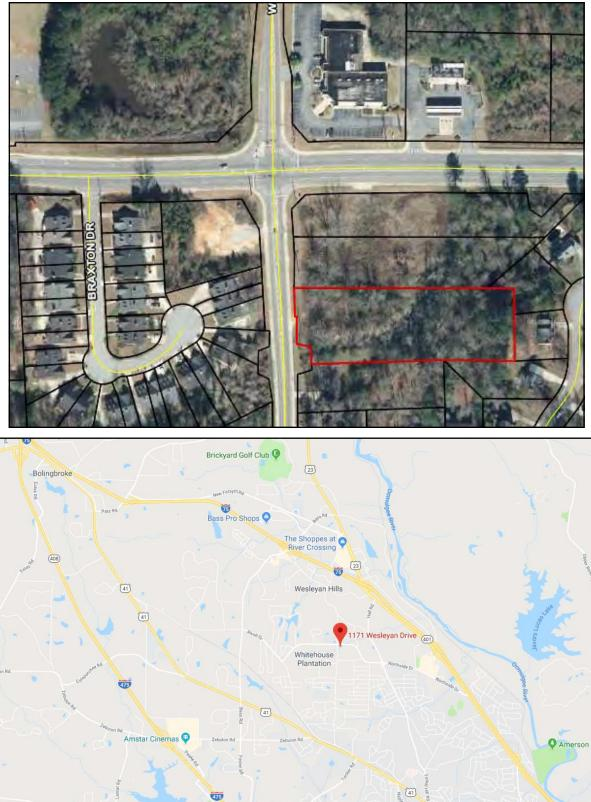
Macon, GA 31201

© 2019 Coldwell Banker Real Estate LLC, dba Coldwell Banker Commercial Affiliates. All Rights Reserved. Coldwell Banker Real Estate LLC, dba Coldwell Banker Commercial Affiliates fully supports the principles of the Equal Opportunity Act. Each Office is Independently Owned and Operated. Coldwell Banker Commercial and the Coldwell Banker Commercial Logo are registered service marks owned by Coldwell Banker Real Estate LLC, dba Coldwell Banker Commercial Affiliates. The information contained herein has been obtained from sources believed to be reliable; however, you are advised to verify this information through personal or professional inspections.



COLDWELL BANKER COMMERCIAL

EBERHARDT & BARRY



Wimbledon Woods

Mets Rd

MAPS

CBCWorldwide.com



# Demographic and Income Profile

Bibb County, GA Bibb County, GA (13021) Geography: County Prepared by Esri

Summary	Ce	nsus 2010		2018		202
Population		155,547		154,432		152,62
Households		60,295		59,664		58,87
Families		38,714		37,752		37,01
Average Household Size		2.48		2.49		2.4
Owner Occupied Housing Units		33,537		29,024		29,32
Renter Occupied Housing Units		26,758		30,640		29,54
Median Age		35.5		36.8		37.
Trends: 2018 - 2023 Annual Rate		Area		State		Nationa
Population		-0.24%		1.10%		0.839
Households		-0.27%		1.08%		0.799
Families		-0.39%		0.99%		0.719
Owner HHs		0.21%		1.52%		1.169
Median Household Income		1.62%		1.68%		2.50%
			2018		2023	
Households by Income			Number	Percent	Number	Percen
<\$15,000			11,211	18.8%	10,066	17.19
\$15,000 - \$24,999			7,796	13.1%	7,416	12.69
\$25,000 - \$34,999			6,351	10.6%	6,067	10.39
\$35,000 - \$49,999			7,582	12.7%	7,325	12.44
\$50,000 - \$74,999			10,233	17.2%	10,186	17.39
\$75,000 - \$99,999			6,171	10.3%	6,480	11.04
\$100,000 - \$149,999			6,143	10.3%	6,427	10.9
\$150,000 - \$199,999			1,897	3.2%	2,103	3.6
\$200,000+			2,280	3.8%	2,804	4.8
Median Household Income			\$42,730		\$46,303	
Average Household Income			\$63,193		\$70,549	
Per Capita Income			\$25,339		\$28,151	
	Census 20	010	2018		2023	
Population by Age	Number	Percent	Number	Percent	Number	Percer
0 - 4	11,465	7.4%	10,368	6.7%	10,209	6.79
5 - 9	10,931	7.0%	10,327	6.7%	9,813	6.49
10 - 14	10,833	7.0%	10,386	6.7%	10,054	6.6
15 - 19	11,777	7.6%	10,715	6.9%	10,525	6.99
20 - 24	11,537	7.4%	11,155	7.2%	10,433	6.89
25 - 34	20,188	13.0%	20,686	13.4%	19,945	13.19
35 - 44	19,047	12.2%	18,519	12.0%	19,139	12.5
45 - 54	21,631	13.9%	18,586	12.0%	17,620	11.50
55 - 64	18,449	11.9%	19,406	12.6%	17,887	11.79
65 - 74	10,462	6.7%	14,297	9.3%	15,665	10.39
75 - 84	6,602	4.2%	6,937	4.5%	8,299	5.40
85+	2,625	1.7%	3,050	2.0%	3,031	2.09
	Census 2010		2018		2023	
Race and Ethnicity	Number	Percent	Number	Percent	Number	Percer
White Alone	67,199	43.2%	59,705	38.7%	54,349	35.69
Black Alone	81,116	52.1%	85,870	55.6%	88,021	57.79
American Indian Alone	332	0.2%	367	0.2%	395	0.3
Asian Alone	2,531	1.6%	3,323	2.2%	3,959	2.6
Pacific Islander Alone	120	0.1%	129	0.1%	139	0.1
Some Other Race Alone	2,014	1.3%	2,213	1.4%	2,415	1.6
Two or More Races	2,235	1.4%	2,825	1.8%	3,342	2.2
Hispanic Origin (Any Race)	4,389	2.8%	5,046	3.3%	5,649	3.7
inspanic origin (Any Race)	4,509	2.070	5,040	3.570	5,049	5.7

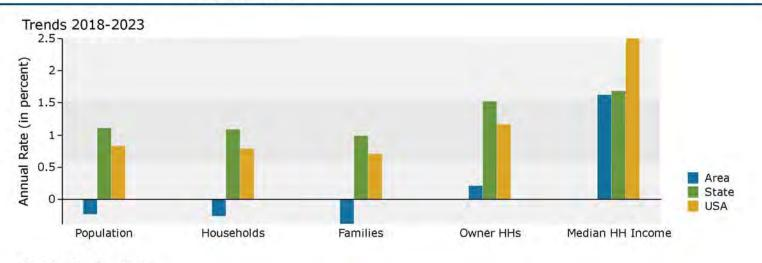
Source: U.S. Census Bureau, Census 2010 Summary File 1. Esri forecasts for 2018 and 2023.

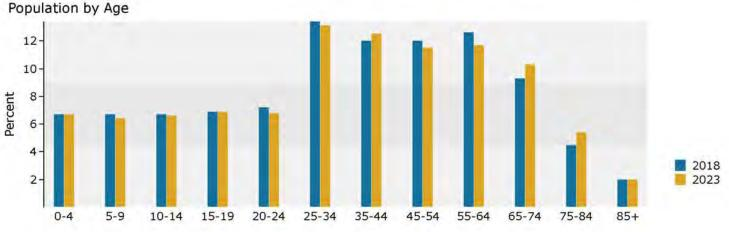


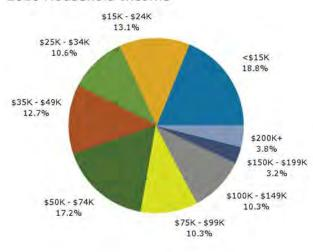
## Demographic and Income Profile

Bibb County, GA Bibb County, GA (13021) Geography: County

Prepared by Esri

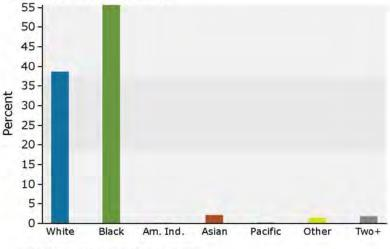






#### 2018 Household Income

2018 Population by Race



2018 Percent Hispanic Origin: 3.3%